

Dashboard de Vendas

Ano

- 2019
- 2020
- 2021

Mês

- Jan
- Fev
- Mar
- Abr
- Mai
- Jun
- Jul
- Ago
- Set
- Out
- Nov
- Dez

Cidade

Todos

Sub Categoria

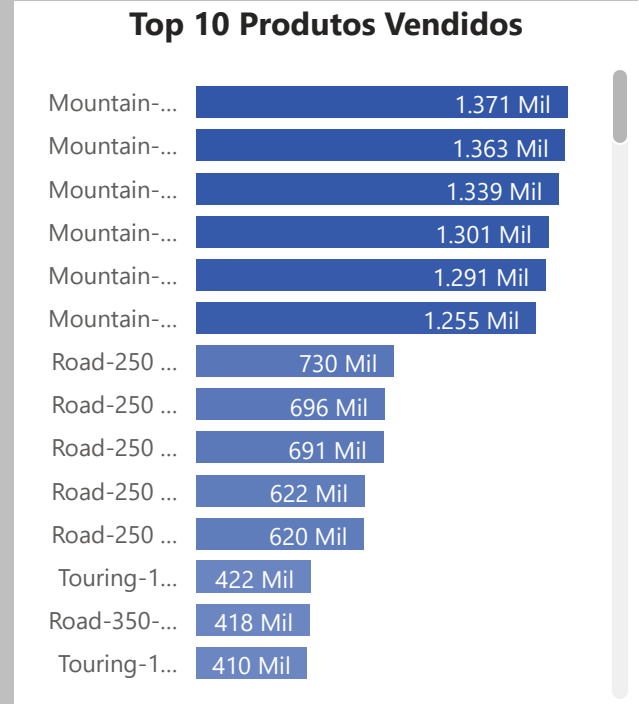
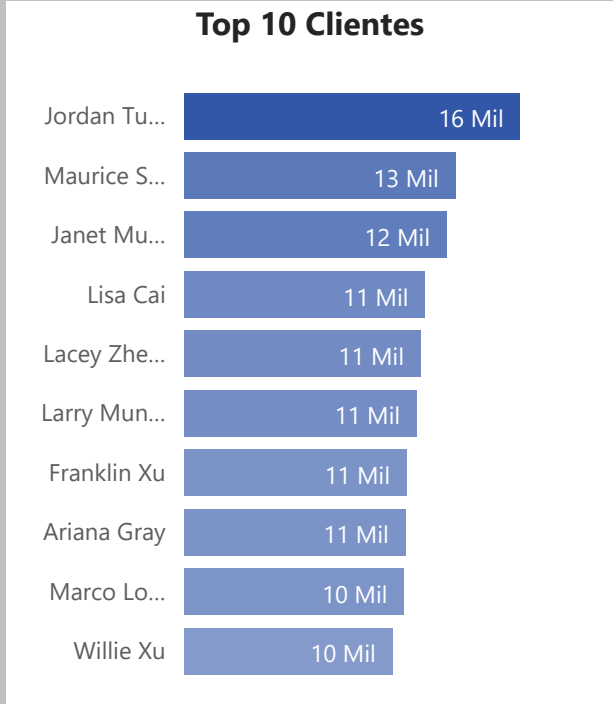
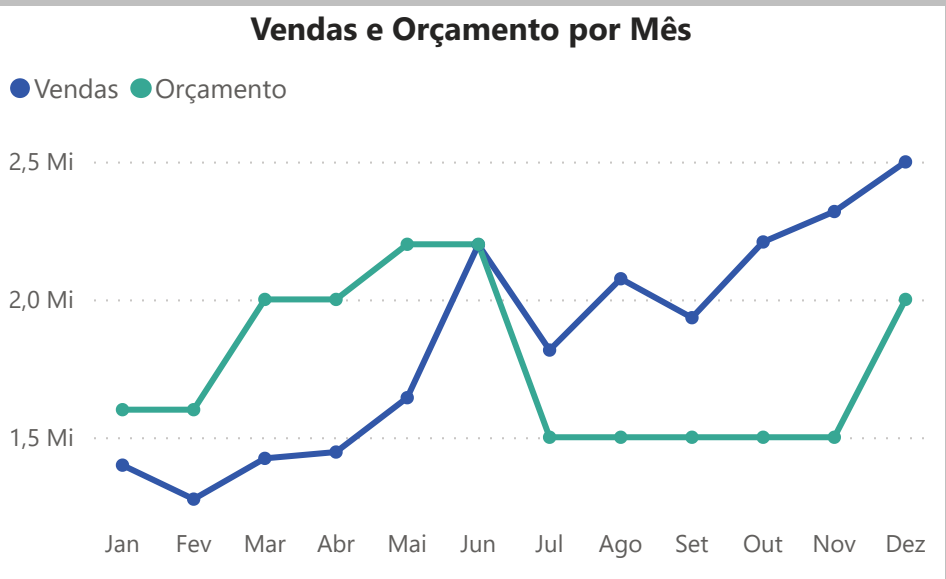
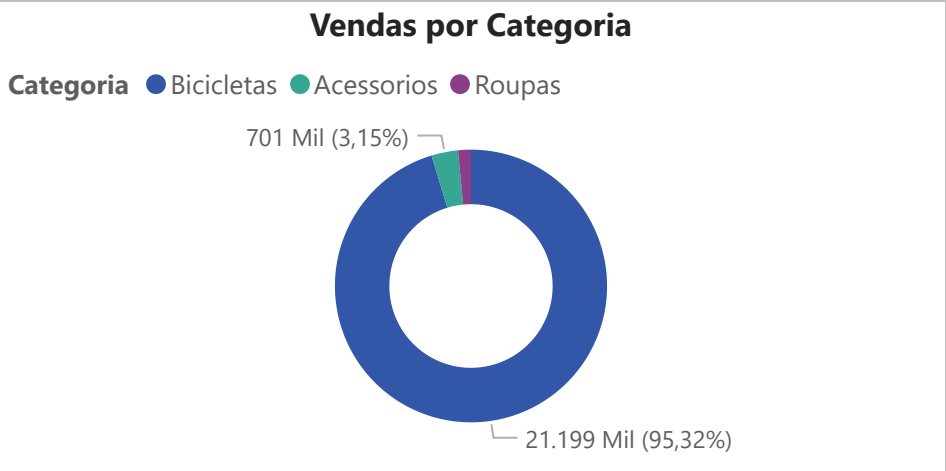
Todos

Categoria

Todos

Produto

Todos



Detalhes dos Clientes

Ano

2019

2020

2021

Mês

Jan

Fev

Mar

Abr

Mai

Jun

Jul

Ago

Set

Out

Nov

Dez

Cidade

Todos

Sub Categoria

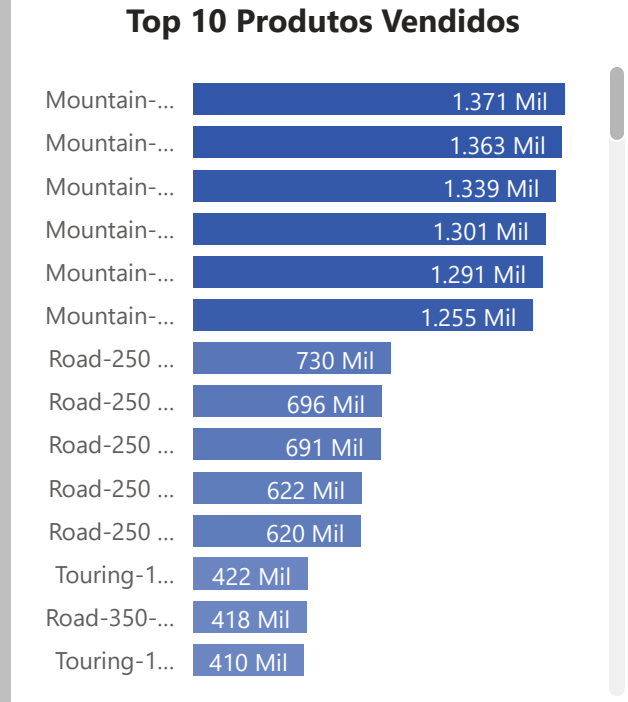
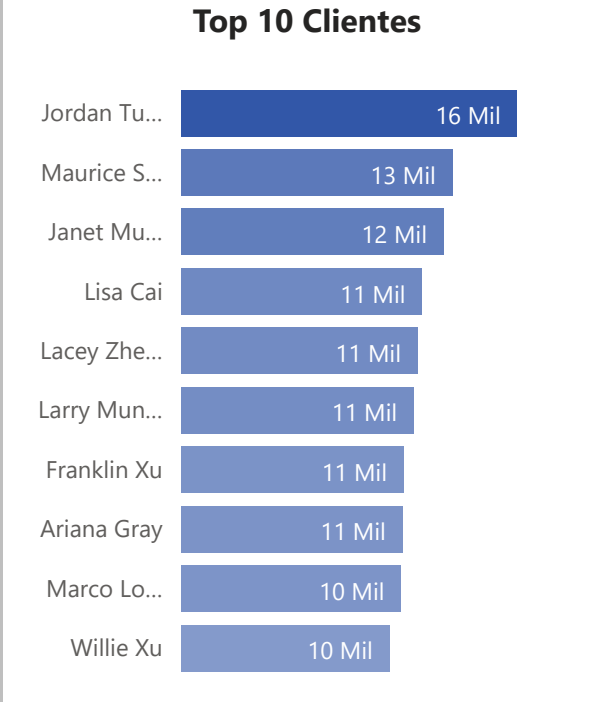
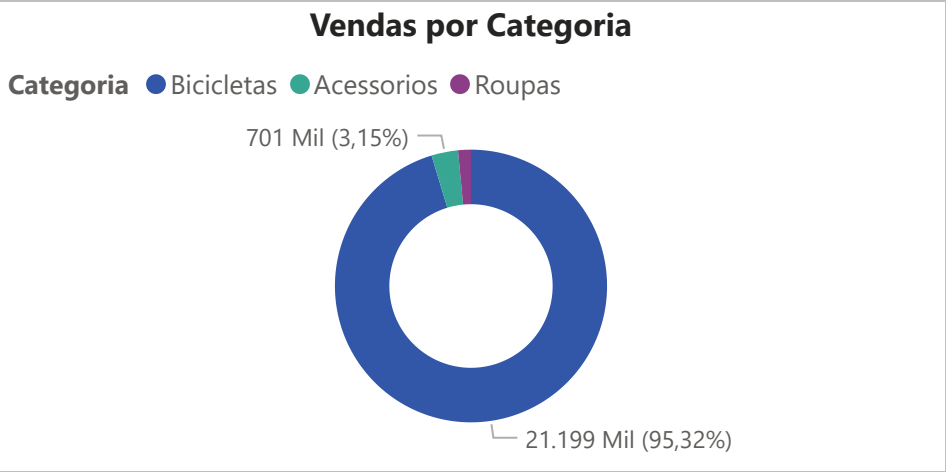
Todos

Categoria

Todos

Produto

Todos



Cliente	Jan	Fev	Mar	Abr	Mai	Jun	Jul	Ago	Set	Out	Nov	Dez	Total
Jordan Turner	2.377	2.443			2.355		540	2.433	540		5.311		15.999
Maurice Shan	4.885		2.322				1.269		2.384			2.049	12.910
Janet Munoz	4.876		3.122							2.419	2.071		12.489
Lisa Cai				708	811	554		2.588	2.049	2.428		2.330	11.469
Lacey Zheng	2.462					594	549	2.419			2.805	2.419	11.248
Larry Munoz	2.320				575	540		2.384	2.049		781	2.419	11.068
Franklin Xu								2.182	2.334	1.274	2.419	2.377	10.586
Ariana Gray		2.502					575		2.413		2.620	2.419	10.529
Marco Lopez		2.330							2.433			5.705	10.468
Total	1.398.749	1.275.489	1.423.390	1.446.358	1.643.471	2.198.338	1.816.234	2.074.983	1.933.673	2.208.453	2.318.876	2.498.862	22.236.876