

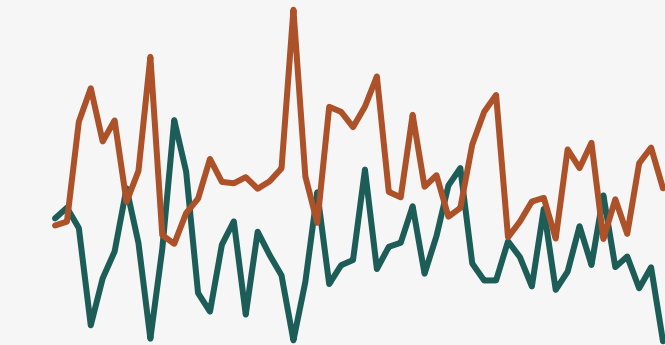
# Customer Credit Card Report

All



Weekly Revenue graph

F M



Jan 2023 Apr 2023 Jul 2023 Oct 2023

Total Interest earned

8M

Total Revenue

55M

Total Income

576M

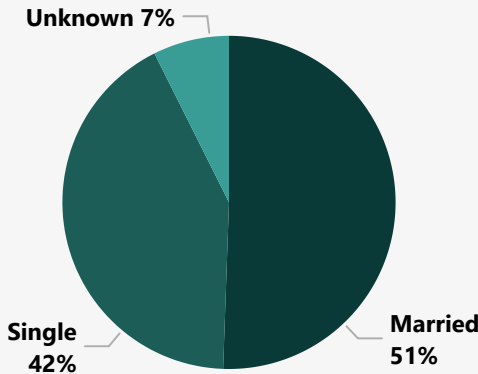
CSS

32K

M

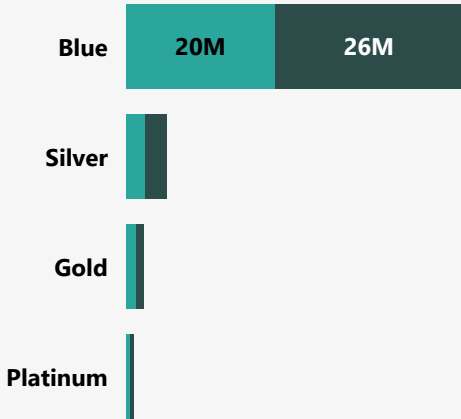
F

Revenue by marital status



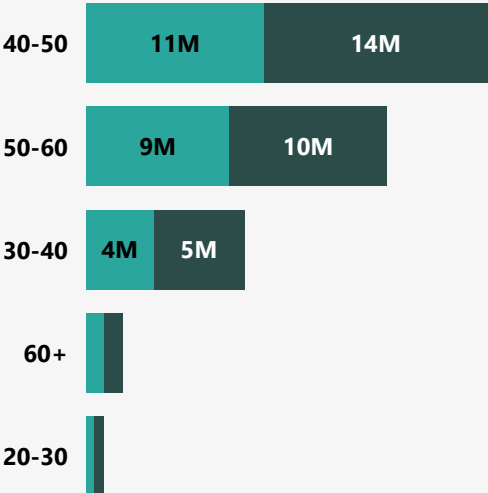
Revenue by Card Type

F M



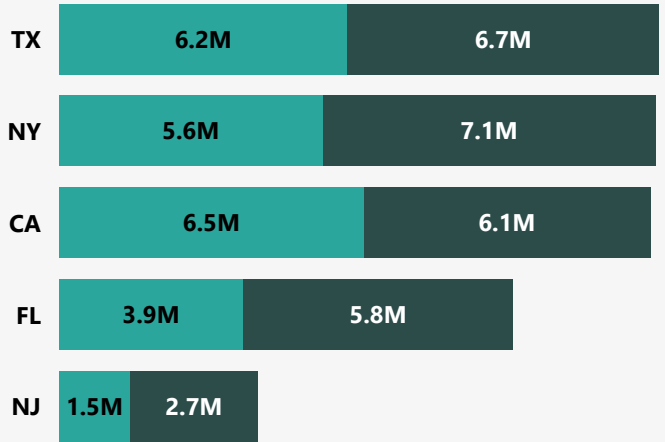
Revenue by Age Group

F M




Revenue by State

F M



Revenue based on income group

F M



customer_job	Sum of income	Sum of interest_earned	Sum of Revenue
Blue-collar	72262158	952,808.00	6,904,286.00
Businessman	186959919	2,539,390.00	17,387,832.00
Govt	88773989	1,160,028.00	8,111,713.00
Retirees	48675030	630,360.00	4,535,185.00
Selfemployeed	75313288	1,119,731.00	8,261,747.00
White-collar	103930055	1,441,088.00	10,114,670.00
Total	575914439	7,843,405.00	55,315,433.00