

Credit Card Transaction Report

Income Gr...

☐ High☐ Low☐ Med

Card_Cate...

☐ Blue☐ Gold☐ Platinum☐ Silver

Gender

☐ F☐ M

Qtr

☐ Q1☐ Q2☐ Q3☐ Q4

Week_Sta...

All

Revenue

Interest Earned

Transaction Amount

Transaction Count

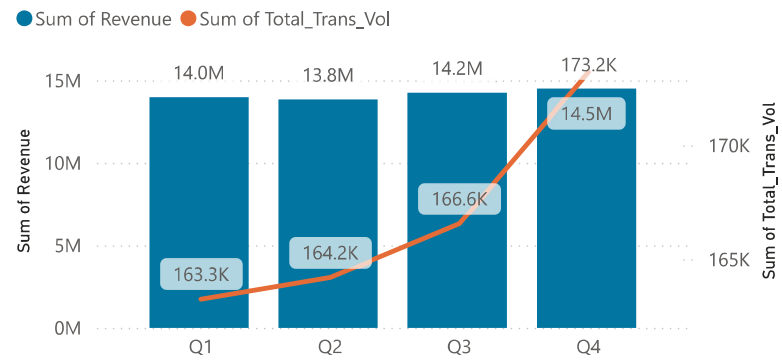
57M

8M

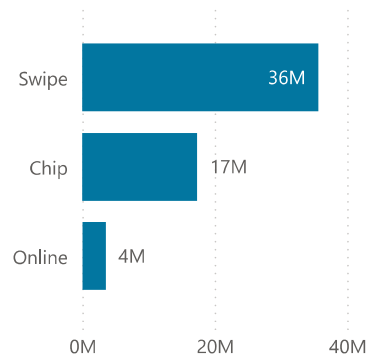
46M

667K

QTR Revenue and Total Transaction Count

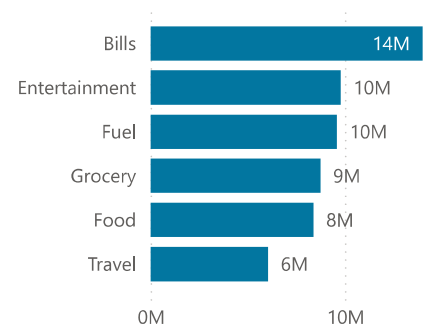


Revenue by Exp Type

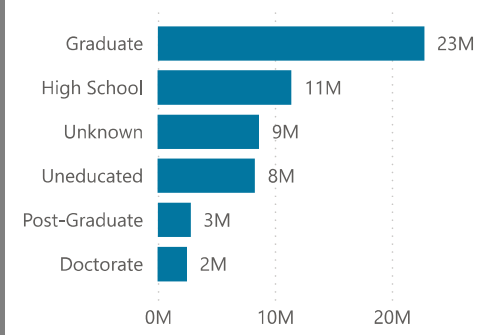


Card_Category	Sum of Revenue	Sum of Total_Trans_Amt	Sum of Interest_Earned
Blue	47188612	37840749	6614173
Gold	2533682	2091362	384755
Platinum	1135608	953314	161629
Silver	5659109	4647596	821923
Total	56517011	45533021	7982480

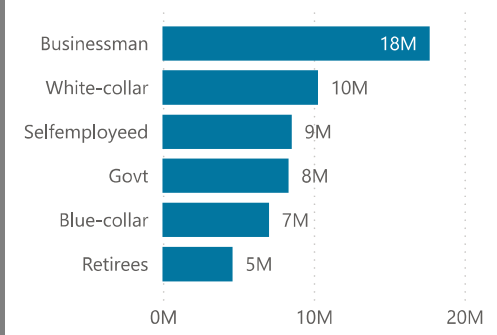
Revenue by Exp Type



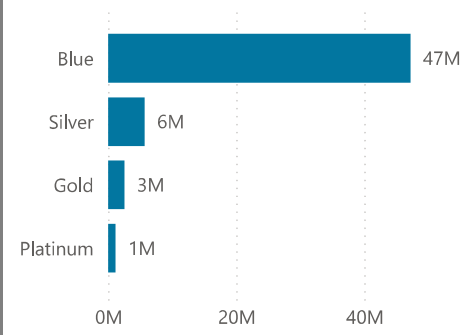
Revenue by Education



Revenue by Job Title



Revenue by Exp Type



Credit Card Customer Report

Revenue

57M

Total States

28

Income

588M

Customer Satisfaction

3.19

Card_Cate...

☐ Blue

☐ Gold

☐ Platinum

☐ Silver

Week_Star...

All

Income Gr...

☐ High

☐ Low

☐ Med

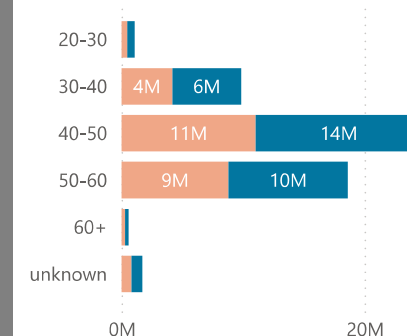
Gender

☐ F


☐ M

Revenue by Age Group

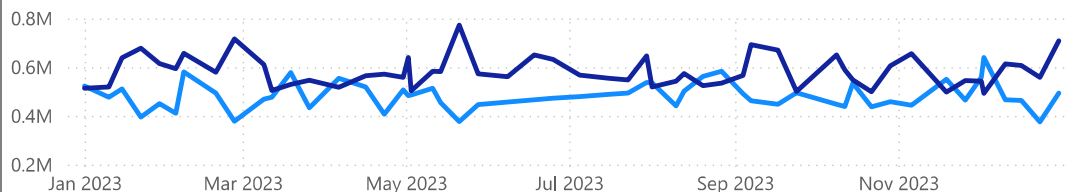
Gender ● F ● M



Revenue by Gender



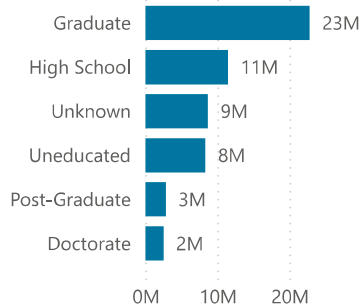
Revenue by Week



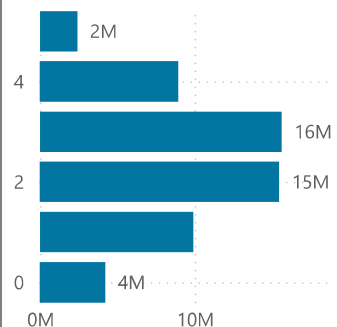
Customer_Job	Sum of Revenue	Sum of Income	Sum of Interest_Earned
Blue-collar	7040606	73516911	967751
Businessman	17697472	190350431	2584604
Govt	8335534	90834727	1182231
Retirees	4617448	49619308	641692
Selfemployed	8542826	77659931	1141510

Total **56517011** **587599783** **7982480**

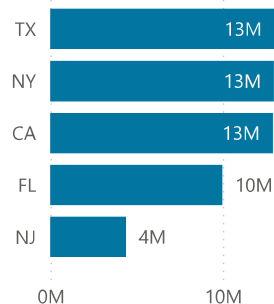
Education Level



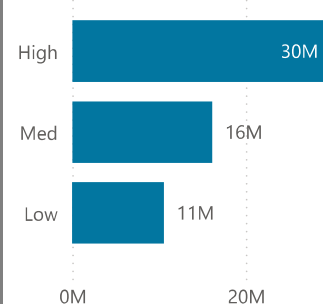
Dependent_Count



States



Income Group



Marital_Status

