

Microsoft PowerBI

Dashboard by Kamalesh

Home

Revenue

Ranking

SUMMARY

REVENUE

\$84,81,619

ORDERS

22,465

ATP

\$377.55

Date

01-01-2019

27-03-2020

Analyze Report

SALES DASHBOARD



REVENUE

\$1,79,09,232



ORDERS

52,560

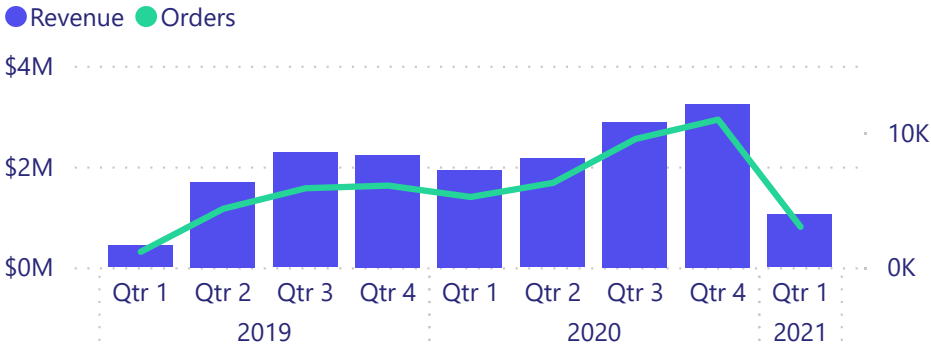


ATP

\$340.74

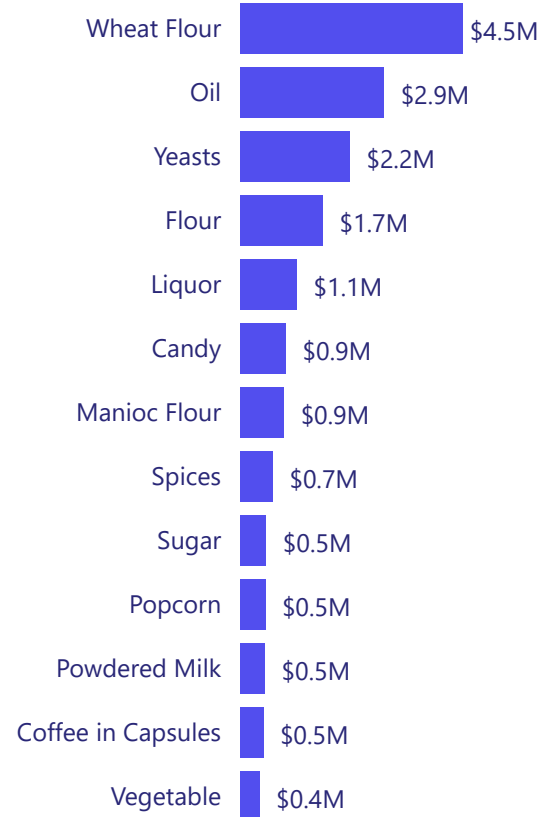


Revenue and Orders by Year and Quarter

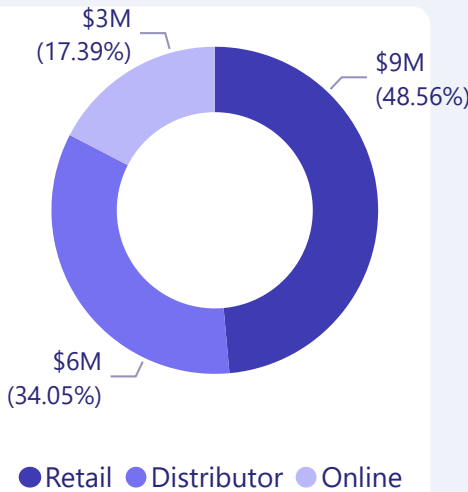


Supervisor	Revenue	Orders	ATP
Diego Araujo	\$63,15,114	15,471	\$408.19
Diogo Carvalho	\$60,98,516	18,267	\$333.85
Emily Rocha	\$15,60,528	4,368	\$357.26
Fernando Silva	\$8,21,425	2,429	\$338.17
Sofia Ribeiro	\$31,13,650	12,025	\$258.93
Total	\$1,79,09,232	52,560	\$340.74

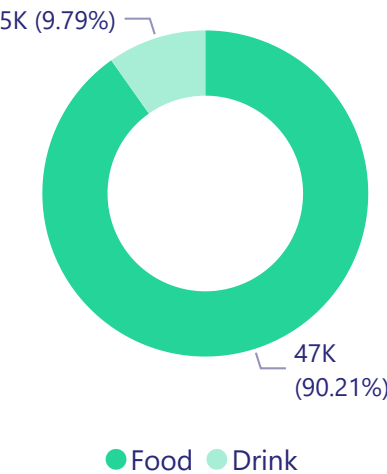
Revenue by ProductGroup



Revenue by Channel



Orders by ProductCategory



SALES DASHBOARD

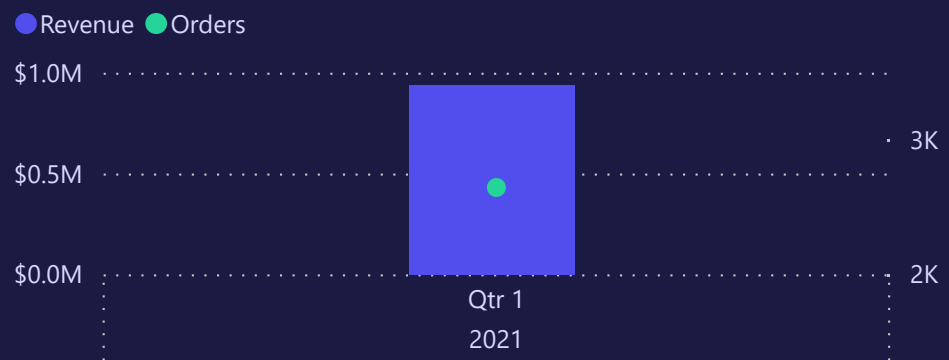
REVENUE
\$9,39,014

ORDERS
2,646

ATP
\$354.88



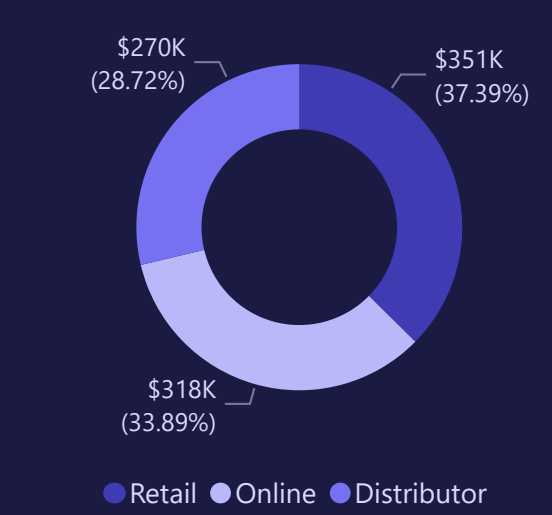
Revenue and Orders by Year and Quarter



Revenue by ProductGroup



Revenue by Channel



Orders by ProductCategory



Supervisor	Revenue	Orders	ATP
Diego Araujo	\$2,33,454	502	\$465.05
Carla Ferreira	\$1,87,432	326	\$574.95
Leonardo Cardoso	\$46,022	176	\$261.49
Sofia Ribeiro	\$3,18,212	909	\$350.07
Mateus Costa	\$1,45,599	301	\$483.72
Felipe Goncalves	\$79,067	261	\$302.94
Julia Silva	\$93,546	347	\$269.59
Total	\$9,39,014	2,646	\$354.88

Ask a question about your data



RANKING



REVENUE TOP 3

\$1,04,56,021



ORDERS TOP 3

26,382



ATP TOP 3

\$396.33



The best Salesperson in this period is **Carla Ferreira**, with **9,570** orders and **\$47,07,403** in Revenue.



2nd

Julio Lima
\$33,01,482
18.4%



1st

Carla Ferreira
\$47,07,403
26.3%



3rd

Gustavo Gomes
\$24,47,136
13.7%



#	URL	Salesperson	Revenue	%
4		Felipe Goncalves	\$16,76,337	9.4%
5		Leonardo Cardoso	\$16,07,712	9.0%
6		Isabella Sousa	\$8,70,302	4.9%
7		Kaua Araujo	\$8,21,425	4.6%
8		Mateus Costa	\$7,85,241	4.4%
9		Gustavo Barros	\$6,64,172	3.7%
10		Julia Silva	\$6,52,073	3.6%
11		Estevan Souza	\$3,49,897	2.0%
12		Julieta Gomes	\$26,054	0.1%



SALES DASHBOARD

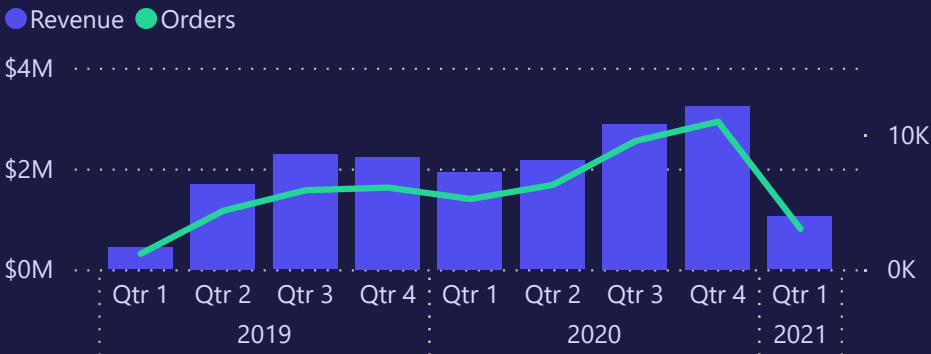
REVENUE
\$1,79,09,232

ORDERS
52,560

ATP
\$340.74



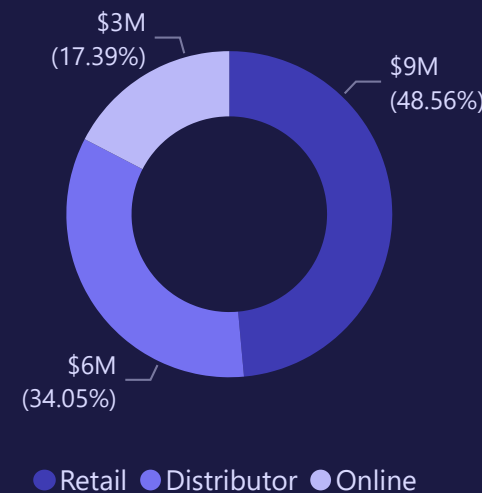
Revenue and Orders by Year and Quarter



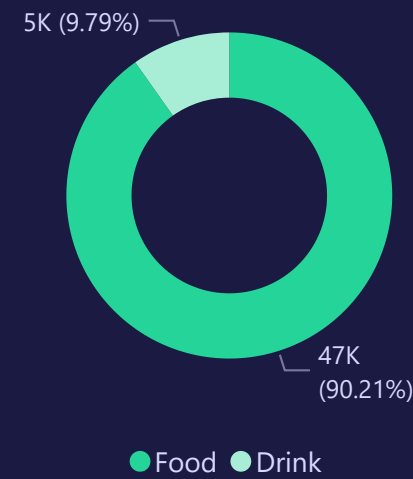
Revenue by ProductGroup



Revenue by Channel



Orders by ProductCategory



Supervisor	Revenue	Orders	ATP
Diego Araujo	\$63,15,114	15,471	\$408.19
Carla Ferreira	\$47,07,403	9,570	\$491.89
Leonardo Cardoso	\$16,07,712	5,901	\$272.45
Diogo Carvalho	\$60,98,516	18,267	\$333.85
Estevan Souza	\$3,49,897	1,455	\$240.48
Gustavo Gomes	\$24,47,136	6,790	\$360.40
Julio Lima	\$33,01,482	10,022	\$329.42
Total	\$1,79,09,232	52,560	\$340.74



SALES DASHBOARD



REVENUE

\$1,79,09,232



ORDERS

52,560

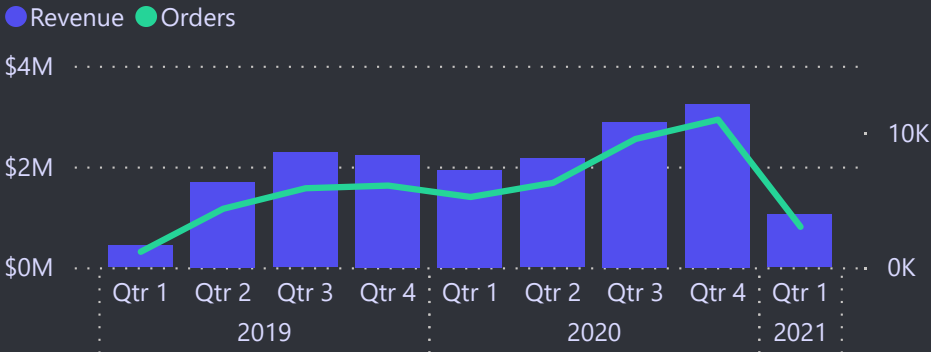


ATP

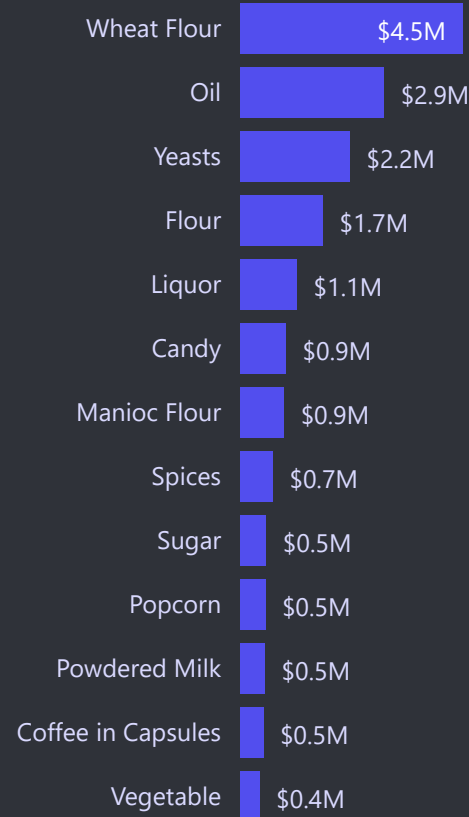
\$340.74



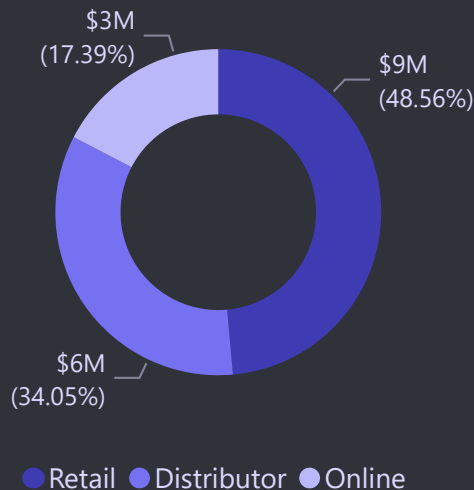
Revenue and Orders by Year and Quarter



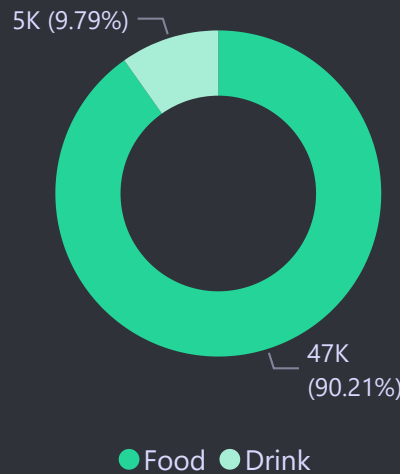
Revenue by ProductGroup



Revenue by Channel



Orders by ProductCategory



Supervisor	Revenue	Orders	ATP
☐ Diego Araujo	\$63,15,114	15,471	\$408.19
Carla Ferreira	\$47,07,403	9,570	\$491.89
Leonardo Cardoso	\$16,07,712	5,901	\$272.45
☐ Diogo Carvalho	\$60,98,516	18,267	\$333.85
Estevan Souza	\$3,49,897	1,455	\$240.48
Gustavo Gomes	\$24,47,136	6,790	\$360.40
Julio Lima	\$33,01,482	10,022	\$329.42
Total	\$1,79,09,232	52,560	\$340.74



SALES DASHBOARD



REVENUE

\$1,79,09,232



ORDERS

52,560

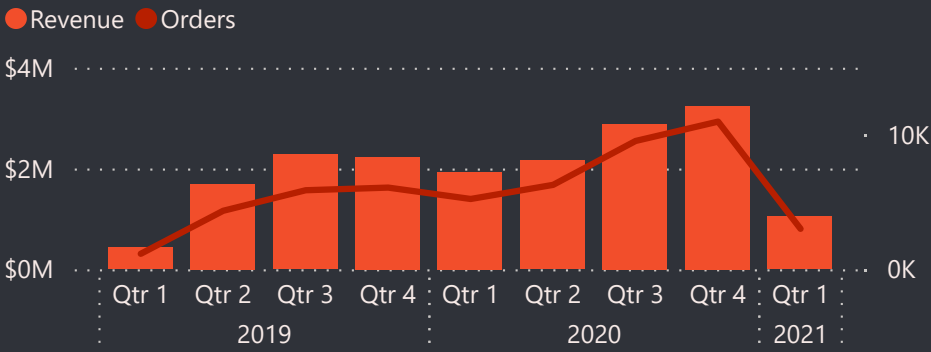


ATP

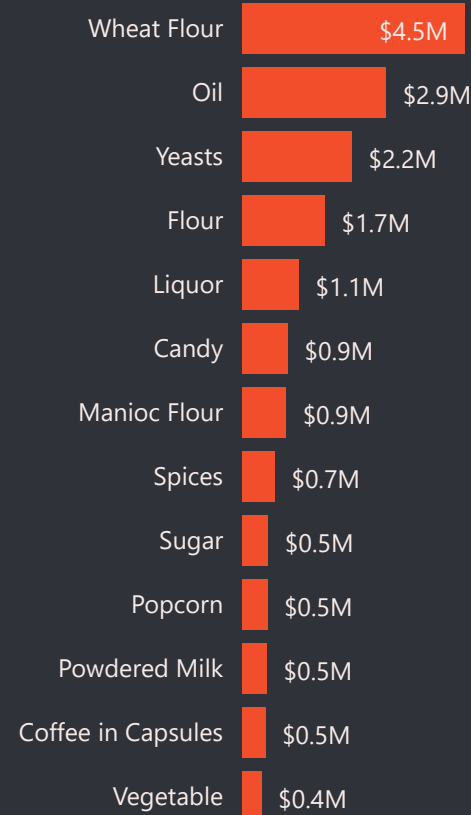
\$340.74



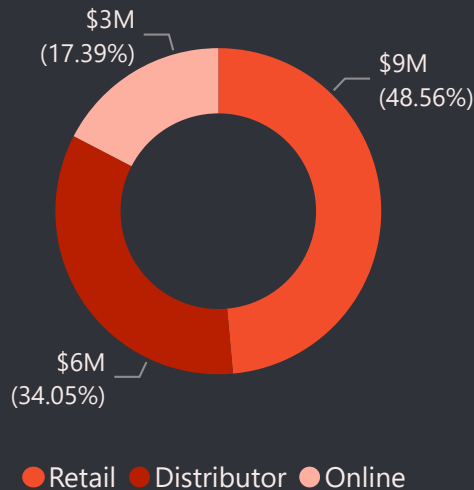
Revenue and Orders by Year and Quarter



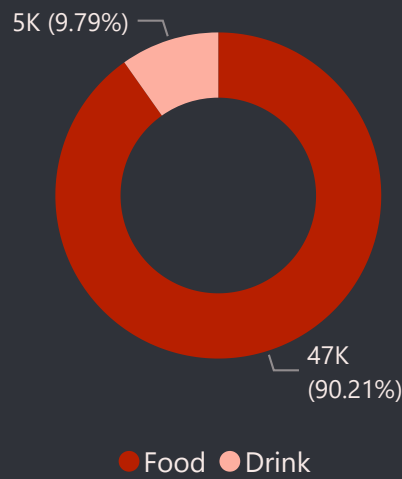
Revenue by ProductGroup



Revenue by Channel



Orders by ProductCategory



Supervisor	Revenue	Orders	ATP
Diego Araujo	\$63,15,114	15,471	\$408.19
Carla Ferreira	\$47,07,403	9,570	\$491.89
Leonardo Cardoso	\$16,07,712	5,901	\$272.45
Diogo Carvalho	\$60,98,516	18,267	\$333.85
Julio Lima	\$33,01,482	10,022	\$329.42
Gustavo Gomes	\$24,47,136	6,790	\$360.40
Festevan Souza	\$3,49,897	1,455	\$240.48
Total	\$1,79,09,232	52,560	\$340.74

SALES DASHBOARD



REVENUE

\$1,79,09,232



ORDERS

52,560

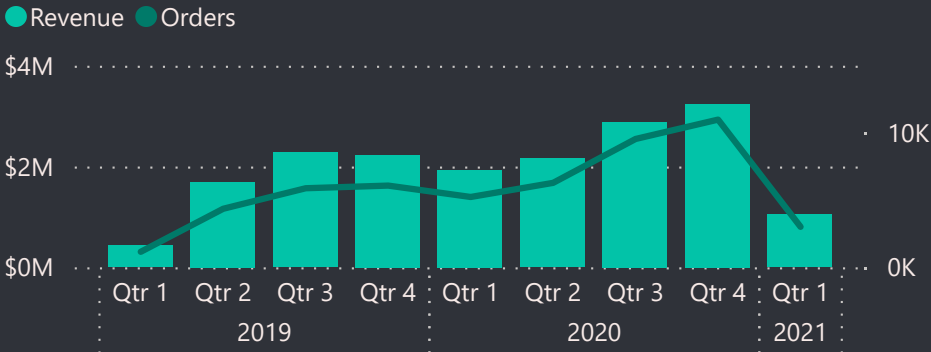


ATP

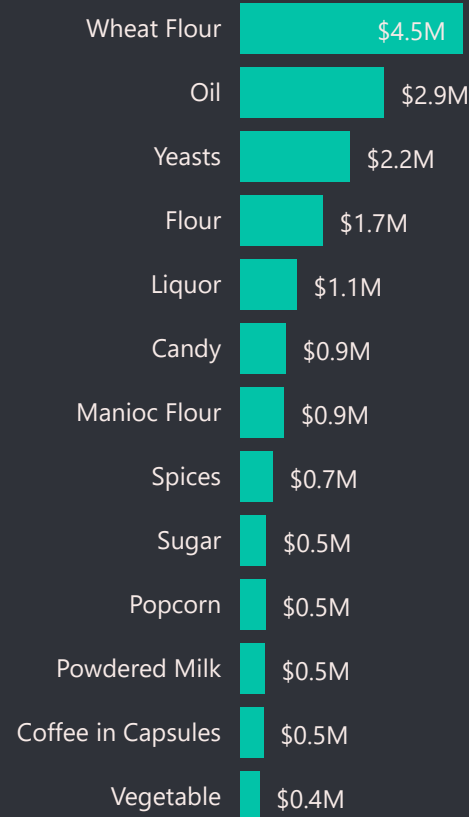
\$340.74



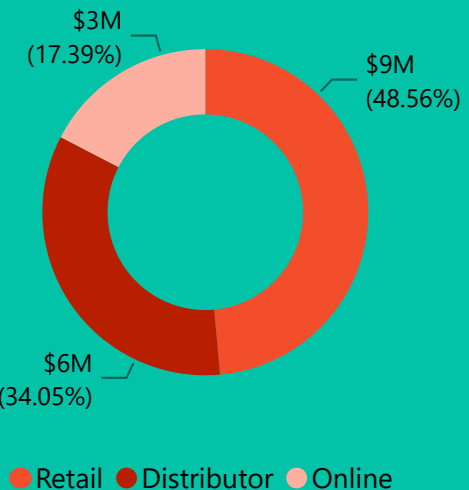
Revenue and Orders by Year and Quarter



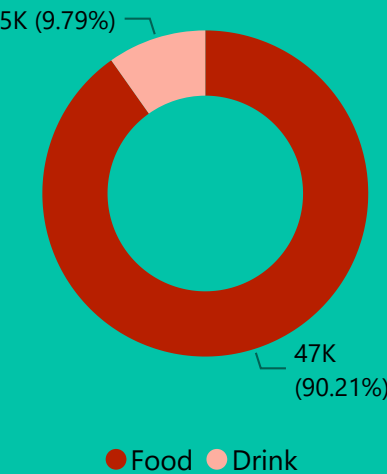
Revenue by ProductGroup



Revenue by Channel



Orders by ProductCategory



Supervisor	Revenue	Orders	ATP
Diego Araujo	\$63,15,114	15,471	\$408.19
Carla Ferreira	\$47,07,403	9,570	\$491.89
Leonardo Cardoso	\$16,07,712	5,901	\$272.45
Diogo Carvalho	\$60,98,516	18,267	\$333.85
Julio Lima	\$33,01,482	10,022	\$329.42
Gustavo Gomes	\$24,47,136	6,790	\$360.40
Fstevan Souza	\$3,49,897	1,455	\$240.48
Total	\$1,79,09,232	52,560	\$340.74



SALES DASHBOARD



REVENUE

\$1,79,09,232



ORDERS

52,560

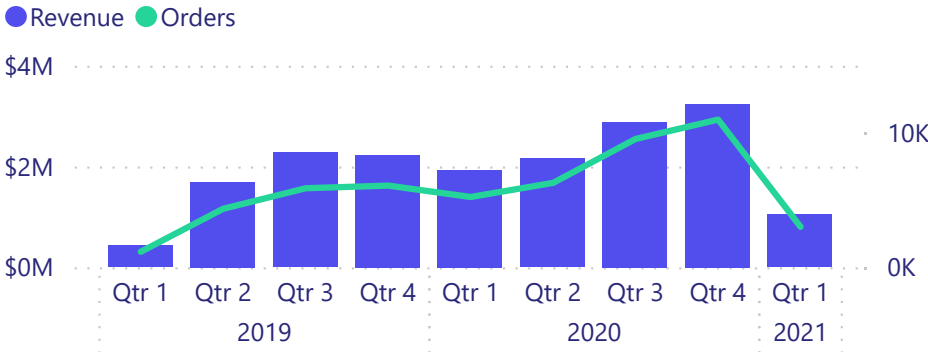


ATP

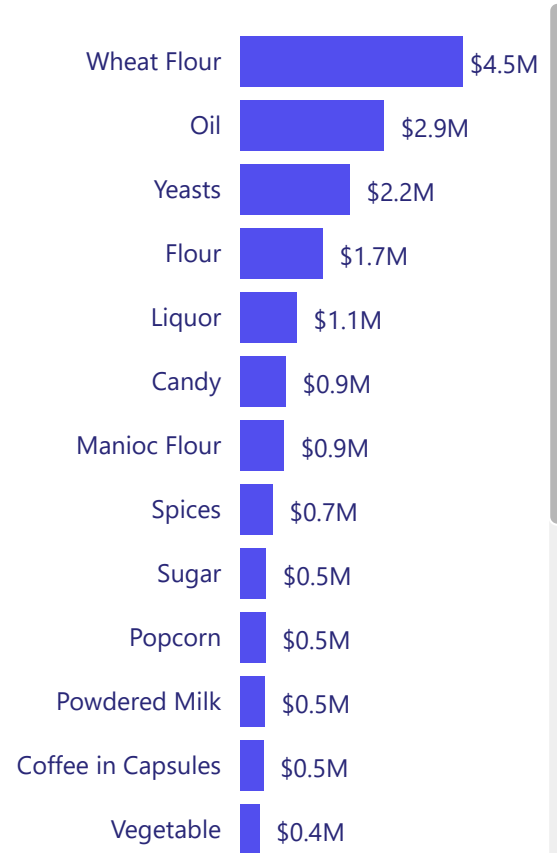
\$340.74



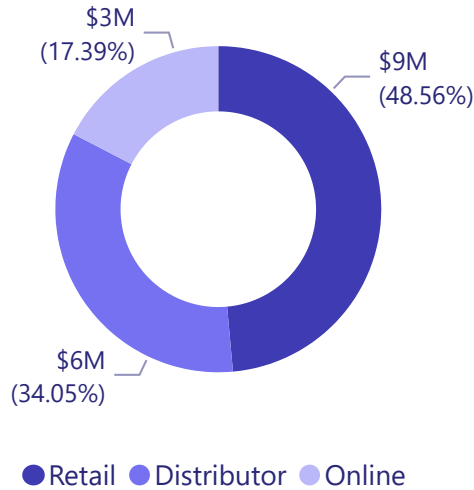
Revenue and Orders by Year and Quarter



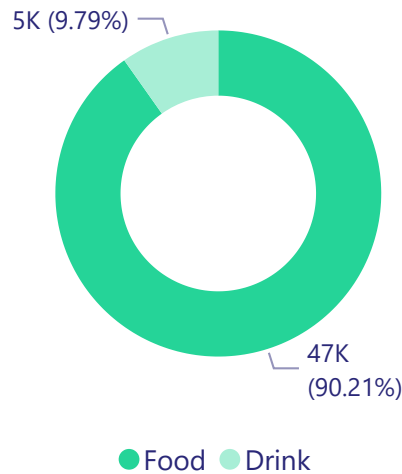
Revenue by ProductGroup



Revenue by Channel



Orders by ProductCategory



Supervisor	Revenue	Orders	ATP
Diego Araujo	\$63,15,114	15,471	\$408.19
Carla Ferreira	\$47,07,403	9,570	\$491.89
Leonardo Cardoso	\$16,07,712	5,901	\$272.45
Diogo Carvalho	\$60,98,516	18,267	\$333.85
Estevan Souza	\$3,49,897	1,455	\$240.48
Gustavo Gomes	\$24,47,136	6,790	\$360.40
Julio Lima	\$33,01,482	10,022	\$329.42
Total	\$1,79,09,232	52,560	\$340.74