

# Credit Card Transaction Report

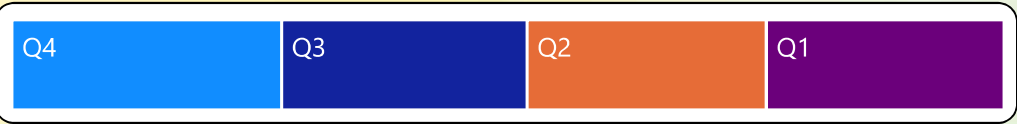
Total Revenue  
56.5M

Total Interest  
8.0M

Transaction Count  
667.2K

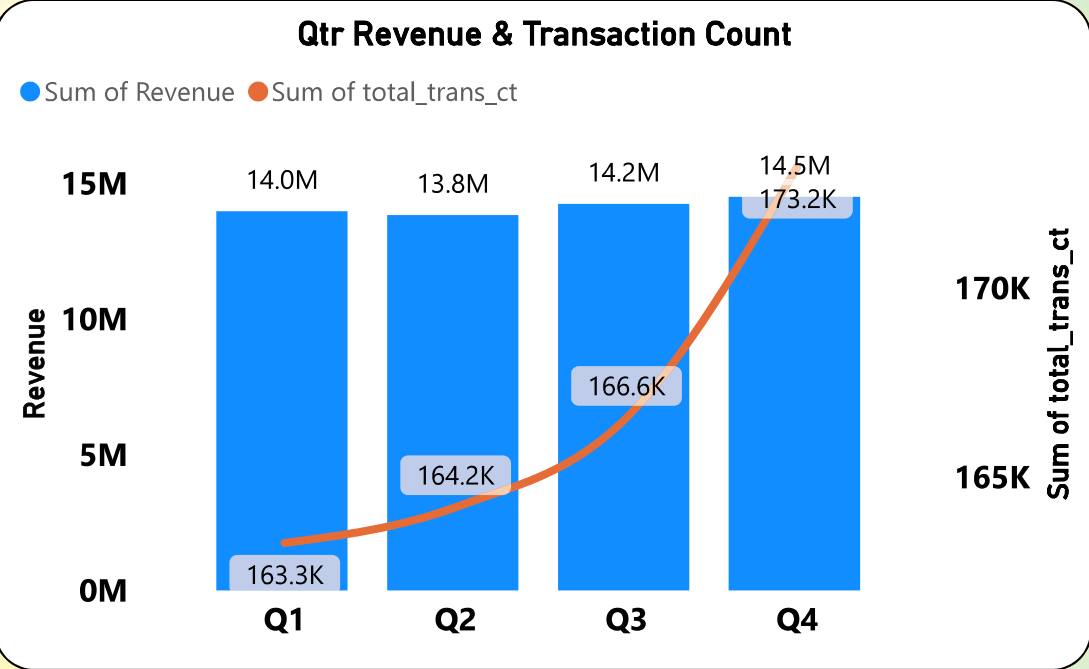
Transaction Amount  
45.5M

card_category	Sum of Revenue	Sum of interest_earned	Sum of annual_fees
Blue	47188612	6,614,172.62	2733690
Silver	5659109	821,922.98	189590
Gold	2533682	384,755.16	57565
Platinum	1135608	161,629.05	20665
Total	56517011	7,982,479.81	3001510



Week start date

All



F

M

Low

High


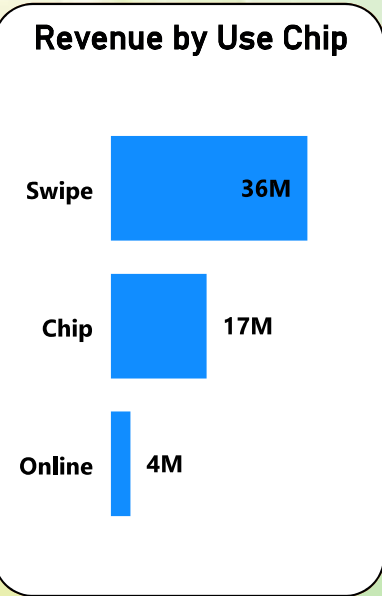
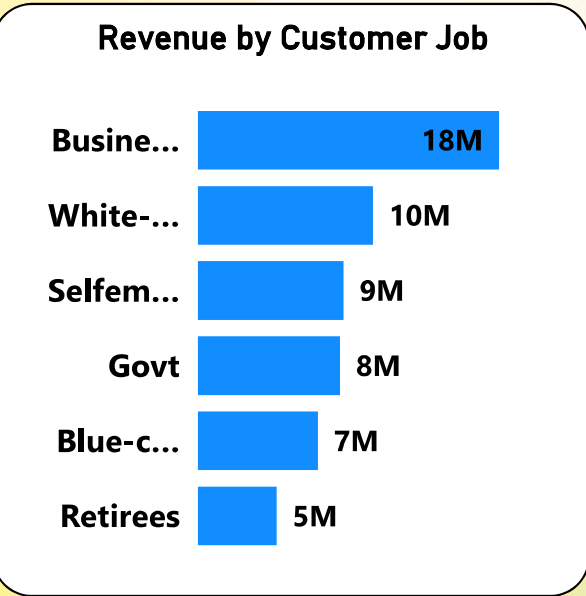
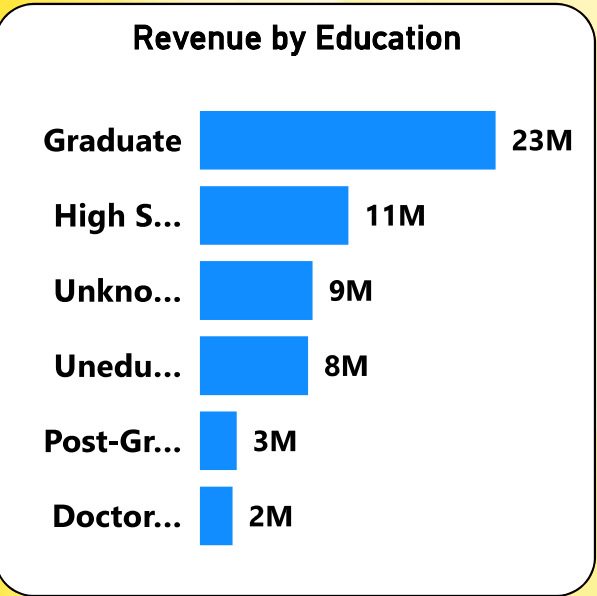
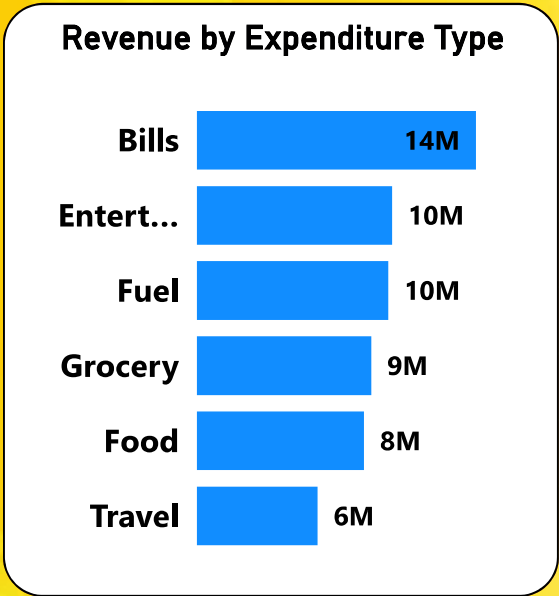
Medium

Gold

Blue

Silver

Platinum



# Credit Card Customer Report

Total Revenue

56.5M

Total Interest

8.0M

Total Income

587.6M

CSS

3.2

Q4

Q3

Q2

Q1

Week start date

All

Total Revenue

56.5M

Total Interest

8.0M

Total Income

587.6M

CSS

3.2

M

F

31M

26M

Gold

Silver

Blue

Platinum

F

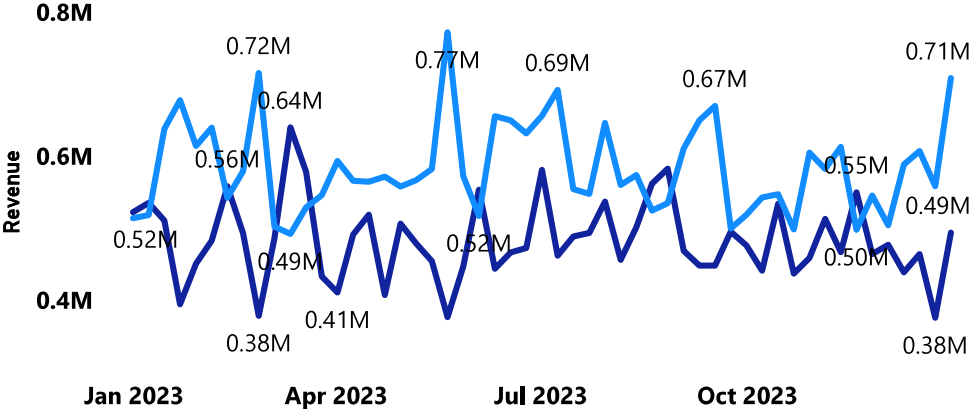
M

Low

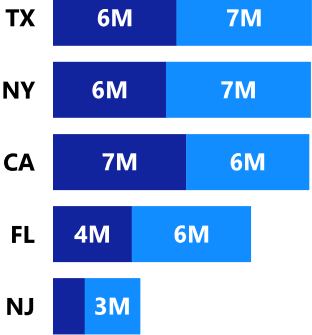
Medium

Heigh

Revenue by Week

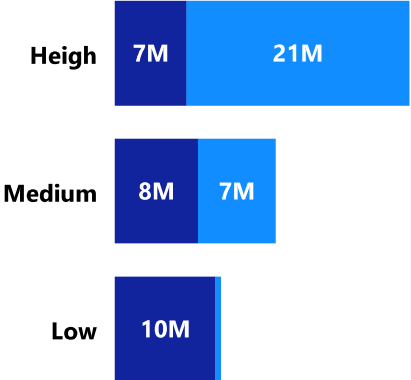


Revenue by State

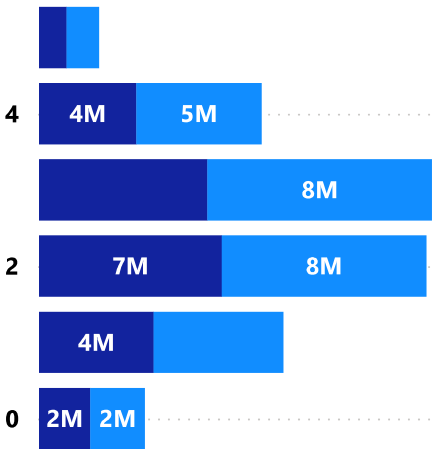


customer_job	Sum of Revenue	Sum of total_trans_amt	Sum of income
Businessman	17697472	14538883	190350431
White-collar	10283124	8359688	105618475
Govt	8335534	6701573	90834727
Selfemployeed	8542826	6640301	77659931
Blue-collar	7040606	5602930	73516911
Retirees	4617448	3689646	49619308
Total	56517011	45533021	587599783

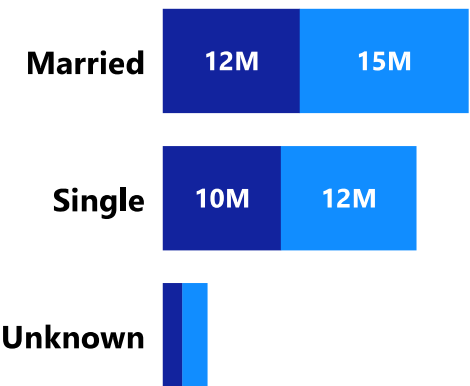
Revenue by Income Group



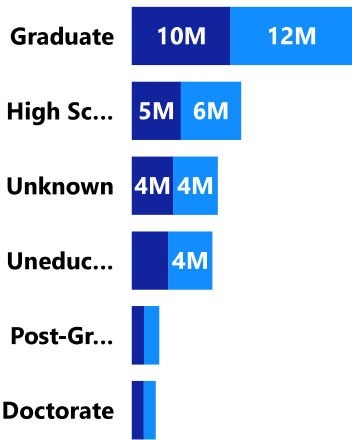
Revenue by Dependent Count



Revenue by Marital Status



Revenue by Education Level



Revenue by Education Level

