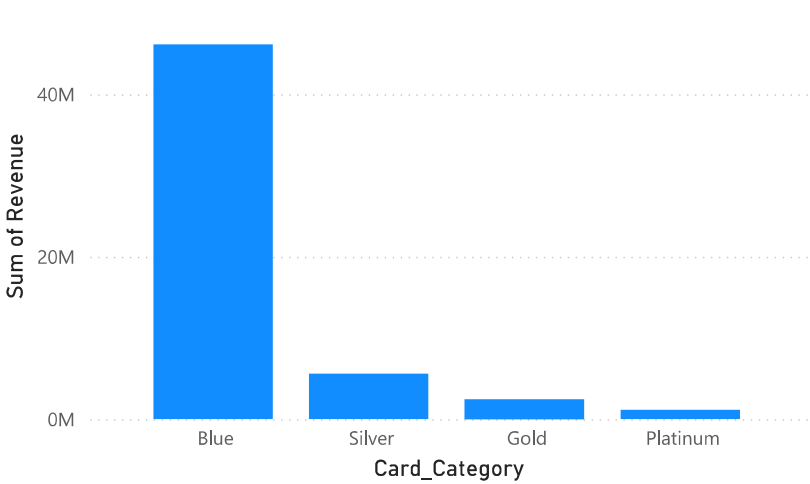
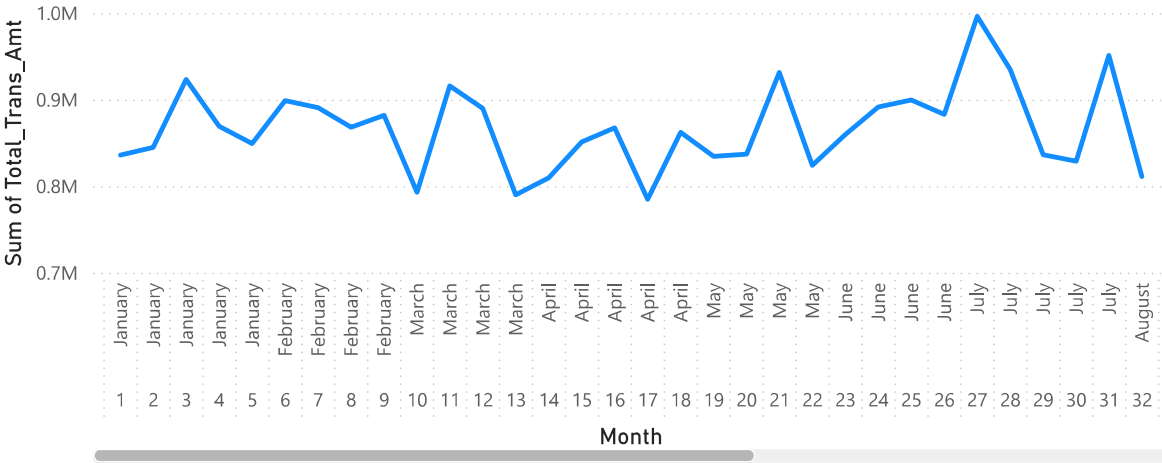


Sum of Revenue by Card\_Category



Sum of Total\_Trans\_Amt by Week\_Num2 and Month



Week_Num2	Previous_week_Revenue	Current_week_Revenue	WOW_Revenue
52	1070439	933134	-12.8%
51	1026549	1070439	4.3%
50	980152	1026549	4.7%
49	1008777	980152	-2.8%
48	1047120	1008777	-3.7%
47	1078915	1047120	-2.9%
46	1094927	1078915	-1.5%
45	1063063	1094927	3.0%
44	934631	1063063	13.7%
43	1080705	934631	-13.5%

Delinquent_Acc	Blue-collar	Businessman	Govt	Retirees	Selfemployeed	White-collar	Total
1	0.86%	1.00%	1.12%	0.60%	1.65%	0.84%	6.07%
0	14.76%	17.81%	13.97%	9.15%	23.82%	14.41%	93.93%
Total	15.62%	18.81%	15.09%	9.75%	25.47%	15.26%	100.00%

Activation_30_Days	%GT Count of Activation_30_Days
0	42.53%
1	57.47%
Total	100.00%

656K

Sum of Total\_Trans\_...

## Credit Card Transaction Report

7.84M

Sum of Interest\_Earn...

45M

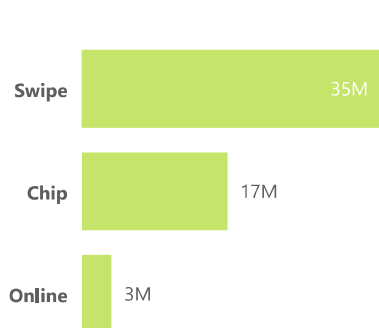
Sum of Total\_Trans\_Amt

55M

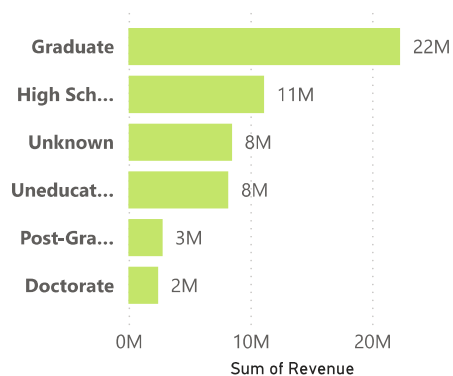
Sum of Revenue

Card_Category	Sum of Revenue	Sum of Total_Trans_Amt	Sum of Interest_Earned
Blue	46139398	36957875	64,95,887.74
Silver	5586332	4586746	8,12,081.28
Gold	2454072	2024078	3,73,784.16
Platinum	1135608	953314	1,61,629.05
<b>Total</b>	<b>55315410</b>	<b>44522013</b>	<b>78,43,382.23</b>

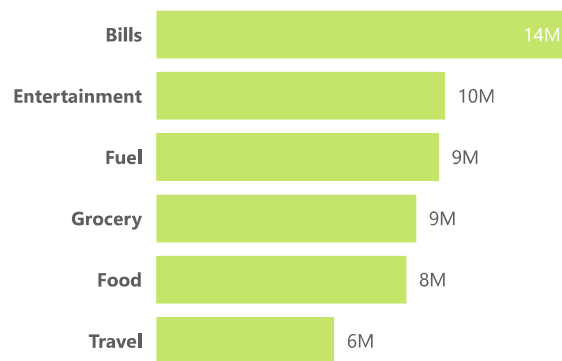
Sum of Revenue by Use Chip



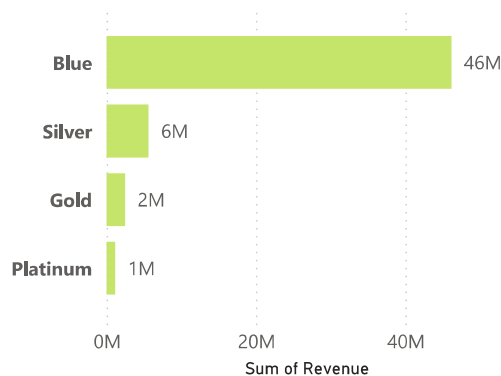
Sum of Revenue by Education\_Level



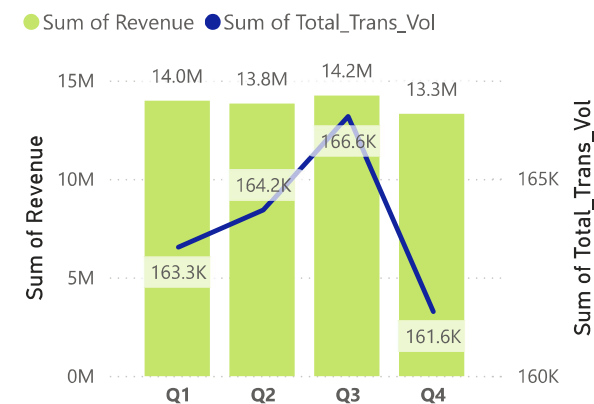
Sum of Revenue by Exp Type



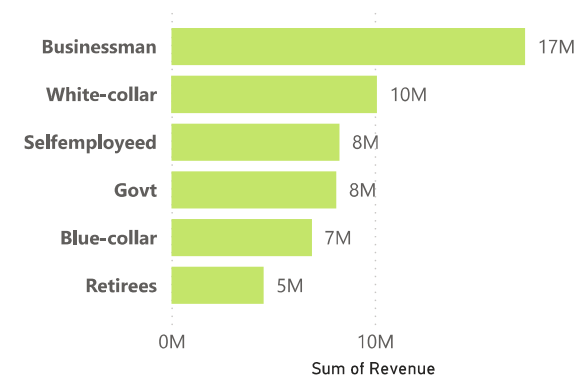
Sum of Revenue by Card\_Category



Revenue and Total\_Transaction

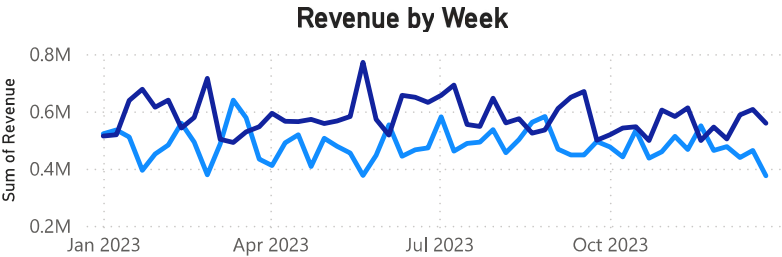


Sum of Revenue by Customer\_Job

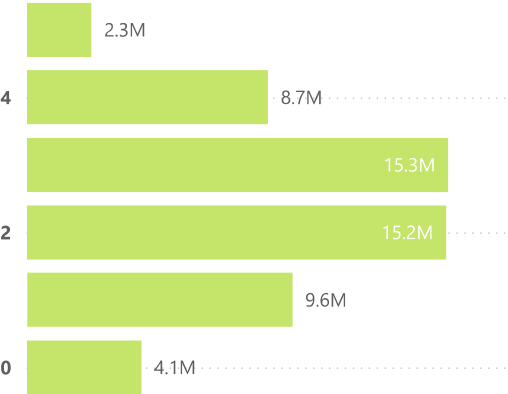


# Credit Card Customer Report

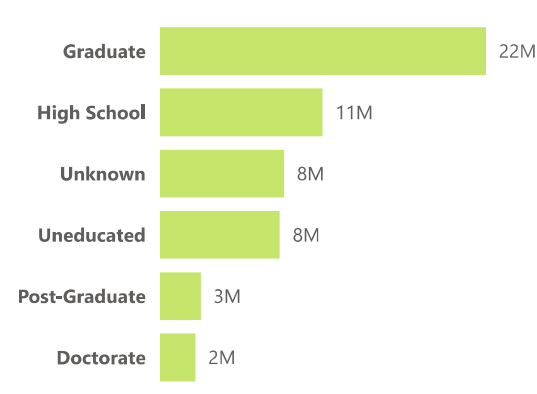
Customer_Job	Sum of Income	Sum of Revenue	Sum of Interest_Earned
Blue-collar	72262158	6904279	9,52,800.57
Businessman	186959919	17387832	25,39,390.31
Govt	88773989	8111701	11,60,016.37
Retirees	48675030	4535184	6,30,359.24
Total	575914439	55315410	78,43,382.23



Revenue by Dependent\_Count




Revenue by Education\_Level



46

Average of Customer\_Age



55M

Sum of Revenue

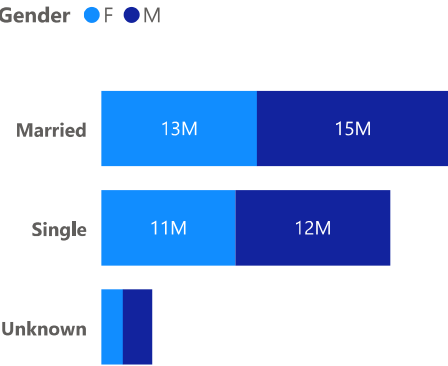
576M

Sum of Income

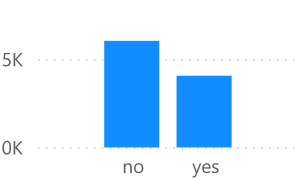
7.84M

Sum of Interest\_Earn...

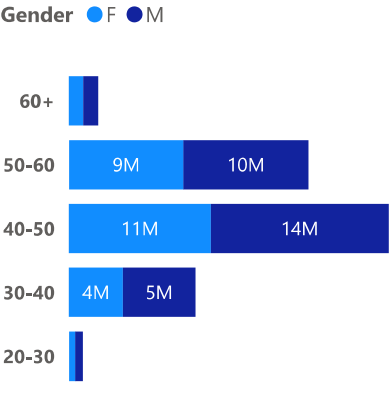
Revenue by Marital\_Status



Count of Client\_Num by Car\_Owner



Revenue by AgeGroup and Gender



Revenue by IncomeGroup

