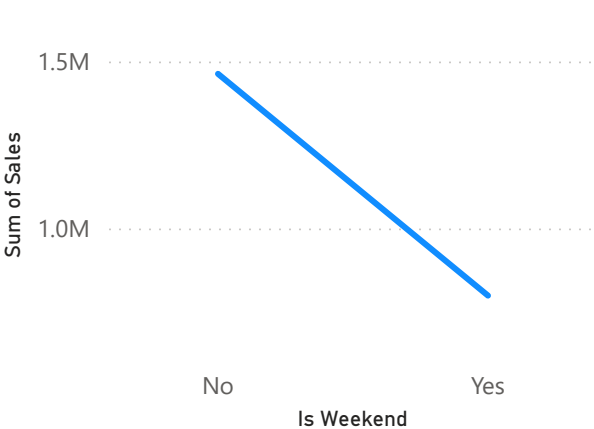


Goal: Give a quick view of overall business performance.

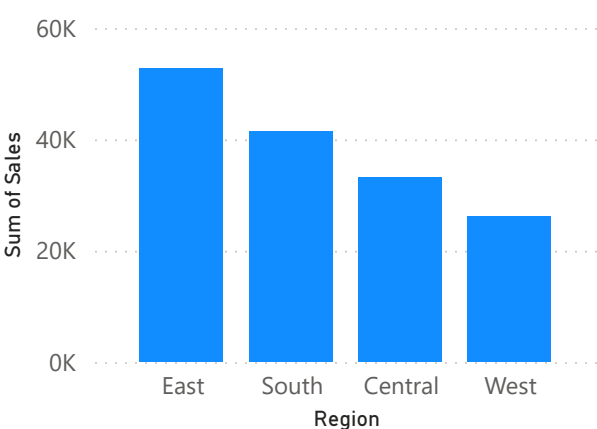
Total Sales and Sales Target by Month-Year



Sum of Sales by Is Weekend



Sum of Sales by Region



Total Customers and Customers Target by Month-Year



Region

☐ Central

☐ East

☐ South

☐ West

State

☐ Alabama

☐ Arizona

☐ Arkansas

☐ California

☐ Colorado

Ship Mode

☐ First Class

☐ Same Day

☐ Second Class

☐ Standard Class

Category

☐ Furniture

☐ Office Supplies

☐ Technology

Total Orders and Orders Target by Month-Year

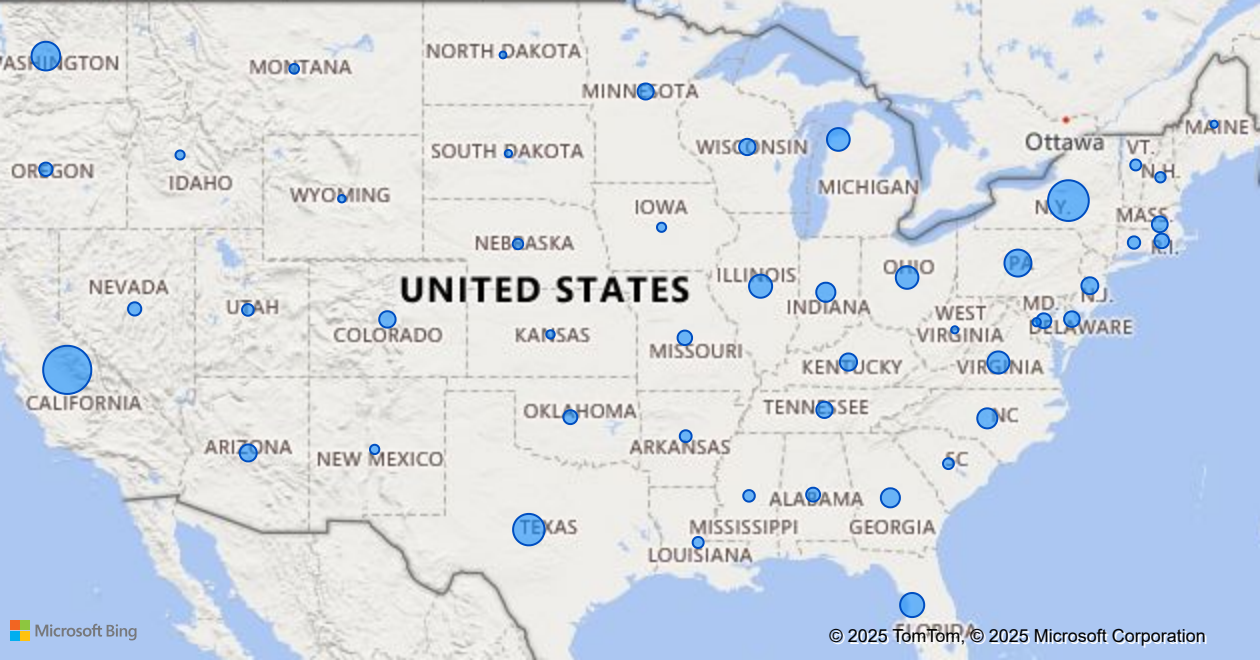


Product Name	Sum of Sales
Canon imageCLASS 2200 Advanced Copier	61,599.82
Cisco TelePresence System EX90 Videoconferencing Unit	22,638.48
Fellowes PB500 Electric Punch Plastic Comb Binding Machine with Manual Bind	27,453.38
GBC DocuBind P400 Electric Binding System	17,965.07
GBC DocuBind TL300 Electric Binding System	19,823.48
GBC Ibimaster 500 Manual ProClick Binding System	19,024.50
Hewlett Packard LaserJet 3310 Copier	18,839.69
High Speed Automatic Electric Letter Opener	17,030.31
HON 5400 Series Task Chairs for Big and Tall	21,870.58
Total	2,44,620.20

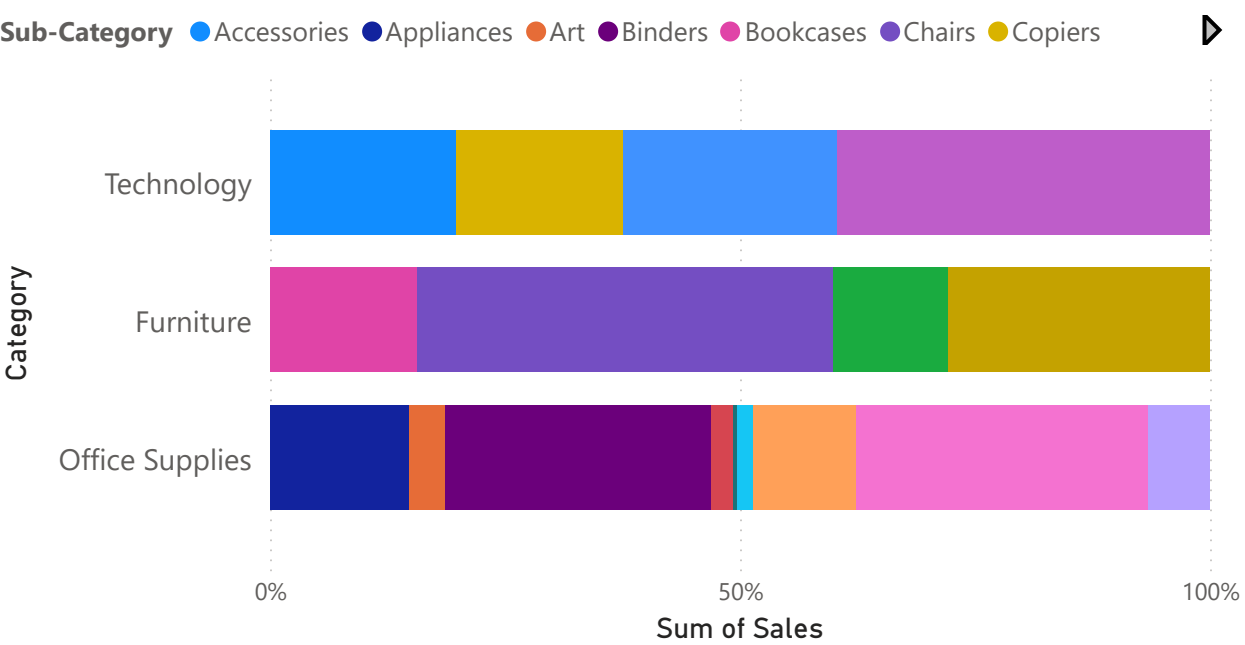
Average Order Value and Last AOV (MoM) by Month-Year



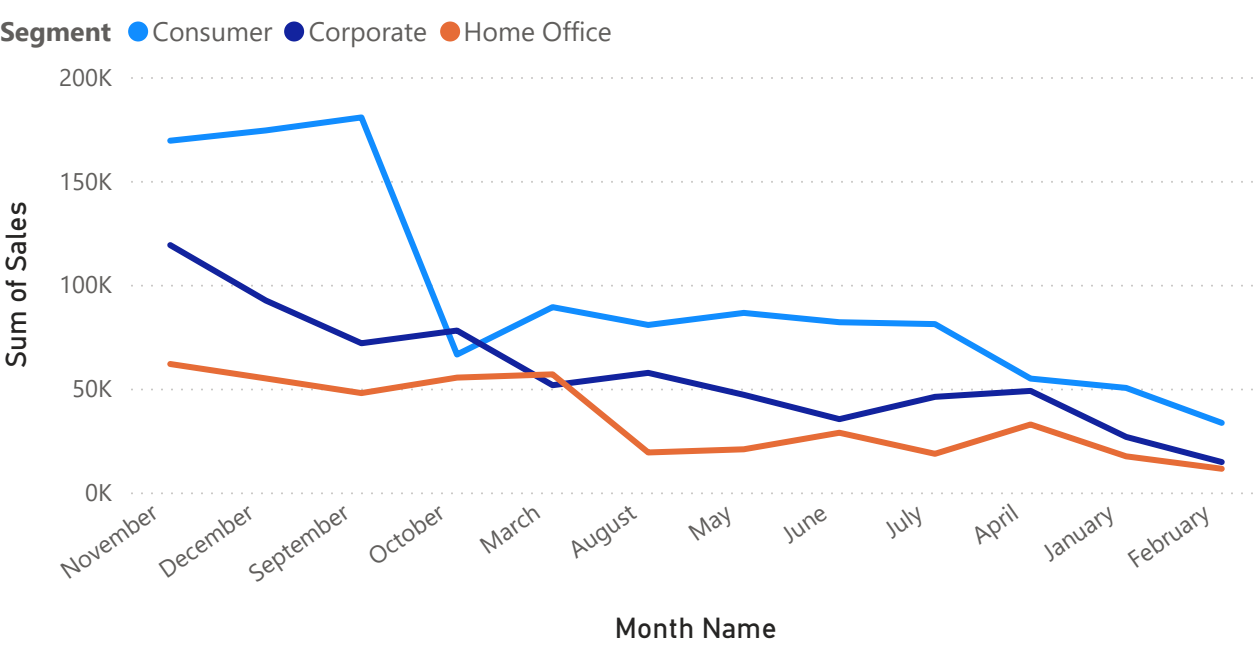
Sum of Sales by State



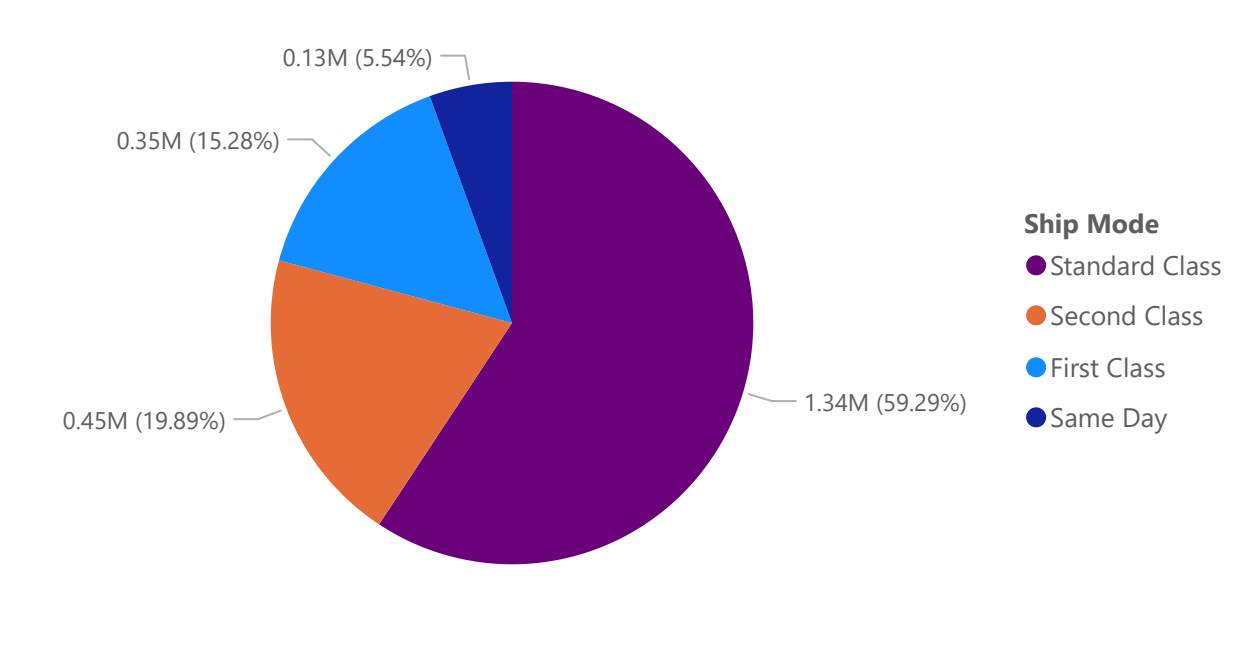
Sum of Sales by Category and Sub-Category



Sum of Sales by Month Name and Segment



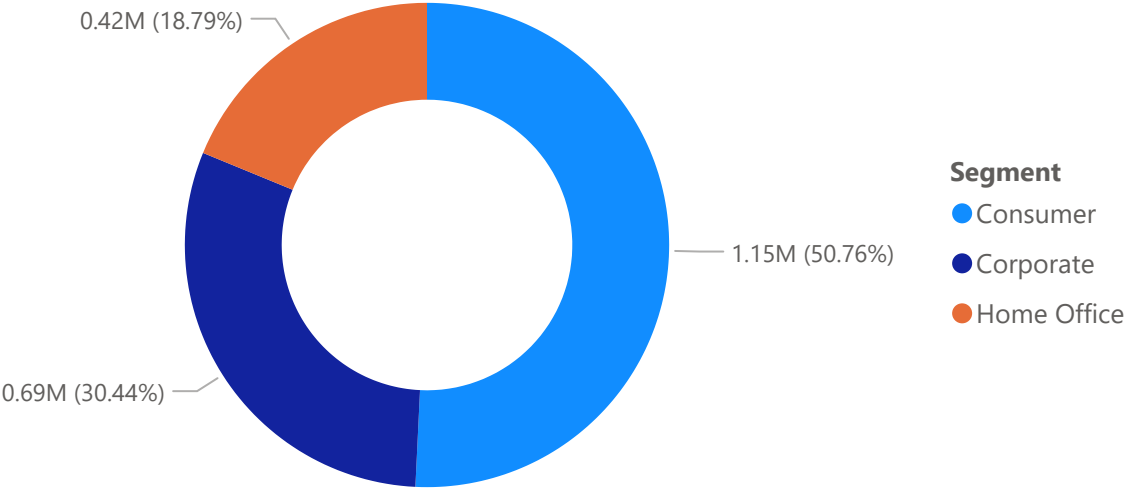
Sum of Sales by Ship Mode



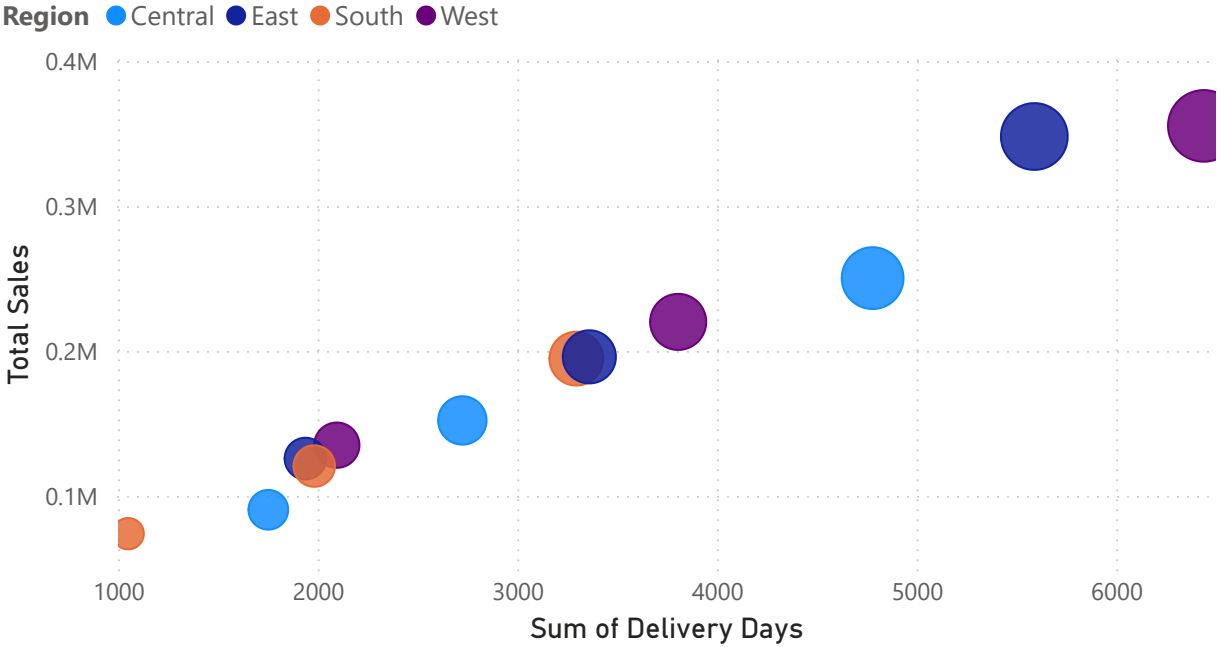
Sum of Sales	Customer ID	Customer Name	City	Category
39.82	AB-10105	Adrian Barton	Bloomington	Technology
9,892.74	AB-10105	Adrian Barton	Detroit	Office Supplies
821.88	AB-10105	Adrian Barton	Henderson	Furniture
21.96	AB-10105	Adrian Barton	Henderson	Office Supplies
64.96	AB-10105	Adrian Barton	Houston	Furniture
318.13	AB-10105	Adrian Barton	Houston	Office Supplies
287.91	AB-10105	Adrian Barton	Houston	Technology
1,107.66	AB-10105	Adrian Barton	Indianapolis	Office Supplies
117.96	AB-10105	Adrian Barton	New York City	Office Supplies
470.38	AB-10105	Adrian Barton	Pearland	Technology
393.17	AB-10105	Adrian Barton	Phoenix	Furniture
30.80	AB-10105	Adrian Barton	Phoenix	Office Supplies
561.50	AB-10105	Adrian Barton	Phoenix	Technology

1,53,811.17

Sum of Sales by Segment



Sum of Delivery Days, Total Sales and Total Orders by Segment and Region



Category × Sub-Category × Product |

