

Cucumber Report

Dec 14, 2023, 6:38:55 PM

Start : Dec 14, 6:36:56.904 PM

End : Dec 14, 6:38:55.024 PM

Duration : 1 m 58.120 s

Features

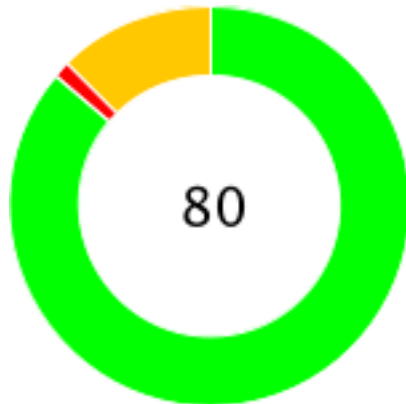
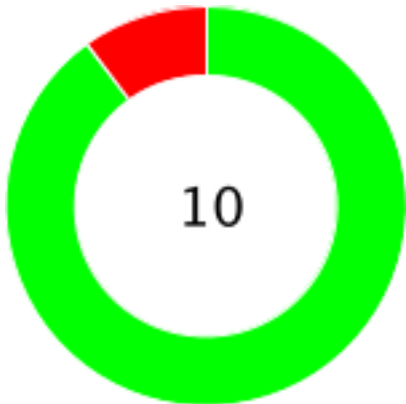
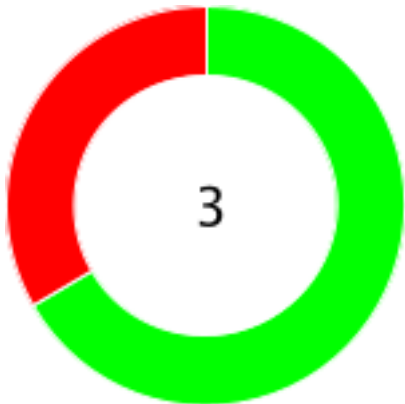
Scenarios

Steps

PASSED - 2
FAILED - 1
SKIPPED - 0

PASSED - 9
FAILED - 1
SKIPPED - 0

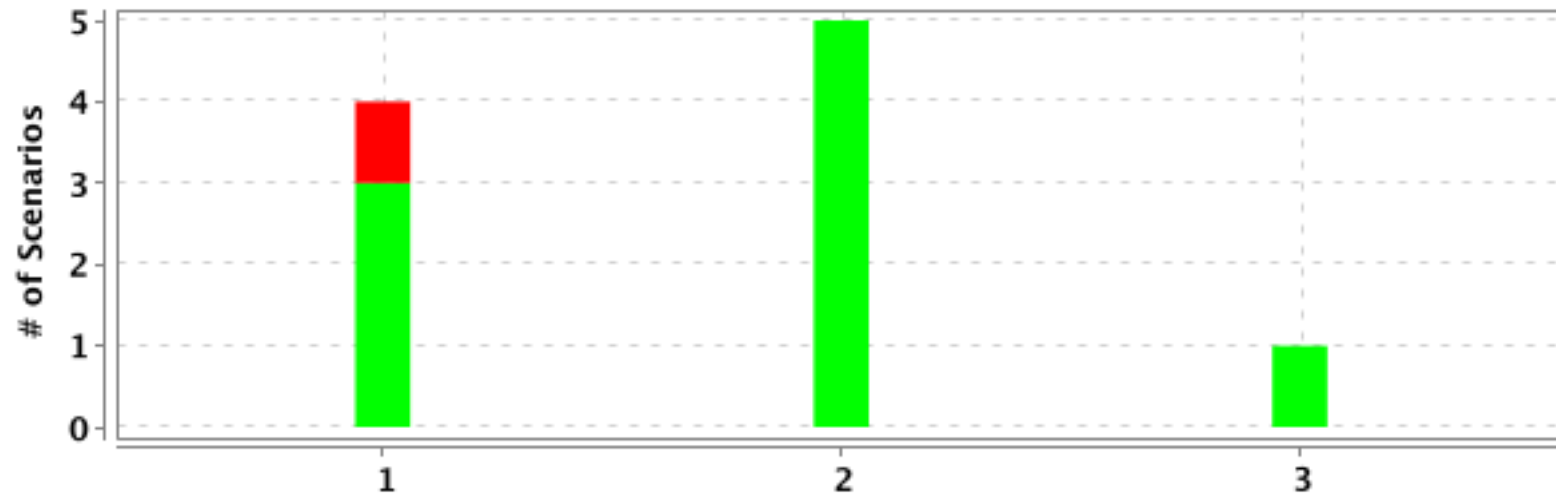
PASSED - 69
FAILED - 1
SKIPPED - 10



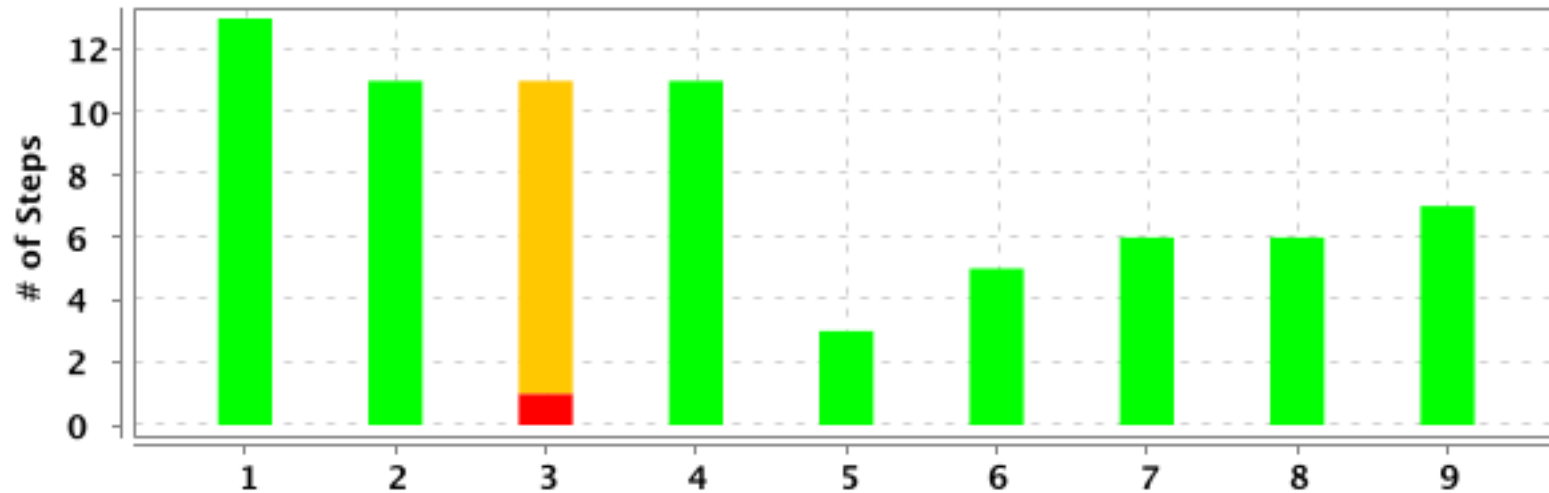
Feature		Scenario				Step			
Name	Duration	T	P	F	S	T	P	F	S
<u>Array Page Feature</u>	1 m 36.585 s	4	3	1	0	46	35	1	10
<u>dsAlgoProject_Register</u>	15.902 s	5	5	0	0	27	27	0	0
<u>feature to open dsago url and get started</u>	5.622 s	1	1	0	0	7	7	0	0

#	Feature Name	Scenario Name
1	<u>Array Page Feature</u>	<u>Array Page</u>

TAG	Scenario				Feature			
Name	T	P	F	S	T	P	F	S
@working	1	1	0	0	1	0	1	0
@Regression	1	1	0	0	1	0	1	0
@sanity	1	0	1	0	1	0	1	0
@Smoke	1	1	0	0	1	0	1	0
@tag	5	5	0	0	1	1	0	0
@tag1	1	1	0	0	1	1	0	0
@tag2	1	1	0	0	1	1	0	0
@tag3	1	1	0	0	1	1	0	0
@tag4	1	1	0	0	1	1	0	0
@tag5	1	1	0	0	1	1	0	0

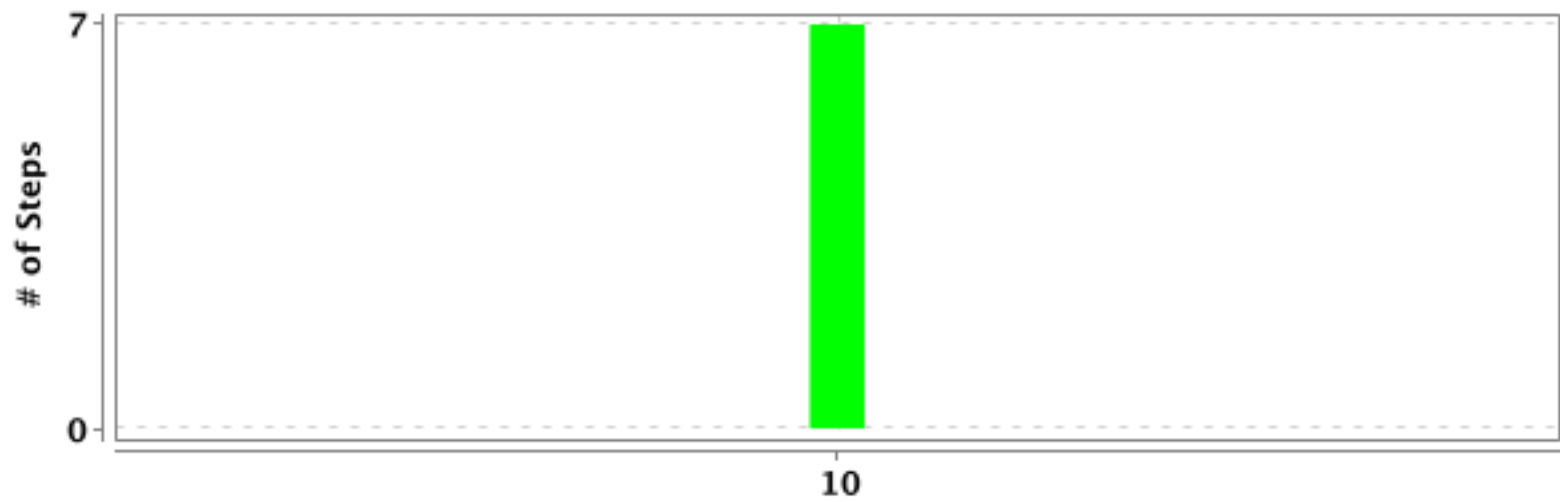


#	Feature Name	T	P	F	S	Duration
1	<u>Array Page Feature</u>	4	3	1	0	1 m 36.585 s
2	<u>dsAlgoProject_Register</u>	5	5	0	0	15.902 s
3	<u>feature to open dsago url and get started</u>	1	1	0	0	5.622 s




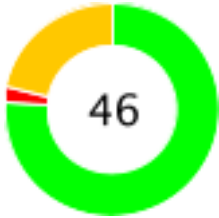
#	Feature Name	Scenario Name	T	P	F	S	Duration
1	<u>Array Page Feature</u>	<u>Array Page</u>	13	13	0	0	1 m 13.726 s
2		<u>Array Page</u>	11	11	0	0	13.116 s
3		<u>Array Page</u>	11	0	1	10	1.744 s
4		<u>Array Pagesssss</u>	11	11	0	0	7.967 s
5	<u>dsAlgoProject_Register</u>	<u>Register</u>	3	3	0	0	3.257 s
6		<u>Check register is not successful with just username credentials entered</u>	5	5	0	0	2.805 s
7		<u>Check register is not successful with Username and password credentials entered</u>	6	6	0	0	3.080 s
8		<u>Check register is not successful with mismatch password and password confirmation credentials entered</u>	6	6	0	0	3.432 s
9		<u>User enters valid Username,Password and Password Confirmation and clicks on the register button then account *</u>	7	7	0	0	3.313 s

* The feature name and/or scenario name has been cropped to fit in the available space.

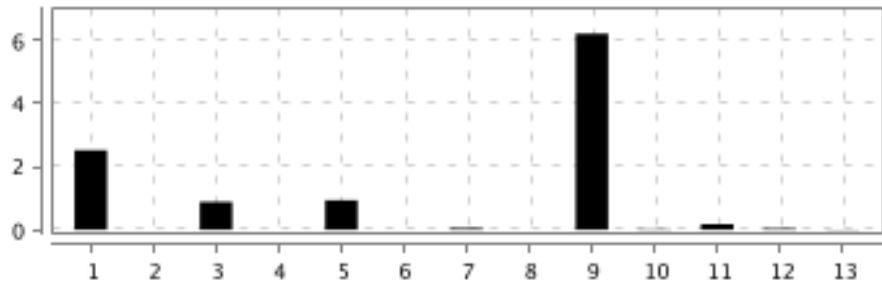
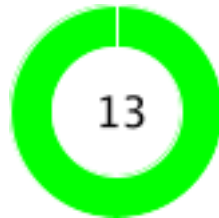


#	Feature Name	Scenario Name	T	P	F	S	Duration
10	<u>feature to open dsago url and get started</u>	<u>validate dsalgo url</u>	7	7	0	0	5.622 s

Array Page Feature

FAILED	DURATION - 1 m 36.585 s	Scenarios		Steps	
/ 6:36:56.904 PM // 6:38:33.489 PM /		Total - 4		Total - 46	
		Pass - 3		Pass - 35	
		Fail - 1		Fail - 1	
		Skip - 0		Skip - 10	

Array Page

<div>PASSED</div>	<div>DURATION - 1 m 13.726 s</div>	<div></div>	<div>Steps</div> <div>Total - 13</div> <div>Pass - 13</div> <div>Fail - 0</div> <div>Skip - 0</div>	<div></div>
<div>/ 6:36:56.905 PM // 6:38:10.631 PM /</div>				
<div>Array Page Feature</div>				
<div>@working</div>				

#	Step / Hook Details	Status	Duration	
1	Given User is logged in to the application	PASSED	2.520 s	
	username			password
	SirishaSA			Success4you!
2	Given User is on Home Page	PASSED	0.005 s	
3	When User Clicks on the Get Started button under Array Section	PASSED	0.881 s	
4	Then Array Page opens up	PASSED	0.005 s	
5	When User clicks on "Arrays in Python" button	PASSED	0.934 s	
6	Then User should be redirected to "Arrays in Python" page	PASSED	0.005 s	
7	When User gets Array Section	PASSED	0.049 s	
	Arrays in Python			
	Arrays Using List			
	Basic Operations in Lists			
	Applications of Array			
	Practice Questions			
8	And Array Section count should be 5	PASSED	0.006 s	

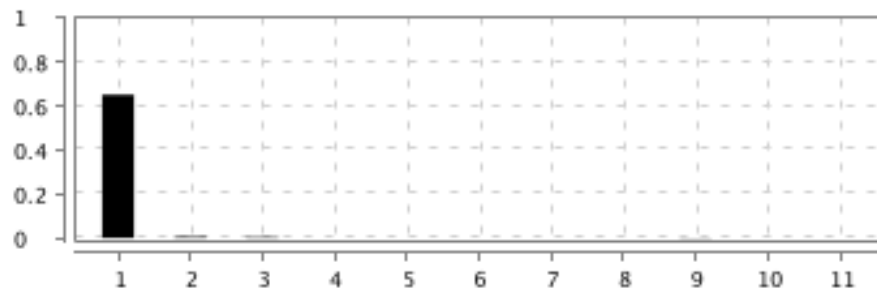
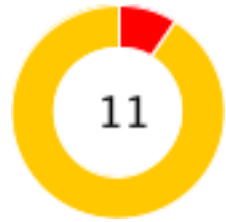
#	Step / Hook Details	Status	Duration
9	When User clicks on Try Here button	PASSED	6.224 s
10	Then User should be redirected to next page	PASSED	0.017 s
11	When User enters the text in the TextBox "print(Hello)"	PASSED	0.174 s
12	And Clicks on the Run button	PASSED	0.039 s
13	Then Result is displayed on the console	PASSED	0.011 s

Array Page

PASSED	DURATION - 13.116 s	<table border="1"><thead><tr><th>Step</th><th>Duration</th></tr></thead><tbody><tr><td>1</td><td>2.5</td></tr><tr><td>2</td><td>0.0</td></tr><tr><td>3</td><td>0.8</td></tr><tr><td>4</td><td>0.0</td></tr><tr><td>5</td><td>0.6</td></tr><tr><td>6</td><td>0.0</td></tr><tr><td>7</td><td>4.0</td></tr><tr><td>8</td><td>0.0</td></tr><tr><td>9</td><td>3.8</td></tr><tr><td>10</td><td>0.0</td></tr><tr><td>11</td><td>0.0</td></tr></tbody></table>	Step	Duration	1	2.5	2	0.0	3	0.8	4	0.0	5	0.6	6	0.0	7	4.0	8	0.0	9	3.8	10	0.0	11	0.0	<div>Steps</div> <div>Total - 11</div> <div>Pass - 11</div> <div>Fail - 0</div> <div>Skip - 0</div> <div><div>11</div></div>
Step	Duration																										
1	2.5																										
2	0.0																										
3	0.8																										
4	0.0																										
5	0.6																										
6	0.0																										
7	4.0																										
8	0.0																										
9	3.8																										
10	0.0																										
11	0.0																										
/ 6:38:10.640 PM // 6:38:23.756 PM /																											
Array Page Feature																											
@Regression																											

#	Step / Hook Details	Status	Duration	
1	Given User is logged in to the application	PASSED	2.551 s	
	username			password
	SirishaSA			Success4you!
2	Given User is on Home Page	PASSED	0.004 s	
3	When User Clicks on the Get Started button under Array Section	PASSED	0.853 s	
4	Then Array Page opens up	PASSED	0.003 s	
5	When User clicks on Basic Operations in Lists button	PASSED	0.626 s	
6	Then User should be redirected to Basic Operations in Lists page	PASSED	0.006 s	
7	When User clicks on Try Here button	PASSED	4.020 s	
8	Then User should be redirected to next page	PASSED	0.011 s	
9	When User enters the text in the TextBox "print(Hello)"	PASSED	3.873 s	
10	And Clicks on the Run button	PASSED	0.042 s	
11	Then Result is displayed on the console	PASSED	0.016 s	

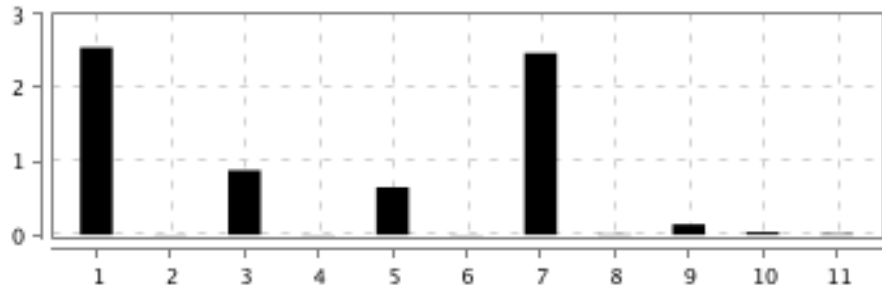
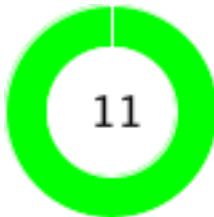
Array Page

<div>FAILED</div> <div>DURATION - 1.744 s</div>	<div></div>	<div>Steps</div> <div>Total - 11</div> <div>Pass - 0</div> <div>Fail - 1</div> <div>Skip - 10</div> <div></div>
<div>/ 6:38:23.763 PM // 6:38:25.507 PM /</div>		
<div>Array Page Feature</div>		
<div>@sanity</div>		

#	Step / Hook Details	Status	Duration				
1	<div>Given User is logged in to the application</div> <table><tr><td>username</td><td>password</td></tr><tr><td>SirishaSA</td><td>Success4you!</td></tr></table> <div>org.openqa.selenium.NoSuchWindowException: no such window: target window already closed from unknown error: web view not found (Session info: chrome=120.0.6099.109) Build info: version: '4.15.0', revision: '1d14b5521b' System info: os.name: 'Mac OS X', os.arch: 'aarch64', os.version: '13.5.2', java.version: '21.0.1' Driver info: org.openqa.selenium.chrome.ChromeDriver Command: [344eee525604805875acb44ce59170a4, findElement {using=name, value=username}] Capabilities {acceptInsecureCerts: false, browserName: chrome, browserVersion: 120.0.6099.109, chrome: {chromedriverVersion: 120.0.6099.71 (9729082fe617..., userDataDir: /var/folders/s6/6yrdj1452ms...}, fedcm:accounts: true, goog:chromeOptions: {debuggerAddress: localhost:65481}, networkConnectionEnabled: false, pageLoadStrategy: normal, platformName: mac, proxy: Proxy(), se:cdp: ws://localhost:65481/devtoo..., se:cdpVersion: 120.0.6099.109, setWindowRect: true, strictFileInteractability: false, timeouts: {implicit: 0, pageLoad: 300000, script: 30000}, unhandledPromptBehavior: dismiss and notify, webauthn:extension:credBlob: true, webauthn:extension:largeBlob: true, webauthn:extension:minPinLength: true, webauthn:extension:prf: true, webauthn:virtualAuthenticators: true} Session ID: 344eee525604805875acb44ce59170a4 at java.base/jdk.internal.reflect.DirectConstructorHandleAccessor.newInstance(DirectConstructorHandleAccessor.java:62) at java.base/java.lang.reflect.Constructor.newInstanceWithCaller(Constructor.java:502) at java.base/java.lang.reflect.Constructor.newInstance(Constructor.java:486) at org.openqa.selenium.remote.codec.w3c.W3CHttpResponseCodec.createException(W3CHttpResponseCodec.java:200) at org.openqa.selenium.remote.codec.w3c.W3CHttpResponseCodec.decode(W3CHttpResponseCodec.java:133) at org.openqa.selenium.remote.codec.w3c.W3CHttpResponseCodec.decode(W3CHttpResponseCodec.java:52) at org.openqa.selenium.remote.HttpCommandExecutor.execute(HttpCommandExecutor.java:191) at org.openqa.selenium.remote.service.DriverCommandExecutor.invokeExecute(DriverCommandExecutor.java:200) at org.openqa.selenium.remote.service.DriverCommandExecutor.execute(DriverCommandExecutor.java:175) at org.openqa.selenium.remote.RemoteWebDriver.execute(RemoteWebDriver.java:607) at org.openqa.selenium.remote.ElementLocation\$ElementFinder\$2.findElement(ElementLocation.java:165) at org.openqa.selenium.remote.ElementLocation.findElement(ElementLocation.java:66) at org.openqa.selenium.remote.RemoteWebDriver.findElement(RemoteWebDriver.java:364) at org.openqa.selenium.remote.RemoteWebDriver.findElement(RemoteWebDriver.java:358) at Pages.signinpage.dologin(signinpage.java:38) at StepDefinitions.ArrayPageSteps.user_is_logged_in_to_the_application(ArrayPageSteps.java:31) at ?.User is logged in to the application(file:///Users/kanchanapoojar/Downloads/Eclipse/CucumberFramework/src/test/resources/features/</div>	username	password	SirishaSA	Success4you!	FAILED	0.651 s
username	password						
SirishaSA	Success4you!						



#	Step / Hook Details	Status	Duration
	ArrayPage.feature:4) * Not displayable characters are replaced by '?'.		
2	Given User is on Home Page	SKIPPED	0.006 s
3	When User Clicks on the Get Started button under Array Section	SKIPPED	0.004 s
4	Then Array Page opens up	SKIPPED	0.000 s
5	When User clicks on Applications of Array button	SKIPPED	0.000 s
6	Then User should be redirected to Applications of Array page	SKIPPED	0.000 s
7	When User clicks on Try Here button	SKIPPED	0.000 s
8	Then User should be redirected to next page	SKIPPED	0.000 s
9	When User enters the text in the TextBox "print(Hello)"	SKIPPED	0.001 s
10	And Clicks on the Run button	SKIPPED	0.000 s
11	Then Result is displayed on the console	SKIPPED	0.000 s
	AFTER - AppHooks.ApplicationHooks.teardown(io.cucumber.java.Scenario) org.openqa.selenium.NoSuchWindowException: no such window: target window already closed from unknown error: web view not found (Session info: chrome=120.0.6099.109) Build info: version: '4.15.0', revision: '1d14b5521b' System info: os.name: 'Mac OS X', os.arch: 'aarch64', os.version: '13.5.2', java.version: '21.0.1' Driver info: org.openqa.selenium.chrome.ChromeDriver Command: [344eee525604805875acb44ce59170a4, screenshot {}] Capabilities {acceptInsecureCerts: false, browserName: chrome, browserVersion: 120.0.6099.109, chrome: {chromedriverVersion: 120.0.6099.71 (9729082fe617..., userDataDir: /var/folders/s6/6yrdj1452ms...}, fedcm:accounts: true, goog:chromeOptions: {debuggerAddress: localhost:65481}, networkConnectionEnabled: false, pageLoadStrategy: normal, platformName: mac, proxy: Proxy(), se:cdp: ws://localhost:65481/devtoo..., se.cdpVersion: 120.0.6099.109, setWindowRect: true, strictFileInteractability: false, timeouts: {implicit: 0, pageLoad: 300000, script: 30000}, unhandledPromptBehavior: dismiss and notify, webauthn:extension:credBlob: true, webauthn:extension:largeBlob: true, webauthn:extension:minPinLength: true, webauthn:extension:prf: true, webauthn:virtualAuthenticators: true} Session ID: 344eee525604805875acb44ce59170a4 at java.base/jdk.internal.reflect.DirectConstructorHandleAccessor.newInstance(DirectConstructorHandleAccessor.java:62) at java.base/java.lang.reflect.Constructor.newInstanceWithCaller(Constructor.java:502) at java.base/java.lang.reflect.Constructor.newInstance(Constructor.java:486) at org.openqa.selenium.remote.codec.w3c.W3CHttpResponseCodec.createException(W3CHttpResponseCodec.java:200) at org.openqa.selenium.remote.codec.w3c.W3CHttpResponseCodec.decode(W3CHttpResponseCodec.java:133) at org.openqa.selenium.remote.codec.w3c.W3CHttpResponseCodec.decode(W3CHttpResponseCodec.java:52) at org.openqa.selenium.remote.HttpCommandExecutor.execute(HttpCommandExecutor.java:191) at org.openqa.selenium.remote.service.DriverCommandExecutor.invokeExecute(DriverCommandExecutor.java:200) at org.openqa.selenium.remote.service.DriverCommandExecutor.execute(DriverCommandExecutor.java:175) at org.openqa.selenium.remote.RemoteWebDriver.execute(RemoteWebDriver.java:607) at org.openqa.selenium.remote.RemoteWebDriver.execute(RemoteWebDriver.java:680) at org.openqa.selenium.remote.RemoteWebDriver.execute(RemoteWebDriver.java:684) at org.openqa.selenium.remote.RemoteWebDriver.getScreenshotAs(RemoteWebDriver.java:330) at AppHooks.ApplicationHooks.teardown(ApplicationHooks.java:44)	FAILED	0.002 s

Array Pagesssss

<div>PASSED</div> <div>DURATION - 7.967 s</div>	<div></div>	<div>Steps</div> <div>Total - 11</div> <div>Pass - 11</div> <div>Fail - 0</div> <div>Skip - 0</div>	<div></div>
<div>/ 6:38:25.522 PM // 6:38:33.489 PM /</div>			
<div>Array Page Feature</div>			
<div>@Smoke</div>			

#	Step / Hook Details	Status	Duration				
1	Given User is logged in to the application	PASSED	2.547 s				
	<table><tr><td>username</td><td>password</td></tr><tr><td>SirishaSA</td><td>Success4you!</td></tr></table>			username	password	SirishaSA	Success4you!
	username			password			
SirishaSA	Success4you!						
2	Given User is on Home Page	PASSED	0.005 s				
3	When User Clicks on the Get Started button under Array Section	PASSED	0.878 s				
4	Then Array Page opens up	PASSED	0.006 s				
5	When User clicks on Arrays Using List button	PASSED	0.647 s				
6	Then User should be redirected to Arrays Using List page	PASSED	0.006 s				
7	When User clicks on Try Here button	PASSED	2.471 s				
8	Then User should be redirected to next page	PASSED	0.010 s				
9	When User enters the text in the TextBox "print(Hello)"	PASSED	0.145 s				
10	And Clicks on the Run button	PASSED	0.035 s				
11	Then Result is displayed on the console	PASSED	0.016 s				

dsAlgoProject_Register

<div>PASSED</div>	<div>DURATION - 15.902 s</div>	<div>Scenarios</div> <div>Total - 5</div> <div>Pass - 5</div> <div>Fail - 0</div> <div>Skip - 0</div>	<div></div>	<div>Steps</div> <div>Total - 27</div> <div>Pass - 27</div> <div>Fail - 0</div> <div>Skip - 0</div>	<div></div>
<div>/ 6:38:33.496 PM // 6:38:49.398 PM /</div>					

Register

PASSED	DURATION - 3.257 s		Steps Total - 3 Pass - 3 Fail - 0 Skip - 0	
/ 6:38:33.496 PM // 6:38:36.753 PM /				
dsAlgoProject_Register				
@tag @tag1				

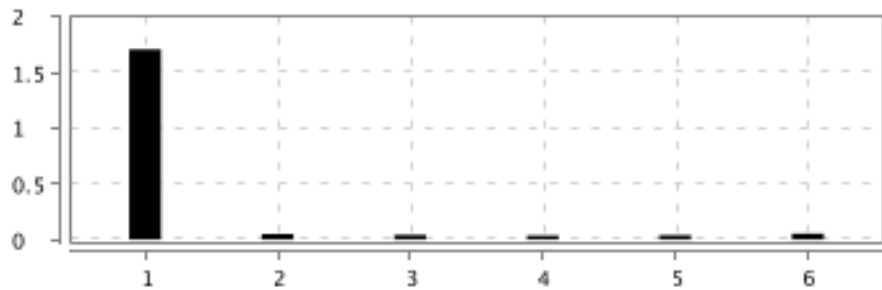

#	Step / Hook Details	Status	Duration
1	Given The user opens Register Page	PASSED	1.760 s
2	When The user clicks "Register" button with all fields empty	PASSED	0.336 s
3	Then It should display an error "Please fill out this field" below Username textbox	PASSED	0.054 s

Check register is not successful with just username credentials entered

PASSED	DURATION - 2.805 s		Steps Total - 5 Pass - 5 Fail - 0 Skip - 0	
/ 6:38:36.757 PM // 6:38:39.562 PM /				
dsAlgoProject_Register				
@tag @tag2				

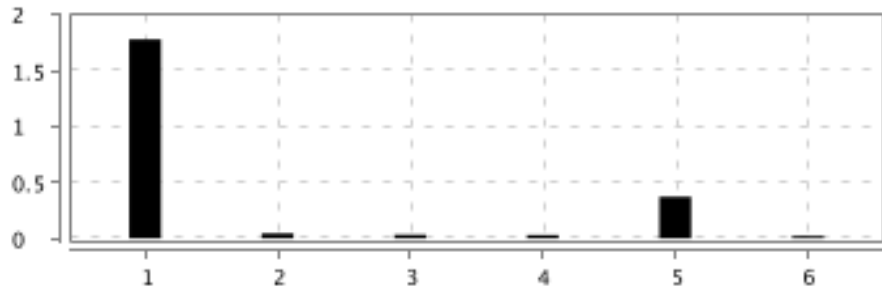

#	Step / Hook Details	Status	Duration
1	Given The user opens Register Page	PASSED	1.532 s
2	When User enters Username "kanchana06"	PASSED	0.046 s
3	And User leaves the password textbox blank	PASSED	0.029 s
4	And User clicks on the Register button	PASSED	0.030 s
5	Then It should display an error "Please fill out this field" below password textbox	PASSED	0.039 s

Check register is not successful with Username and password credentials entered

<div>PASSED</div>	<div>DURATION - 3.080 s</div>	<div></div>	<div>Steps</div> <div>Total - 6</div> <div>Pass - 6</div> <div>Fail - 0</div> <div>Skip - 0</div>	<div></div>
<div>/ 6:38:39.566 PM // 6:38:42.646 PM /</div>				
<div>dsAlgoProject_Register</div>				
<div>@tag3 @tag</div>				

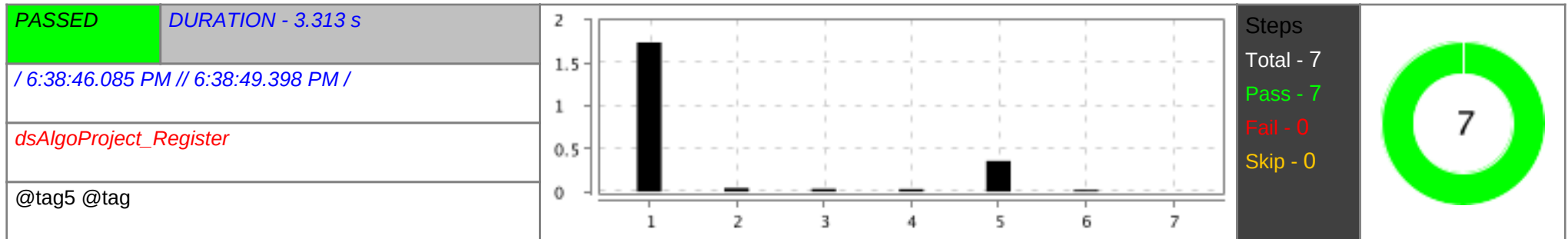
#	Step / Hook Details	Status	Duration
1	Given The user opens Register Page	PASSED	1.709 s
2	When User enters Username "kanchana06"	PASSED	0.049 s
3	And User enters the password "Success4you!"	PASSED	0.042 s
4	And leaves the password confirmation textbox blank	PASSED	0.035 s
5	And User Clicks on the Register button	PASSED	0.038 s
6	Then It should display an error "Please fill out this field" below password confirmation textbox	PASSED	0.052 s

Check register is not successful with mismatch password and password confirmation credentials entered

<div>PASSED</div>	<div>DURATION - 3.432 s</div>	<div></div>	<div>Steps</div> <div>Total - 6</div> <div>Pass - 6</div> <div>Fail - 0</div> <div>Skip - 0</div>	<div></div>
/ 6:38:42.650 PM // 6:38:46.082 PM /				
dsAlgoProject_Register				
@tag4 @tag				

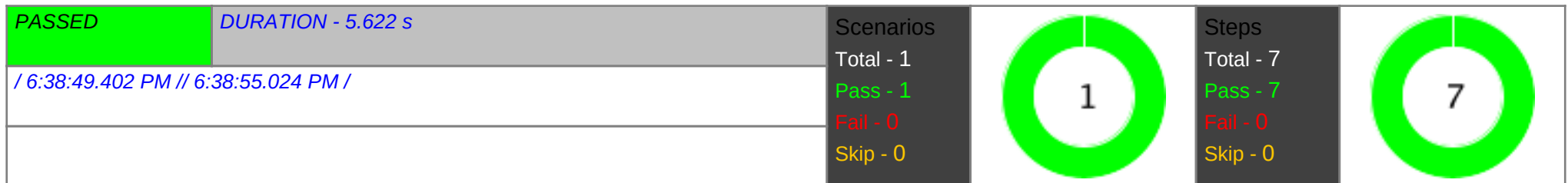
#	Step / Hook Details	Status	Duration
1	Given The user opens Register Page	PASSED	1.782 s
2	When User enters Username "kanchana06"	PASSED	0.045 s
3	And User enters the password "Success4you!"	PASSED	0.032 s
4	And enters differnt value in the password confirmation textbox "Successnot4you"	PASSED	0.029 s
5	And User Clicks on the Register button	PASSED	0.372 s
6	Then It should display an error "password mismatch"	PASSED	0.021 s

User enters valid Username, Password and Password Confirmation and clicks on the register button then account should be created

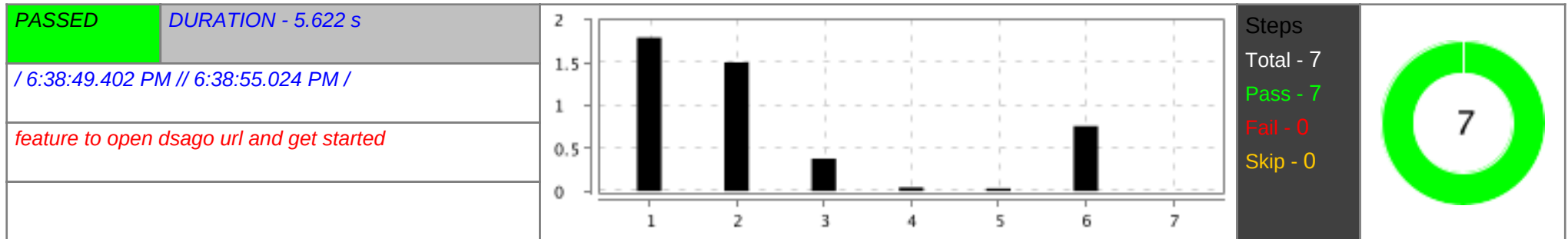


#	Step / Hook Details	Status	Duration
1	Given The user opens Register Page	PASSED	1.738 s
2	When User enters Username "kanchana06"	PASSED	0.042 s
3	And User enters the password "Kanchu#123"	PASSED	0.031 s
4	And enters differnt value in the password confirmation textbox "Success4you!"	PASSED	0.028 s
5	And User Clicks on the Register button	PASSED	0.358 s
6	And Account should be created with the specified username and password	PASSED	0.022 s
7	Then User should be logged in with the specified username	PASSED	0.000 s

feature to open dsago url and get started



validate dsalgo url



#	Step / Hook Details	Status	Duration
1	Given Browser is open	PASSED	1.796 s
2	When user clicks on get started	PASSED	1.503 s
3	And when user enters signin button	PASSED	0.378 s
4	And user enter credentials username as "kanchana06"	PASSED	0.041 s
5	And user left password box empty "Kanchu#123"	PASSED	0.029 s
6	And user click login button	PASSED	0.761 s
7	Then it should display message	PASSED	0.001 s