

Outlet Location Type

All

Outlet Type

All

Item Type

All

**\$1.2M**  
TOTAL SALES



**\$141**  
AVG SALES



**3.92**  
AVG RATING



**8523**  
NO OF ITEMS



Total Sales

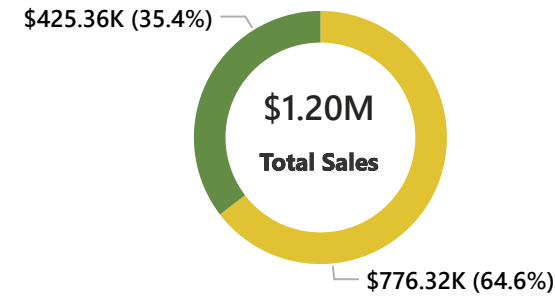
Avg Sales

Avg Rating

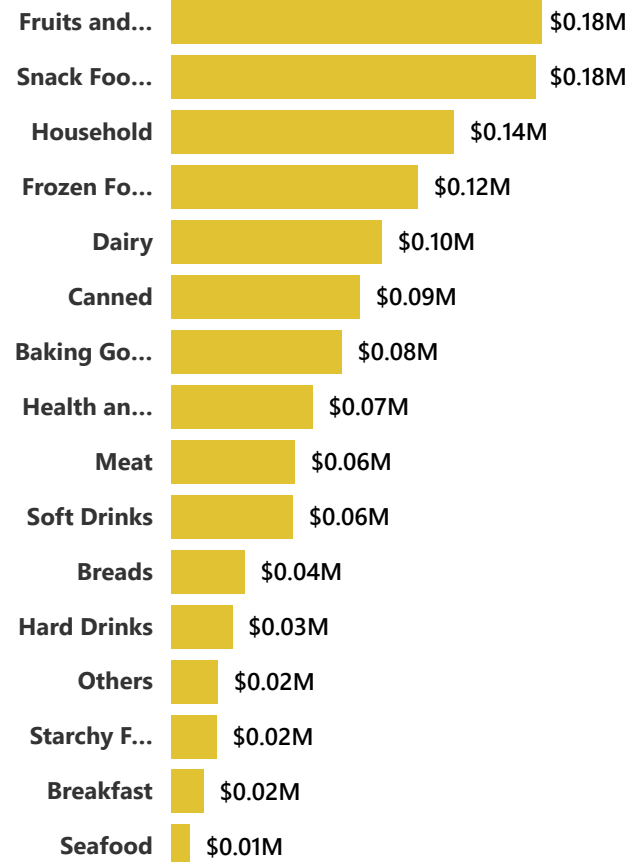
No of Items

Total Sales by Item Fat Content

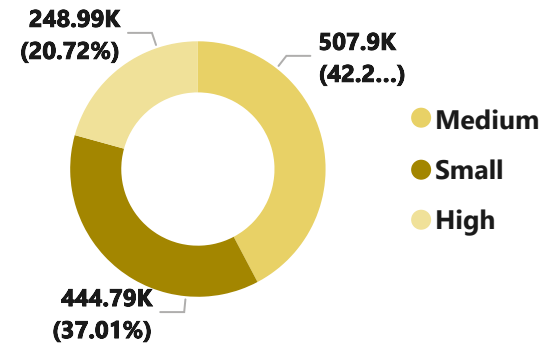
Low Fat Regular



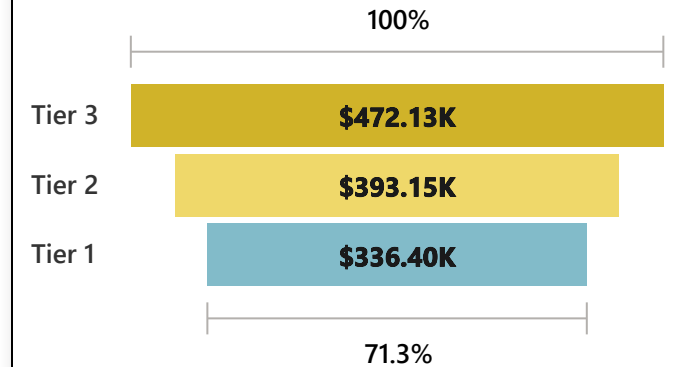
Total Sales by Item Type



Outlet Size

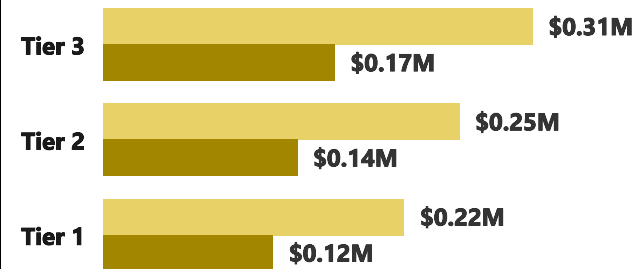


Outlet Location Type

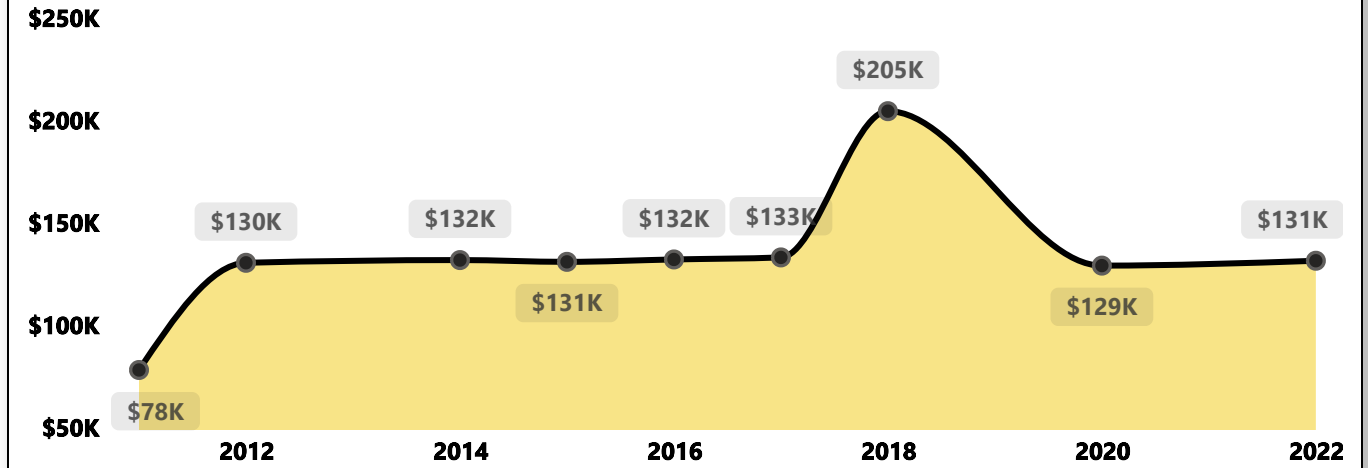


Fat By Outlet

Low Fat Regular



Outlet Establishment Year



| Outlet Type       | Total Sales    | Avg Rating | Avg Sales | No Of Items |
|-------------------|----------------|------------|-----------|-------------|
| Supermarket Type3 | \$1,30,714.67  | 3.91       | \$139.80  | 935         |
| Supermarket Type1 | \$7,87,549.89  | 3.92       | \$141.21  | 5577        |
| Grocery Store     | \$1,51,939.15  | 3.93       | \$140.29  | 1083        |
| Supermarket Type2 | \$1,31,477.78  | 3.93       | \$141.68  | 928         |
| Total             | \$12,01,681.49 | 3.92       | \$140.99  | 8523        |