

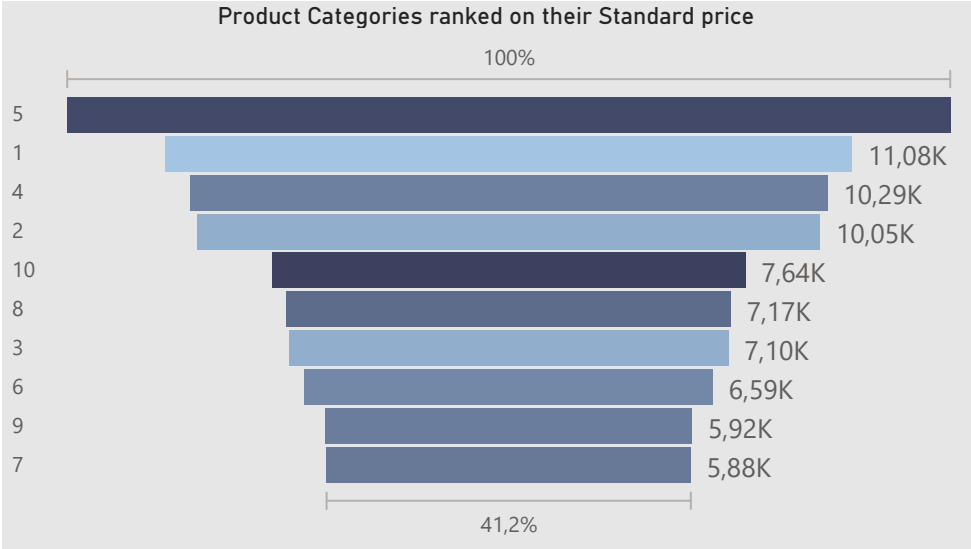
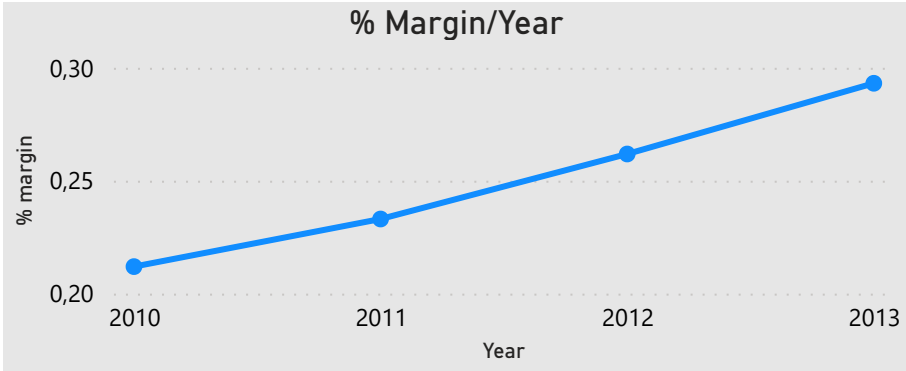
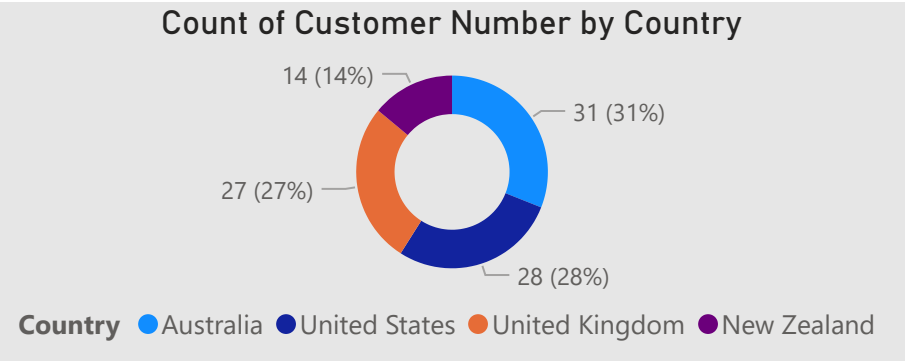


# Sales Report

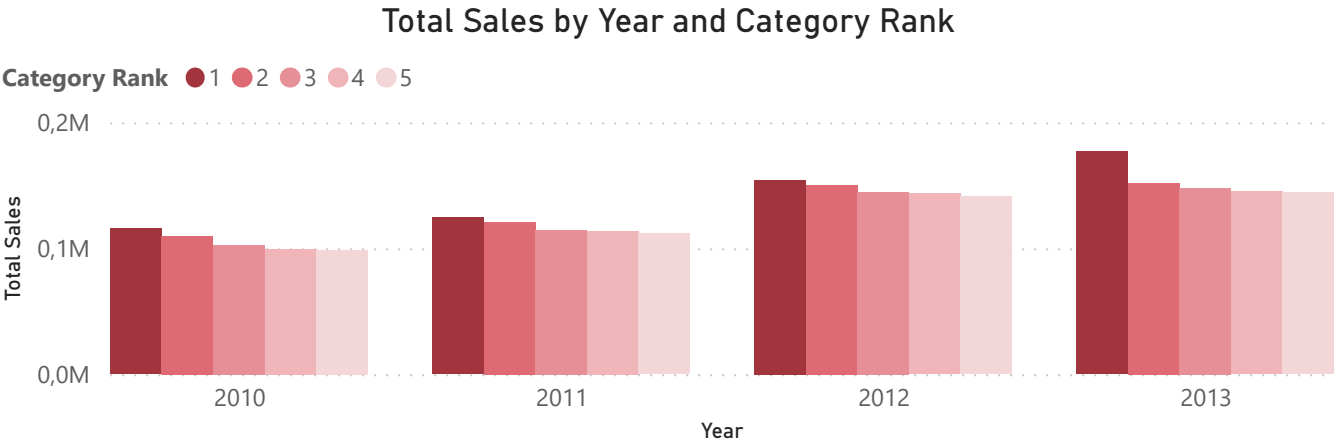
100	196,11M	44,06K	9,02M	100	214,90
No. of Products	Budget	Gross margin	variance	No. of Customers	Avg. of Standard price

Year	Invoice amount	%sales/year
2013	54.656.649,90	0,29
2012	48.915.916,63	0,26
2011	43.660.175,09	0,23
2010	39.860.646,00	0,21
Total	187.093.387,63	1,00

Top 10 Products	Total Sales
102	4.593.359,36
140	6.657.603,07
148	3.951.458,95
157	6.838.622,87
166	7.363.965,58
173	7.440.718,78
184	6.201.999,70
217	5.706.096,00
250	4.572.148,38
254	4.063.279,72
Total	57.389.252,42



Top 10 Customer names	Total Sales	Region	Country
Auctor Velit Eget Incorporated	2.474.615,14	NI	New Zealand
Dictum Magna Institute	2.182.341,99	NS	Australia
Enim Inc.	2.399.366,63	QLD	Australia
Etiam Foundation	2.242.157,81	BDS	United Kingdom
Iaculis Nec Eleifend Foundation	2.361.499,09	QLD	Australia
Ligula Tortor Dictum Incorporated	2.372.653,10	BDS	United Kingdom
Nibh Aliquam Institute	2.239.706,92	LEC	United Kingdom
Nunc Quisque Limited	2.696.943,77	WA	Australia
Quis Massa Mauris Company	2.268.262,50	MN	United States
Risus Donec Egestas Corp.	2.402.358,03	VIC	Australia
Total	23.639.904,98		



Note: All the sales and budget values are in Australian Dollars (\$)