

A MINI PROJECT

“ONLINE FOOD SERVICES”

Under the guidance

Nitesh Kumar

Submitted by

Name =Kanishka

Registration no- 1 2218866

Section KOC-35

Technology used

→HTML

The Hyper Text Markup Language or HTML is the standard markup language for documents designed to be displayed in a web browser. It can be assisted by technologies such as Cascading Style Sheets (CSS) and scripting languages such as JavaScript. Web browsers receive HTML documents from a web server or from local storage and render the documents into multimedia web pages. HTML describes the structure of a web page semantically and originally included cues for the appearance of the document. HTML elements are the building blocks of HTML pages. With HTML constructs, images and other objects such as interactive forms may be embedded into the rendered page. HTML provides a means to create structured documents by denoting structural semantics for text such as headings, paragraphs, lists, links, quotes, and other items. HTML elements are delineated by tags, written using angle brackets. Tags such as `` and `<input>`. Other tags such as `<p>` surround and provide information about document text and may include other tags as sub-elements. Browsers do not display the HTML tags but use them to interpret the content of the page.

→CSS

Cascading Style Sheets (CSS) is a style sheet language used for describing the presentation of a document written in a markup language such as HTML or XML (including XML dialects such as SVG, MathML or XHTML). CSS is a cornerstone technology of the World Wide Web, alongside HTML and JavaScript. CSS is designed to enable the separation of content and presentation, including layout, colors, and fonts. This separation can improve content accessibility; provide more flexibility and control in the specification of presentation characteristics; enable multiple web pages to share formatting by specifying the relevant CSS in a separate .css file,

which reduces complexity and repetition in the structural content; and enable the .css file to be cached to improve the page load speed between the pages that share the file and its formatting

About Project

1.) Title of the project

Online food and pharma services
“ FRESH.SHOP”

2.) Objective of project

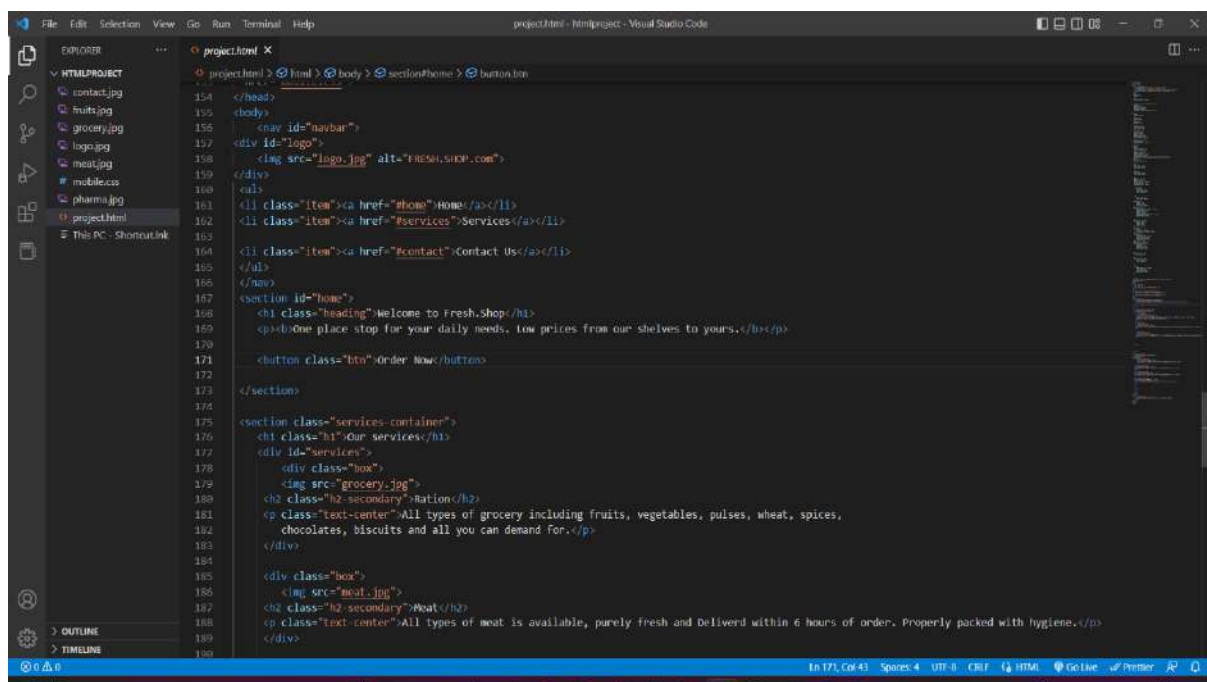
In this project we have to design a web page by using html and css . The project includes the detail of home, services that is provided by the fresh. shop, contact details, etc

3.) Briefly Description of project

We have used the languages like HTML, CSS

Some snapshots of codes in HTML

→HTML

A screenshot of the Visual Studio Code editor interface. The Explorer sidebar on the left shows a file tree for 'HTMLPROJECT' containing files like 'contact.jpg', 'fruits.jpg', 'grocery.jpg', 'logo.jpg', 'meat.jpg', 'mobile.css', 'pharma.jpg', and 'project.html'. The main editor area displays the code for 'project.html'. The code includes a navigation bar with links for Home, Services, and Contact Us. It also features a 'home' section with a heading, a paragraph, and an 'Order Now' button. A 'services-container' section follows, containing two boxes: one for 'Ration' with a 'grocery.jpg' image and text about grocery items, and another for 'Meat' with a 'meat.jpg' image and text about meat delivery. The code is line-numbered from 154 to 196. The status bar at the bottom indicates 'Ln 173, Col 43, Spaces: 4, UTF-8, CRLF, HTML, Go to Line, Primer, 3156'.

```
190
191
192
193
194
195
196
197
198
199
200
201
202
203
204
205
206
207
208
209
210
211
212
213
214
215
216
217
218
219
220
221
222
223
224
225
226
```

project.html

body

section#home

button.btn

```
<div class="box">
  
  <h2 class="h2-secondary">Pharma</h2>
  <p class="text-center">All types of Doctor prescribed medicines are available with 20 percent discount and fastest delivery </p>
</div>

</div>

</section>

<section id="contact">
  <h1 class="h1-primary">Contact Us</h1>
  <div id="contact-box">
    <form action="">
      <div class="form-group">
        <label for="name">Name: </label>
        <input type="text" name="name" id="name" placeholder="Enter your name">
      </div>

      <div class="form-group">
        <label for="email">Email: </label>
        <input type="email" name="name" id="email" placeholder="Enter your email">
      </div>

      <div class="form-group">
        <label for="phone">Phone Number: </label>
        <input type="phone" name="name" id="phone" placeholder="Enter your phone">
      </div>
```

```
213
214
215
216
217
218
219
220
221
222
223
224
225
226
227
228
229
230
231
232
233
234
235
236
237
238
239
240
241
242
243
244
245
246
247
```

project.html

body

section#home

button.btn

```
<div class="form-group">
  <label for="name">Name: </label>
  <input type="text" name="name" id="name" placeholder="Enter your name">
</div>

<div class="form-group">
  <label for="email">Email: </label>
  <input type="email" name="name" id="email" placeholder="Enter your email">
</div>

<div class="form-group">
  <label for="phone">Phone Number: </label>
  <input type="phone" name="name" id="phone" placeholder="Enter your phone">
</div>

<div class="form-group">
  <label for="message">Message: </label>
  <textarea name="message" id="message" cols="30" rows="10"></textarea>
</div>

</div>

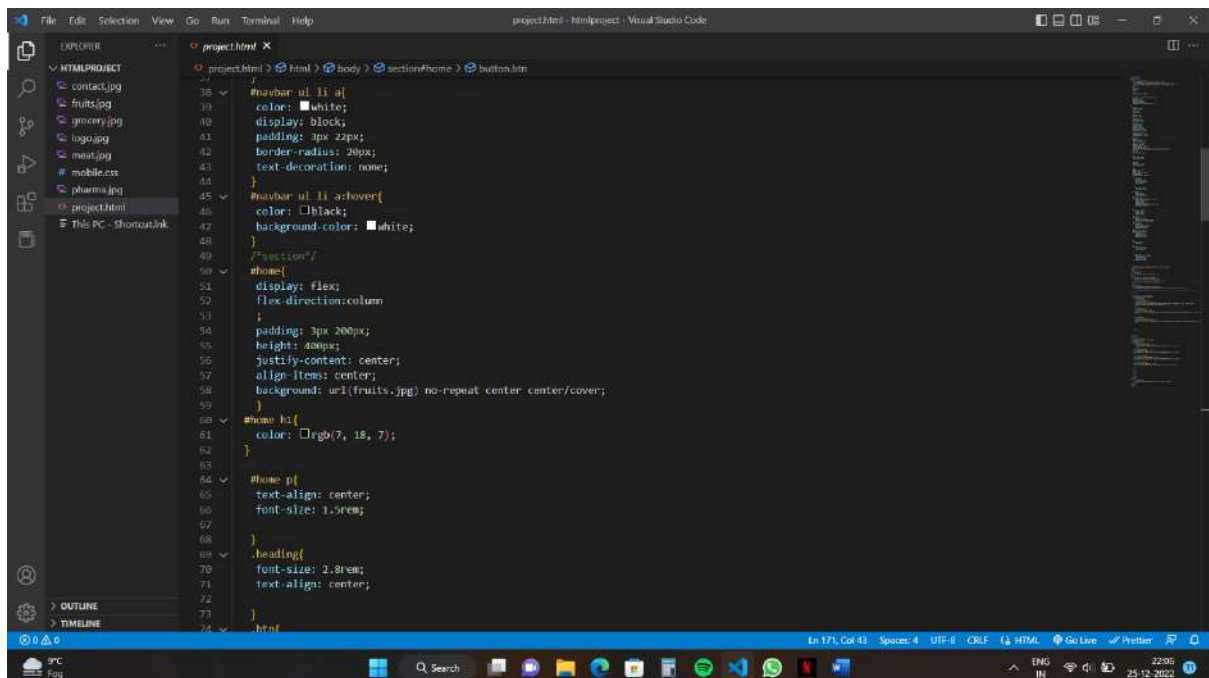
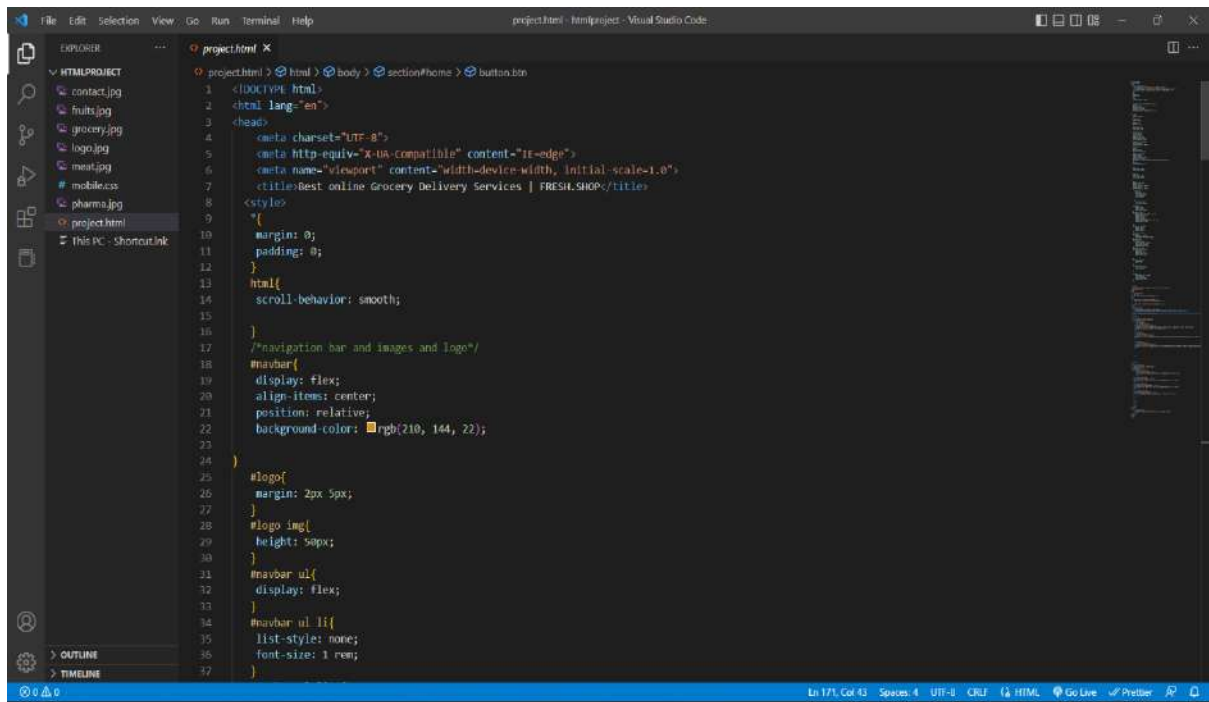
</form>

</div>

</section>

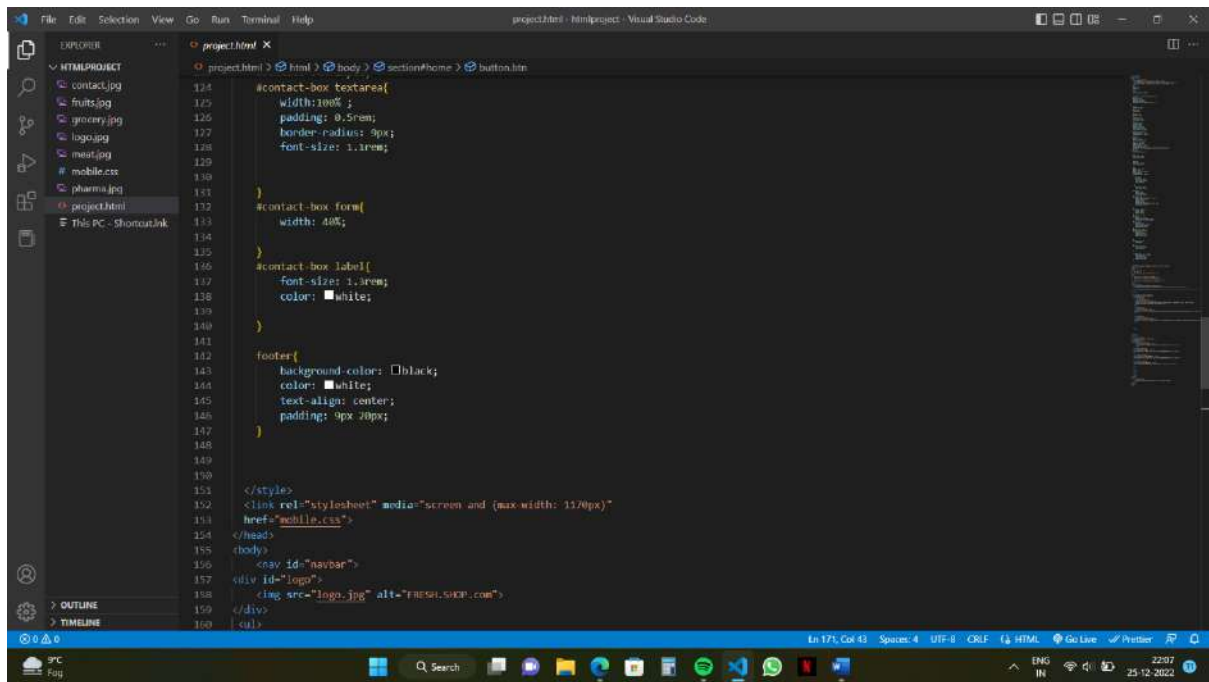
<footer>
  <div class="center">
    Copyright &copy; www.fresh.shop.com. All rights reserved!
  </div>
</footer>
</body>
</html>
```

→CSS (FOR LAPTOP)

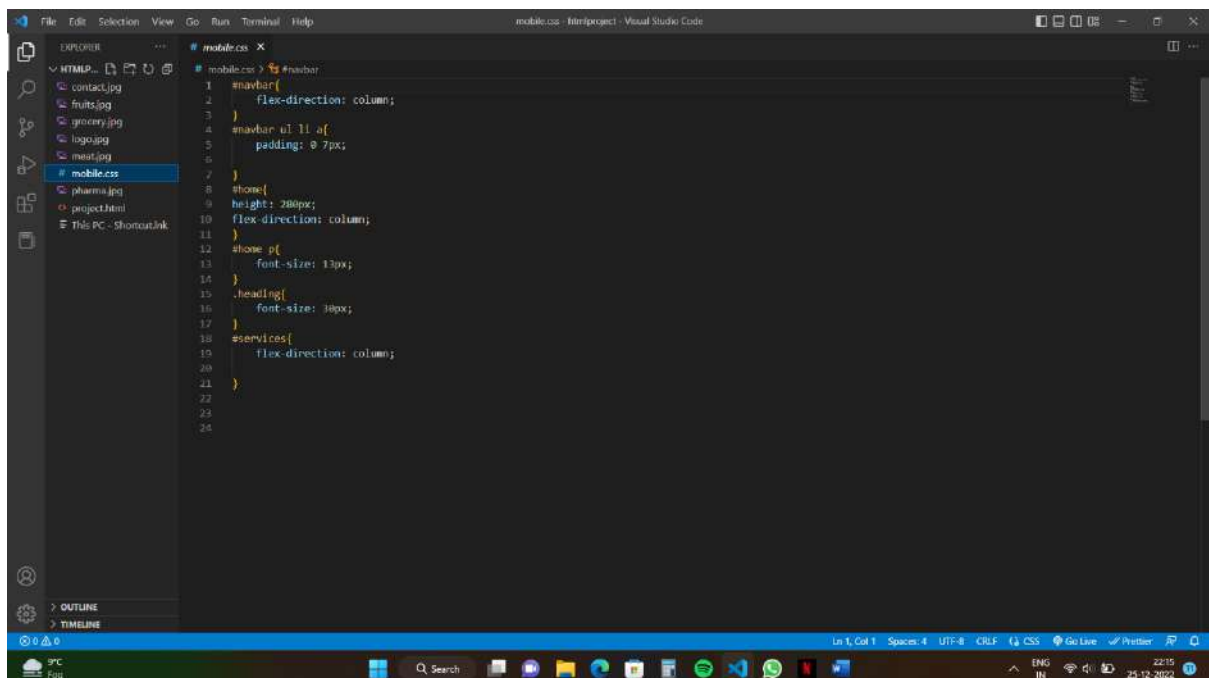


```
71 text-align: center;
72
73 }
74
75 .btn{
76 padding: 6px 20px;
77 margin: 17px;
78 border: 2px solid #white;
79 color: #white;
80 background-color: #green;
81 }
82
83 /*services*/
84 .h1-primary{
85 font-size: 2rem;
86 text-align: center;
87 color: #white;
88 }
89
90 h1{
91 font-size: 2rem;
92 text-align: center;
93 }
94
95 #services{
96 margin: 34px;
97 display: flex;
98 text-align: center;
99 }
100
101 #services .box{
102 border: 2px solid #rgb(7, 133, 7);
103 border-radius: 4px;
104 padding: 34px;
105 margin: 3px 6px;
106 background-color: #rgb(221, 228, 221);
107 margin-bottom: 20px;
108 }
109
110 }
```

```
104
105
106
107 #services .box img{
108 height: 100px;
109 margin: auto;
110 display: block;
111 }
112
113 /* Contact Section */
114 #contact{
115 position: relative;
116 background: url(contact.jpg);
117 }
118
119 #contact-box{
120 display: flex;
121 justify-content: center;
122 align-items: center;
123 padding-bottom: 34px;
124 }
125
126 #contact-box input,
127 #contact-box textarea{
128 width: 100%;
129 padding: 0.5rem;
130 border-radius: 4px;
131 font-size: 1.1rem;
132 }
133
134 #contact-box form{
135 width: 40%;
136 }
137
138 #contact-box label{
139 font-size: 1.1rem;
140 color: #white;
141 }
```



CSS used for smartphone



- Images used

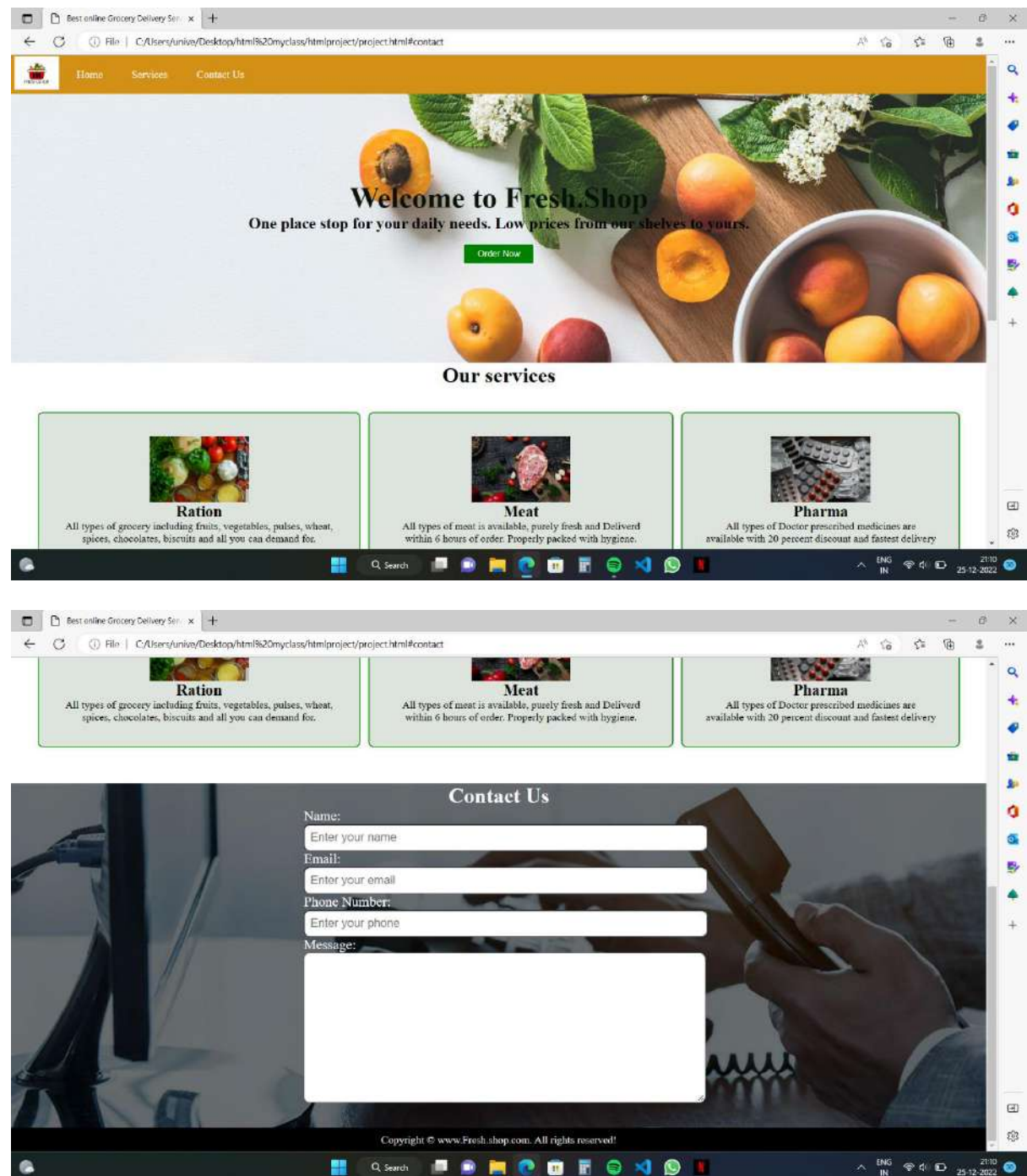




FRESH.SHOP



- How the website looks like



THANK YOU !