

SRPCE

2022-2025



NAME - A.Kannimuthu

DEPARTMENT-CSE

ROLL-NO - 39


SUBJECT - cloud Application Development


REG-NO - 422021104304

SEMESTER- 5



IBM Cloud Big Data

 Write a introduction and module for big data analysis with IBM cloud and sample program

 Introduction:

Big data analysis is a critical component of modern business intelligence and decision-making processes. With the exponential growth of data in recent years, organizations are turning to cloud computing platforms like IBM Cloud to harness the power of big data. IBM Cloud provides a robust ecosystem of tools and services for storing, processing, and analyzing vast amounts of data efficiently and cost-effectively. In this module, we will explore the fundamentals of big data analysis with IBM Cloud and provide a sample program to demonstrate its practical application.

Module: Big Data Analysis with IBM Cloud

Module 1: Introduction to Big Data Analysis with IBM Cloud

In this module, we will provide an overview of big data analysis and introduce IBM Cloud as a powerful platform for handling large datasets. We will cover the following topics:

- What is Big Data and why is it important?
- Introduction to IBM Cloud and its capabilities for big data analysis.
- Key concepts in big data analysis, including data storage, processing, and analytics.
- The benefits of using IBM Cloud for big data analysis.

Module 2: Getting Started with IBM Cloud for Big Data

This module will guide you through the process of setting up an IBM Cloud account and accessing the necessary services for big data analysis. Topics covered include:

- Creating an IBM Cloud account.
- Navigating the IBM Cloud dashboard.
- Provisioning cloud services for data storage and analytics.

- Configuring security and access controls for your data.

Module 3: Data Ingestion and Storage

In this module, you will learn how to ingest and store large volumes of data on IBM Cloud.

Topics include:

- Different methods for data ingestion, such as batch and real-time data.
- Choosing the appropriate data storage services (e.g., IBM Cloud Object Storage, Databases).
- Data security and compliance considerations.

Module 4: Data Processing and Transformation

This module will cover the tools and services available on IBM Cloud for data processing and transformation. Topics include:

- Using Apache Spark and IBM Watson Studio for data processing.
- Data transformation and cleaning techniques.
- Managing data pipelines and workflows.

Module 5: Data Analytics and Machine Learning

Here, we will explore the capabilities of IBM Cloud for data analytics and machine learning.

Topics include:

- Building and deploying analytics models with Watson Machine Learning.
- Running SQL queries and data exploration.
- Visualizing data with IBM Cognos Analytics.

Module 6: Sample Program - Sentiment Analysis on Social Media Data


In this hands-on module, you will create a sample program to perform sentiment analysis on social media data using IBM Cloud services. You will:

- Collect social media data from various sources.
- Preprocess and clean the data.
- Use a machine learning model to perform sentiment analysis.
- Visualize the sentiment analysis results.

By the end of this module, you will have a practical understanding of how to leverage IBM Cloud for big data analysis and have a sample program to jumpstart your own big data projects.

Sample Program:

python

 Copy code

```

# Sample Python program for Sentiment Analysis using IBM Watson Na
from ibm_watson import NaturalLanguageUnderstandingV1
from ibm_watson.natural_language_understanding_v1 import Features,
import json

# Configure the IBM Watson Natural Language Understanding service
service = NaturalLanguageUnderstandingV1(
    version='your_api_version',
    iam_apikey='your_api_key',
    url='your_service_url'
)

# Analyze sentiment of a text
text = "IBM Cloud offers powerful tools for big data analysis. It's
response = service.analyze(
    text=text,
    features=Features(sentiment=SentimentOptions())
)

# Display the sentiment analysis results
print("Text: ", text)
print("Sentiment: ", response.result['sentiment']['document']['lab

```

This sample program showcases how to use IBM Watson services for sentiment analysis.

You can adapt this code to analyze sentiments in your own big data projects.

Note: Make sure to replace 'your_api_version', 'your_api_key', and 'your_service_url' with your actual IBM Watson service credentials.

This module and sample program provide a starting point for your journey into big data analysis with IBM Cloud. You can further explore and expand your skills and projects based on the foundational knowledge gained in this module.