

CREDIT CARD TRANSACTION REPORT

Revenue

55.3M

Total Interest

7.8M

Amount

44.5M

Count

655.7K

Card_Category	Sum of Revenue	Sum of Total_Trans_Amt	Sum of Interest_Earned
Blue	4,61,39,397.74	36957875	6495888
Silver	55,86,332.28	4586746	812081
Gold	24,54,072.16	2024078	373784
Platinum	11,35,608.05	953314	161629
Total	5,53,15,410.23	44522013	7843382

Q4

Q3

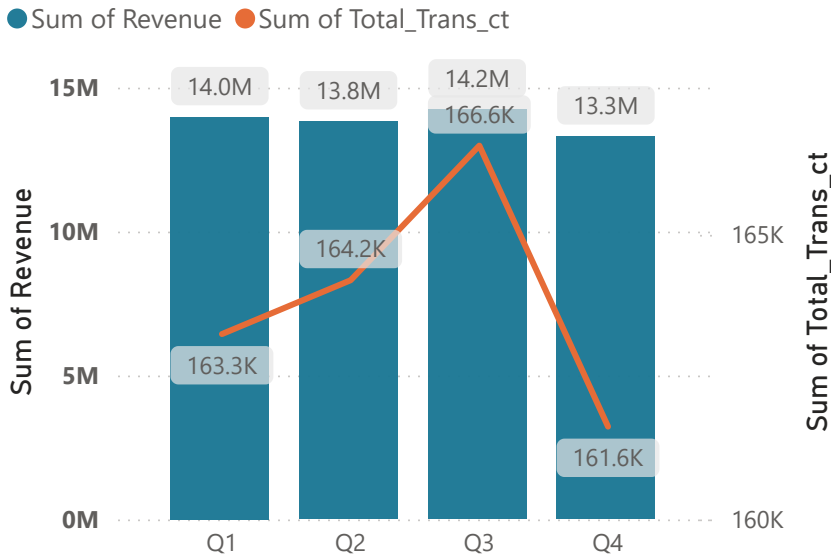
Q2

Q1

Week_Start_Date

All

QTR Revenue and Sum of Total_Trans_ct by Qtr



F

M

Silver

Blue

Gold

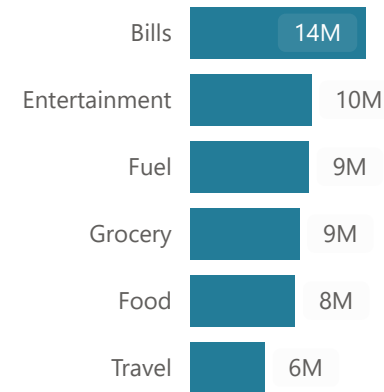
Platinum

Med

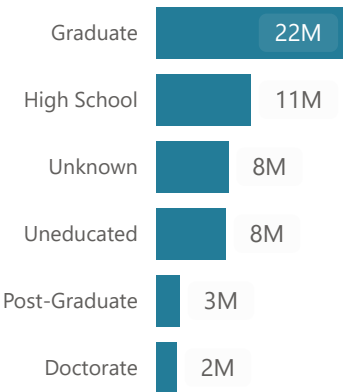
Low

High

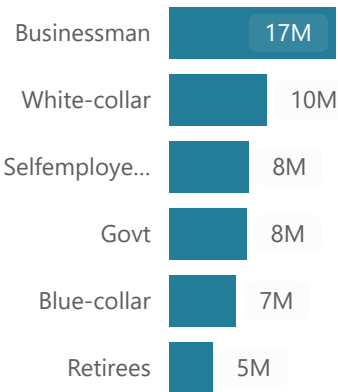
Revenue by Expenditure



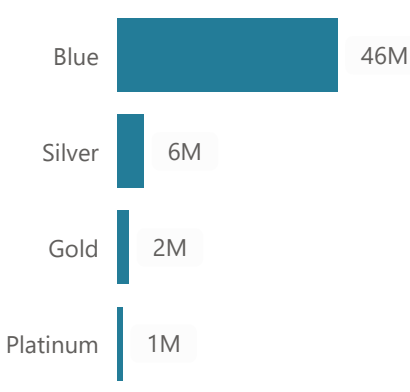
Revenue by Education Type



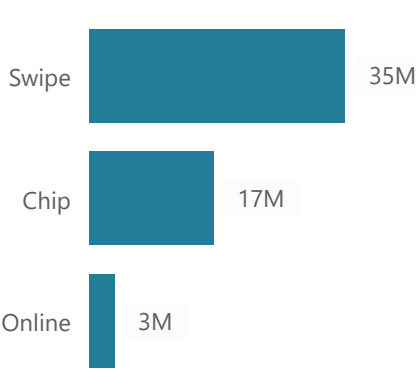
Revenue by Job Type



Revenue by Card Category



Revenue by Use ChipType



CREDIT CARD CUSTOMER REPORT

Revenue

55.3M

Total Interest

7.8M

Income

575.9M

CSS

3.19

Q4

Q3

Q2

Q1

Week_Start_Date

All

M

30M

F

25M

Swipe

Online

Chip

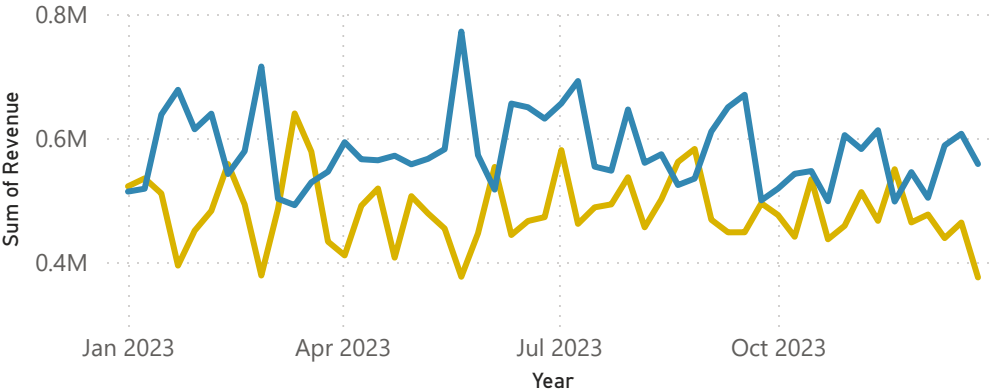
Silver

Blue

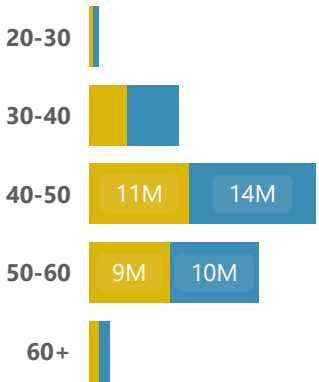
Gold

Platinum

Revenue by Week

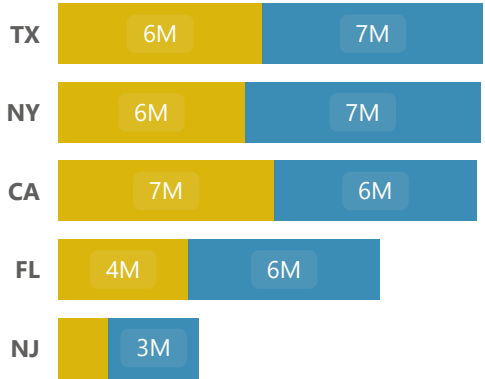


Revenue by Age Group

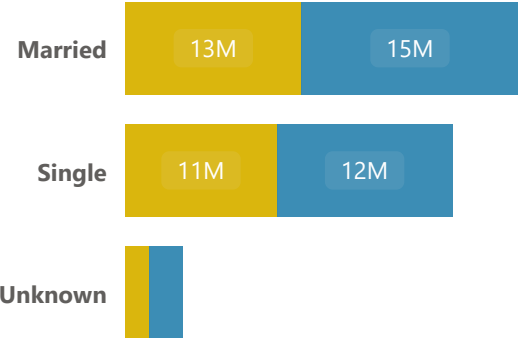


Customer_Job	Sum of Revenue	Sum of Interest_Earned	Sum of Income
Blue-collar	69,04,278.57	952801	72262158
Businessman	1,73,87,832.31	2539390	186959919
Govt	81,11,701.37	1160016	88773989
Retirees	45,35,184.24	630359	48675030
Selfemployeed	82,61,757.81	1119742	75313288
White-collar	1,01,14,655.93	1441074	103930055
Total	5,53,15,410.23	7843382	575914439

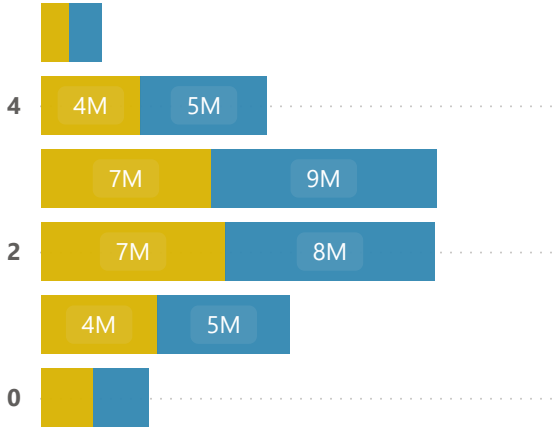
Revenue Top 5 States



Revenue by Marital Status



Revenue by Dependent Count



Revenue by Income Group

