

# HR ANALYTICS DASHBOARD

Department

Human  
Resources

Research &  
Development

Sales

Employee Count

1473

Attrition

237

Avg Years

7.00

Attrition Rate

16%

Avg Age

37

Avg Income (Month)

6.5K

Attrition by Age

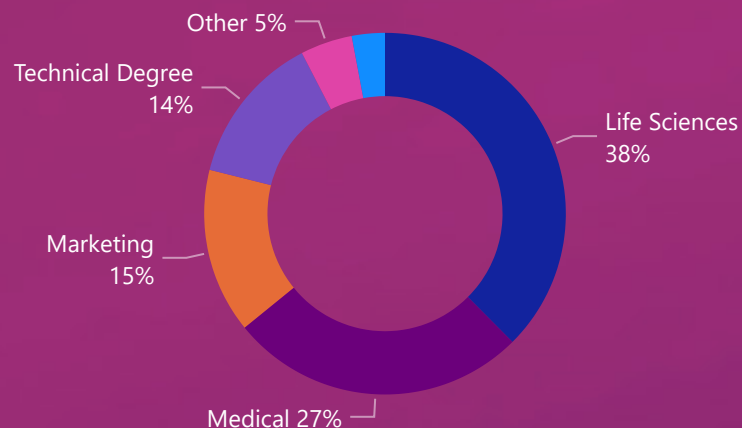
Male

140

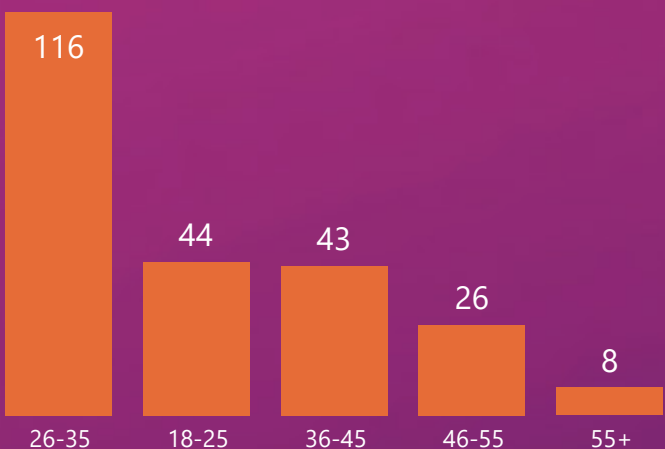
Female

79

Attrition by Education




Attrition by Age



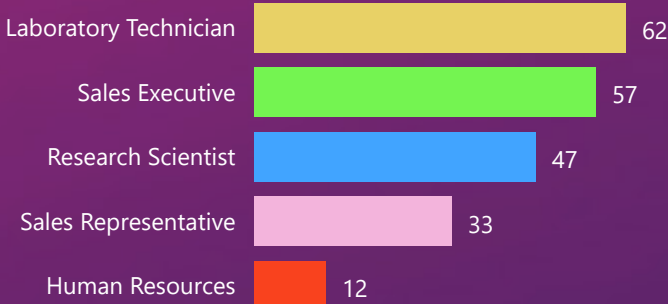
JobRole

	1	2	3	4	Total
Healthcare Representative	2	2	1	4	9
Human Resources	5	2	3	2	12
Laboratory Technician	20	8	21	13	62
Manager	1	2	1	1	5
Manufacturing Director	2	2	4	2	10
Research Director	0	1	1	0	2
Research Scientist	13	10	15	9	47
Sales Executive	16	9	18	14	57
Sales Representative	7	10	9	7	33
Total	66	46	73	52	237

Attrition by Salary Slab



Attrition by Job Roles



Attrition by Years at Company

