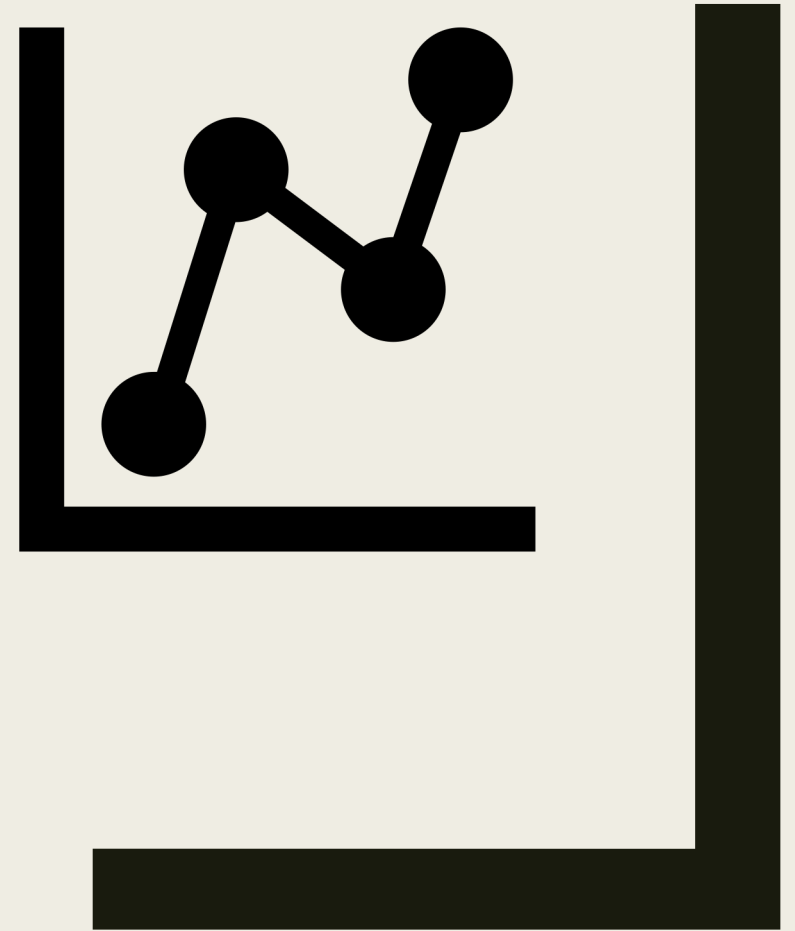


KINGS COUNTY HOUSE SALES PREDICTION

BY KANWAL ARORA
APRIL 2020




FACTORS AFFECTING SALES PRICE



- | | | |
|-------------------------------|--|---|
| 1. Number of bedrooms | grading system | a basement |
| 2. Number of bathrooms | 9. Square footage of home excluding basement | 14. Square footage of home after renovation |
| 3. Square footage of the home | 10. Square footage of the basement | 15. Whether or not the home was viewed |
| 4. Square footage of the lot | 11. Year built | 16. Square footage of lot after renovation |
| 5. Number of floors | 12. Condition of home | |
| 6. Has waterfront view | 13. Whether or not the home has | |
| 7. Number of times viewed | | |
| 8. Grade of home based on KC | | |

METHODOLOGY

OSEMN MODEL



OSEMN MODEL



Obtain

- From different location or file



Scrub

- Filtering lines
- Extracting columns
- Handling missing values



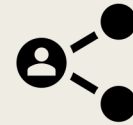
Explore

- Understanding the data
- Deriving Statistics



Model

- Clustering
- Classification
- Regression



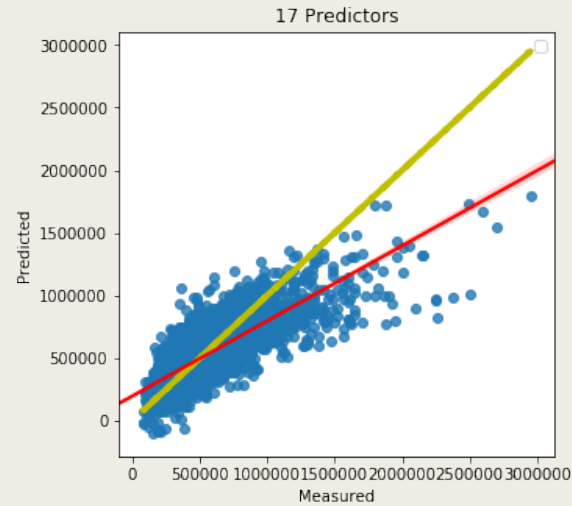
interpret

- Drawing conclusions from data
- Evaluating meaning of results
- Communicating results

MODEL RESULT

R-Squared
0.620655

% Difference
MSE(Test vs
Train)
-0.943803



	Predictor	Coefficient(log)	Coefficient	Contribution(%)
5	waterfront	0.400170	2.512872	12.661660
8	grade	0.192811	1.558873	7.854728
14	basement	0.082538	1.209310	6.093378
4	floors	0.078084	1.196973	6.031212
1	bathrooms	0.067054	1.166954	5.879954
15	age	0.064526	1.160182	5.845833
7	condition	0.050389	1.123023	5.658600
16	viewed	0.043601	1.105606	5.570842
6	view	0.029136	1.069390	5.388360
2	sqft_living	0.012926	1.030210	5.190940
9	sqft_above	0.004070	1.009416	5.086166
12	sqft_living15	0.000150	1.000345	5.040462
11	yr_renovated	0.000032	1.000074	5.039095
10	sqft_basement	0.000011	1.000026	5.038851
0	bedrooms	-0.034403	0.923841	4.654980
3	sqft_lot	-0.041172	0.909553	4.582984
13	sqft_lot15	-0.060652	0.869656	4.381955

CONCLUSION

MAXIMIZE SALE PRICE

1. Focus more on homes with waterfront view, a high housing grade given by Kings County, and having or adding basement.
2. Focus less on size of basement, number of bedrooms and size of lot.



THANK YOU

