



Tata open  
3.28M

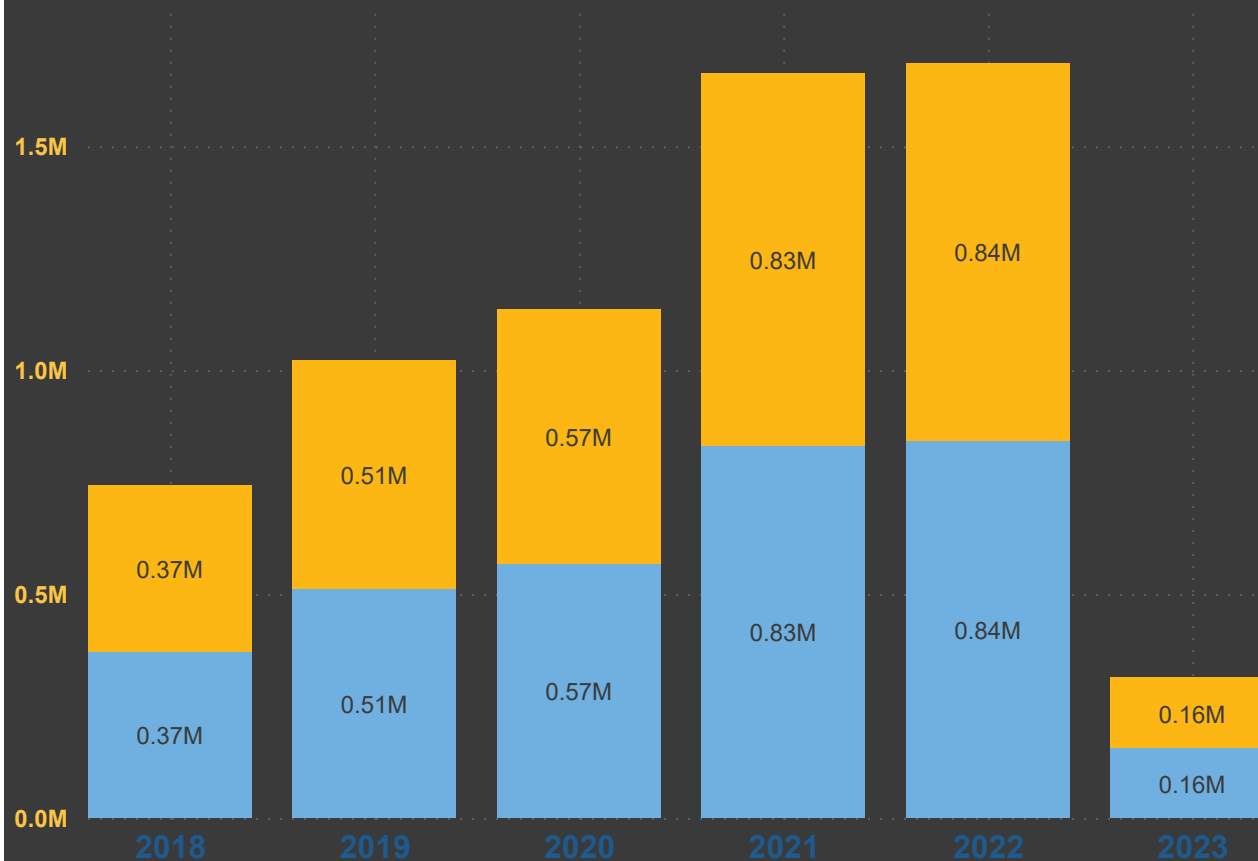
Tata close  
3.28M

Tata High  
3.32M

Tata Low  
3.25M

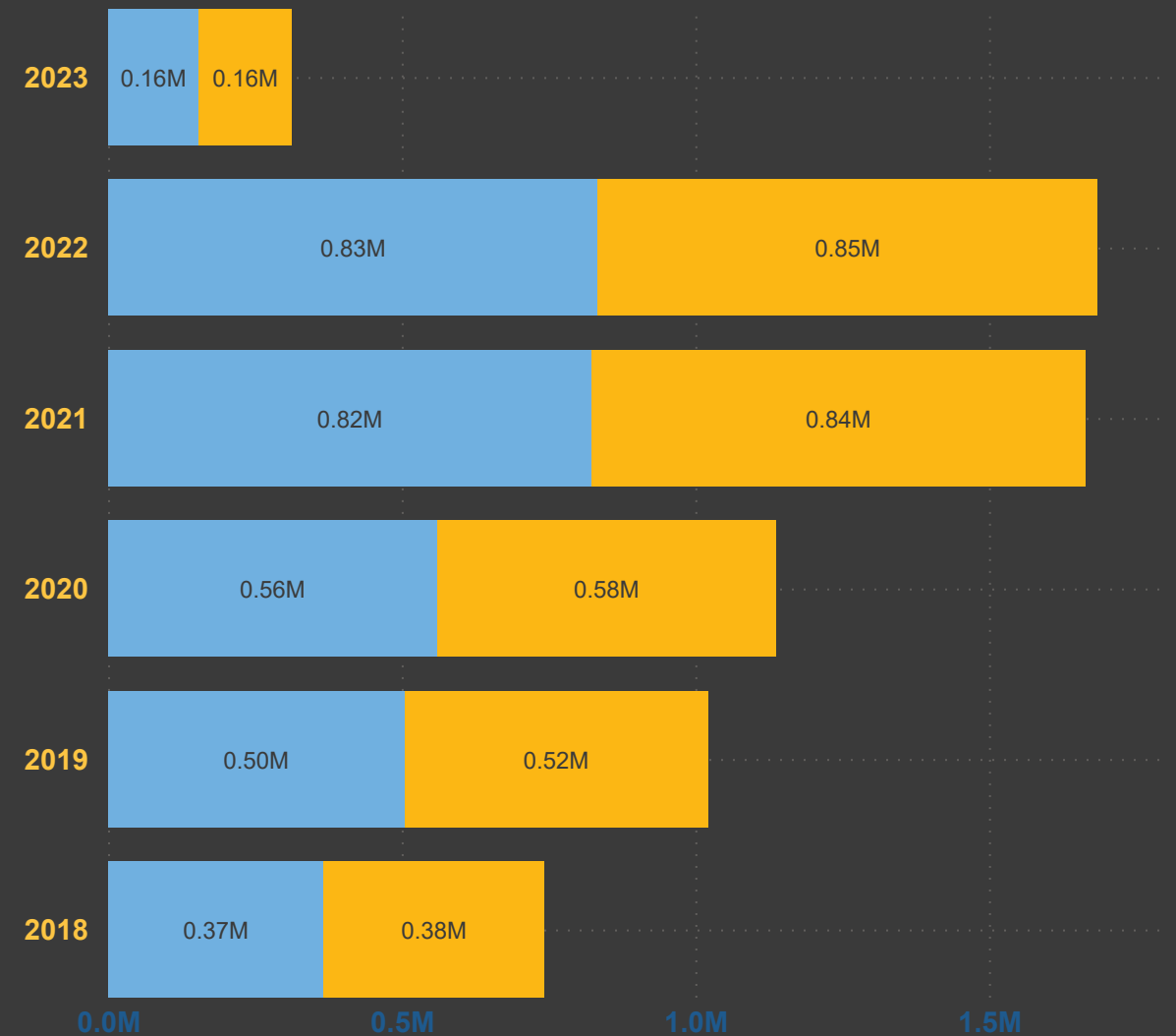
### Tata consultancy market summary

● Sum of Tata Open ● Sum of Tata Close

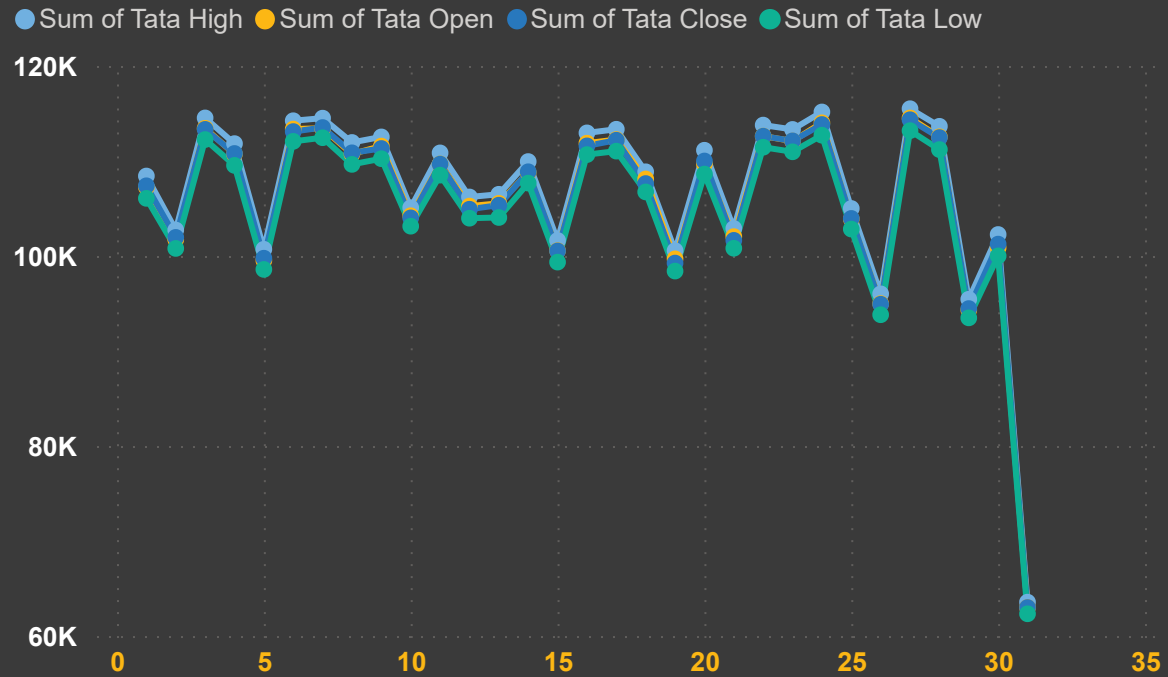


### Tata consultancy market summary

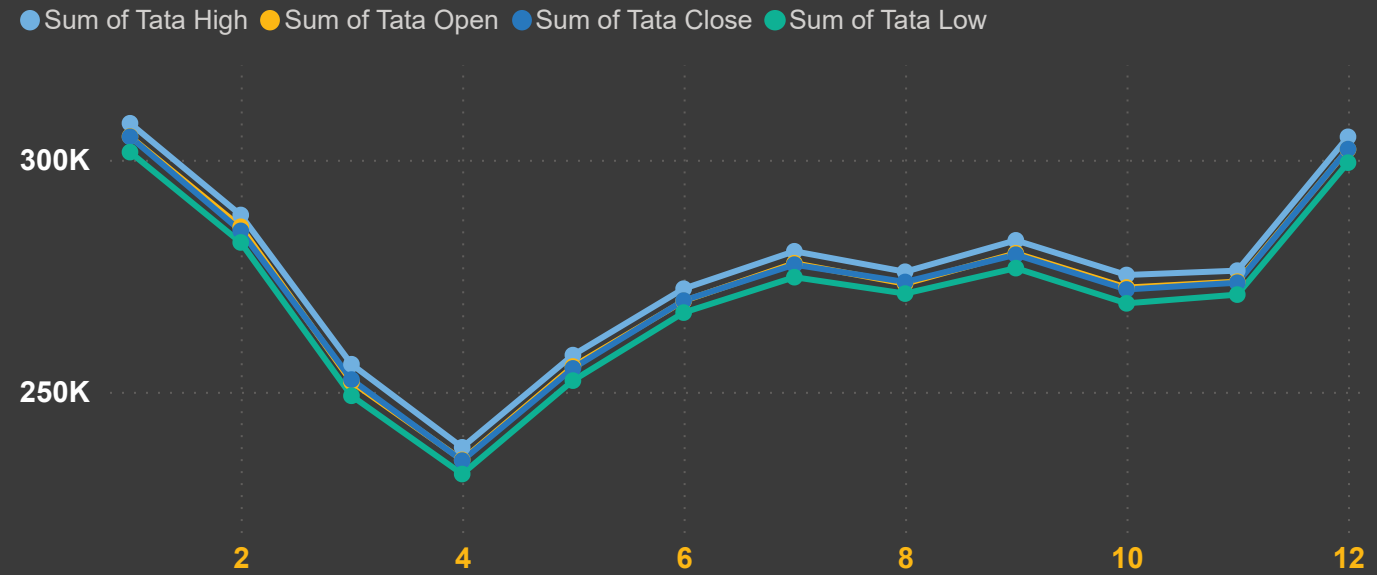
● Sum of Tata Low ● Sum of Tata High



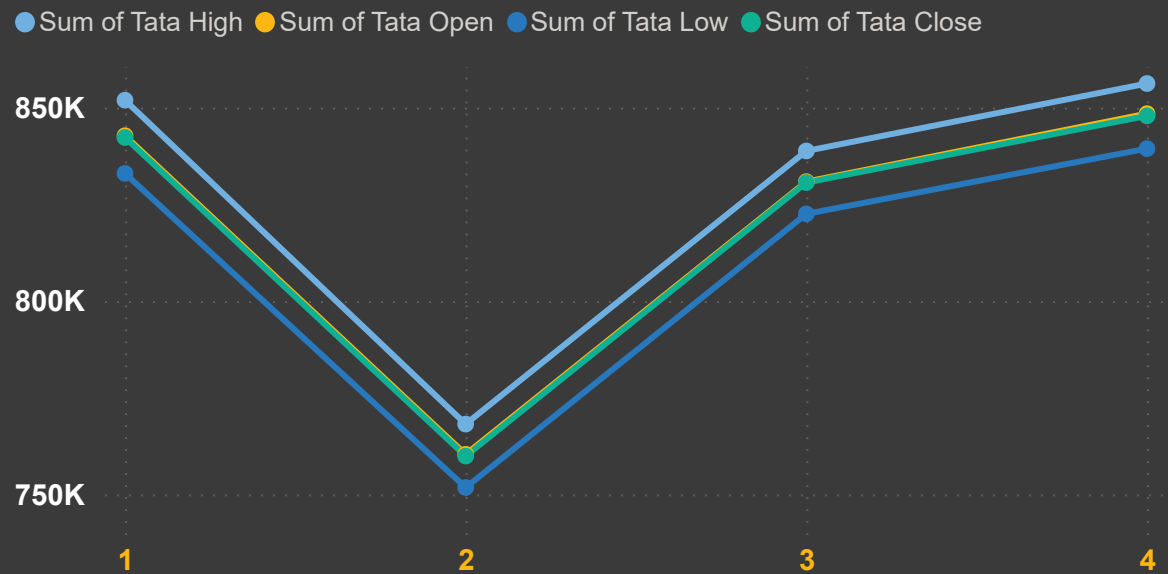
### TCS Stock Day



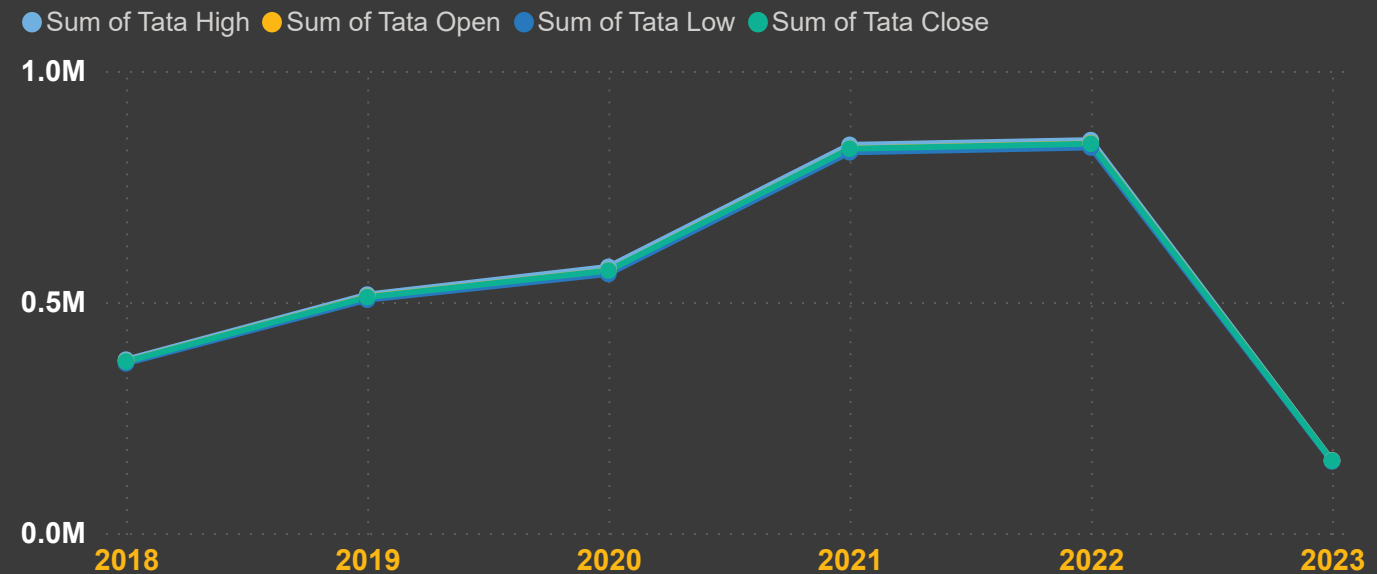
### TCS Stock by month



### TCS Stock by quarter



### TCS Stock by year



Date	Sum of Tata Open	Sum of Tata High	Sum of Tata Low	Sum of Tata Close
1/1/2019	1,896.00	1,910.00	1,885.00	1,902.80
1/1/2020	2,168.00	2,183.90	2,154.00	2,167.60
1/1/2021	2,880.00	2,940.00	2,879.00	2,928.25
1/10/2019	1,890.00	1,905.00	1,872.10	1,888.55
1/10/2020	2,228.00	2,234.00	2,208.00	2,213.55
1/10/2022	3,978.00	3,978.00	3,861.00	3,879.85
1/10/2023	3,285.00	3,298.00	3,230.10	3,286.40
1/11/2019	1,870.00	1,875.00	1,835.00	1,842.55
1/11/2021	3,230.00	3,230.00	3,146.55	3,176.45
1/11/2022	3,856.00	3,925.00	3,856.00	3,915.90
1/11/2023	3,290.10	3,349.50	3,271.15	3,328.70
1/12/2021	3,176.45	3,210.00	3,150.00	3,174.85
1/12/2022	3,925.00	3,929.00	3,836.55	3,859.90
1/12/2023	3,329.00	3,350.00	3,315.55	3,334.35
1/13/2020	2,217.85	2,218.95	2,184.70	2,190.35
1/13/2021	3,175.00	3,177.00	3,126.25	3,158.95
1/13/2022	3,218.00	3,222.00	3,257.00	3,227.00
<b>Total</b>	<b>32,82,408.75</b>	<b>33,15,146.94</b>	<b>32,46,703.48</b>	<b>32,80,687.32</b>