

Count of Employee

1470

Attrition

237

Attrition Rate

16.12%

Average Age

37

Average Salary

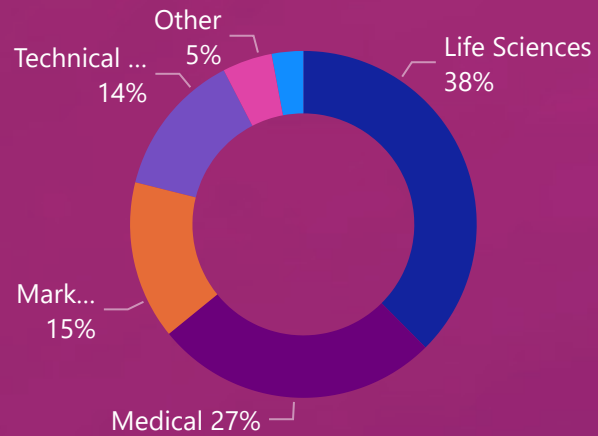
6.5K

Average Years

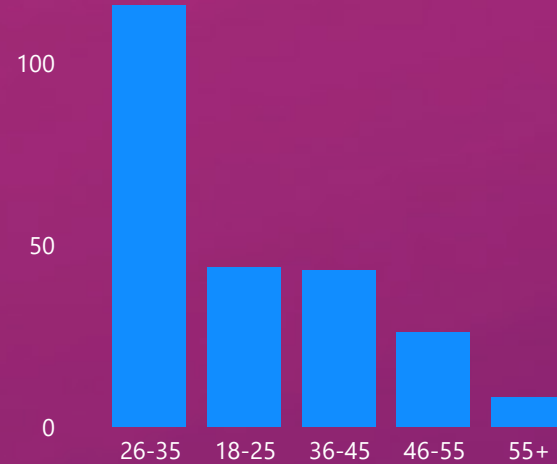
7

HR ANALYTICS DASHBOARD

Attrition by education



Attrition by Age



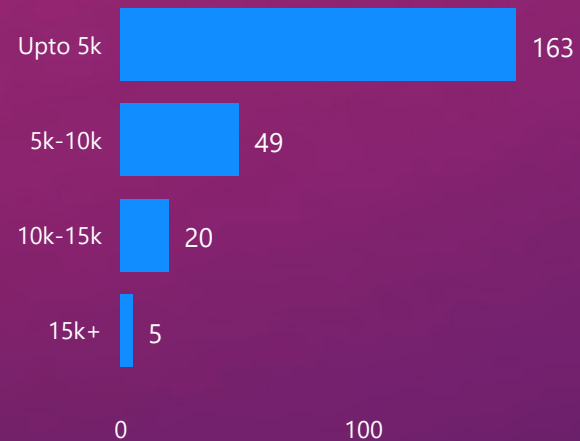
Job Satisfaction points vs Attrition

JobRole	1	2	3	4	Total
Healthcare Representative	2	2	1	4	9
Human Resources	5	2	3	2	12
Laboratory Technician	20	8	21	13	62
Manager	1	2	1	1	5
Manufacturing Director	2	2	4	2	10
Research Director	0	1	1	0	2
Research Scientist	13	10	15	9	47
Sales Executive	16	9	18	14	57
Sales Representative	7	10	9	7	33
Total	66	46	73	52	237

Department ▼

- ☐ Human Resources
- ☐ Research & Development
- ☐ Sales

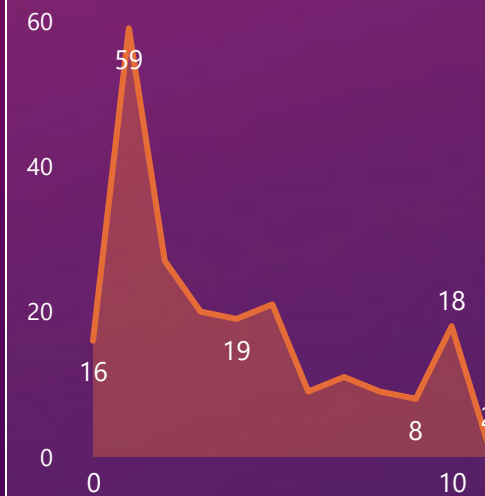
Attrition by SalarySlab



Attrition by Job Role



Attrition by Avg Years



Attrition by Gender

