

Credit Card Customer Report

Revenue
55.32M

Total Transaction
45M

Income
576M

Satisfaction Score
3.19

Medium low High

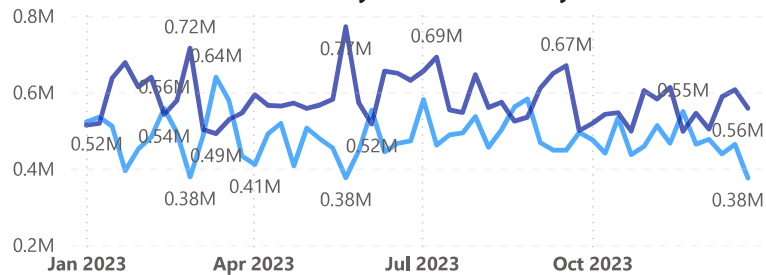
Q4 Q3 Q2 Q1

Silver Blue Gold Platinum

Week_Start_Date
All

F 739.07M M 738.93M

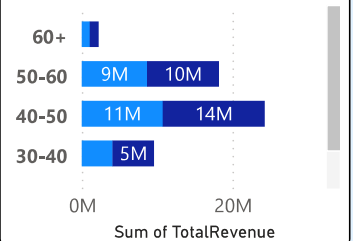
Sum of TotalRevenue by Year, Month, Day and Gender



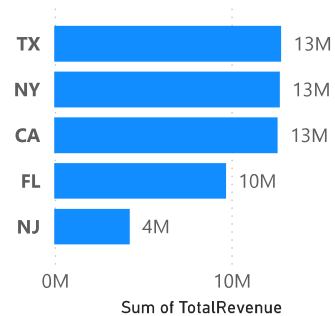
Customer_Job Sum of TotalRevenue Sum of Income Sum of Interest_Earned

Customer_Job	Sum of TotalRevenue	Sum of Income	Sum of Interest_Earned
Blue-collar	6904307	72262158	952,800.57
Businessman	17387850	186959919	2,539,390.31
Govt	8111727	88773989	1,160,016.37
Retirees	4535195	48675030	630,359.24
Selfemployed	8261781	75313288	1,119,741.81
White-collar	10114685	103930055	1,441,073.93
Total	55315545	575914439	7,843,382.23

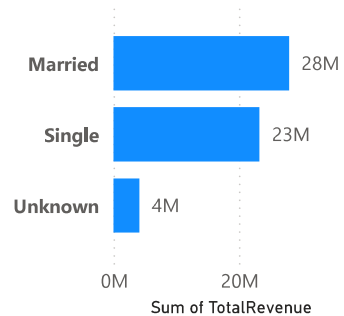
Sum of TotalRevenue by AgeGroup and Gender



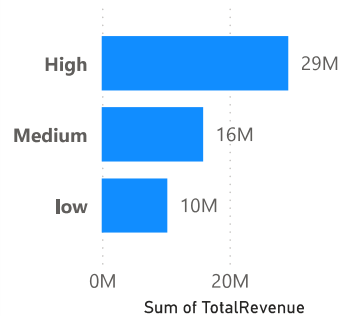
Sum of TotalRevenue by State_cd



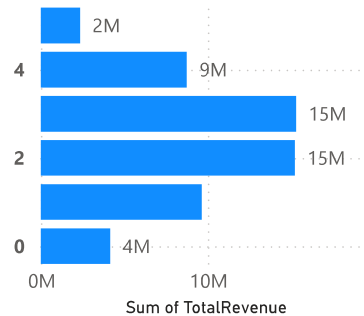
Sum of TotalRevenue by Marital_Status



Sum of TotalRevenue by IncomeGroup



Sum of TotalRevenue by Dependent_Count



Sum of TotalRevenue by Education_Level

