

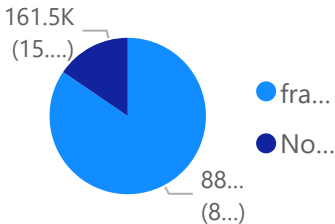
161.50...

Normal_transaction

881.59K

fraudulent transactions

fraudulent_transactions and Normal_transaction



credit_card_transactions and fraudulent_credit_card_transactions



10.00M

highest_Fraud_transaction

0.06%

percentage_of_fraudulent_transactions

881.59K

fraudulent_transactions

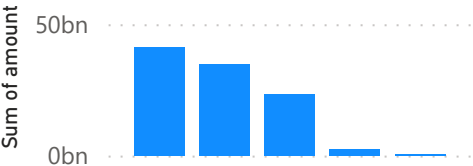
-3.58M

comparison_of_transactions

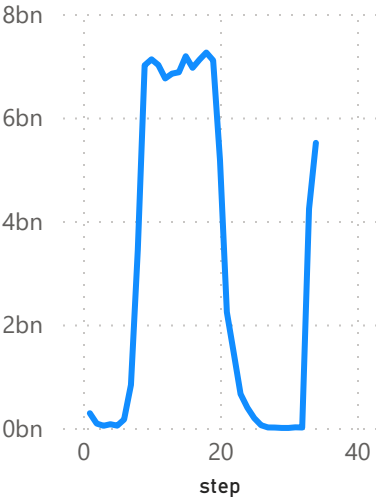
631K

credit_card_transactions

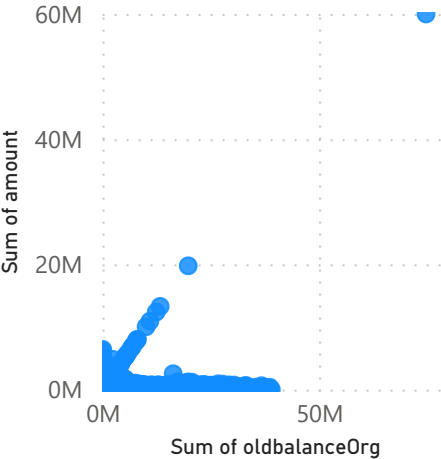
Sum of amount by type



Sum of amount by step



Sum of oldbalanceOrg and Sum of amount by amount



nameDest	credit_card_transactions
C985934102	95
C1286084959	89
C248609774	87
C2083562754	85
C665576141	85
C1590550415	83
Total	834

nameDest fraudulent_credit_card_transactions



Are there any merchants with a high occurrence of fraudulent transactions?

Answer : - No,

Explain why do you think the above mention charts are best to visualise the problem.



What is the average transaction amount for normal transactions versus fraudulent transactions?

Answer:- the average transaction amount for normal transactions versus fraudulent transactions 160.50k.



How many credit card transactions were recorded in the dataset? And How many fraudulent credit card transactions were recorded in the dataset?

Answer :-