

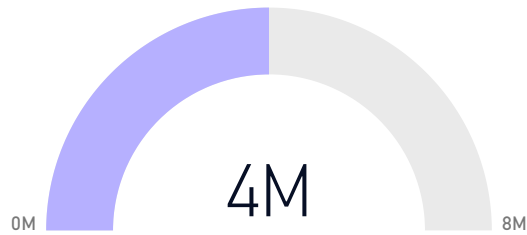
CHOCOLATE DATA DASHBOARD

Geo	Year	Category
Australia	2023	Bars
Australia	2023	Bites
Australia	2023	Other
Australia	2024	Bars
Australia	2024	Bites
Australia	2024	Other
Canada	2023	Bars
Canada	2023	Bites
Canada	2023	Other
Canada	2024	Bars
Canada	2024	Bites
Canada	2024	Other
India	2023	Bars
India	2023	Bites
India	2023	Other
India	2024	Bars
India	2024	Bites
India	2024	Other
New Zealand	2023	Bars
New Zealand	2023	Bites
New Zealand	2023	Other
New Zealand	2024	Bars
New Zealand	2024	Bites
New Zealand	2024	Other
UK	2023	Bars
UK	2023	Bites
UK	2023	Other
UK	2024	Bars
UK	2024	Bites
UK	2024	Other
USA	2023	Bars
USA	2023	Bites
USA	2023	Other
USA	2024	Bars

44.69M

Sum of Amount

Sum of Boxes

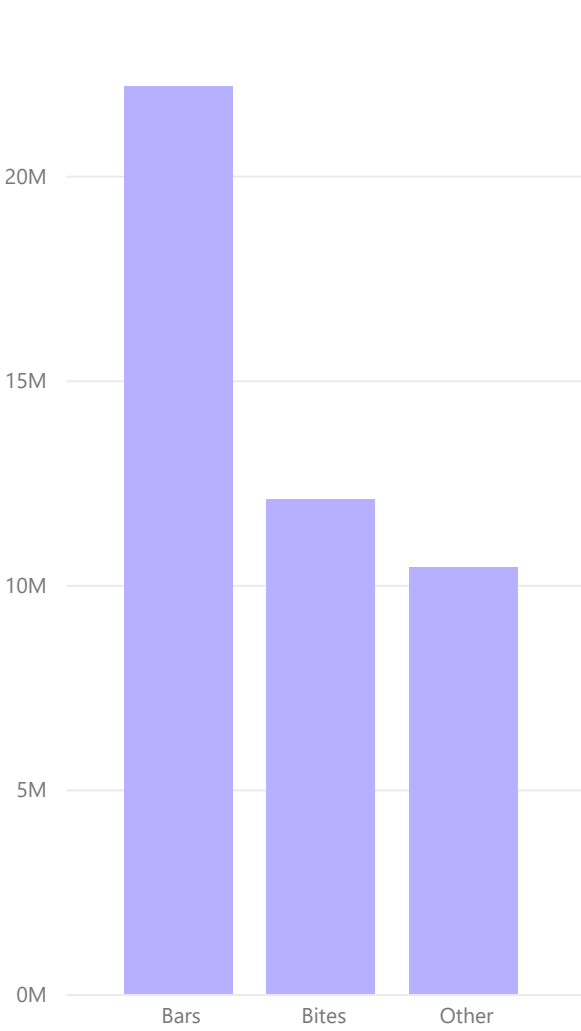


First Region by Geo and Category

Category Bars Bites Other

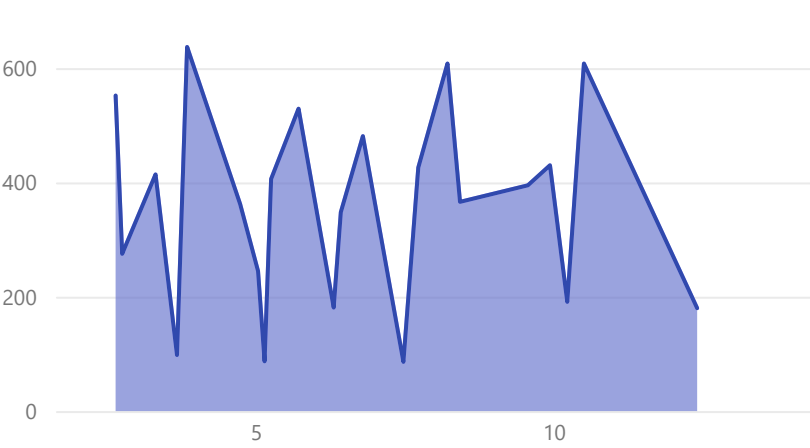


Sum of Amount by Category



Count of GID and Count of PID by Cost_per_box

Count of GID Count of PID



Product	Sum of Cost_per_box	Region
50% Dark Bites	146.23	Americas
50% Dark Bites	146.23	APAC
50% Dark Bites	146.23	Europe
70% Dark Bites	146.23	Americas
70% Dark Bites	146.23	APAC
70% Dark Bites	146.23	Europe
85% Dark Bars	146.23	Americas
85% Dark Bars	146.23	APAC
85% Dark Bars	146.23	Europe
99% Dark & Pure	146.23	Americas
99% Dark & Pure	146.23	APAC
99% Dark & Pure	146.23	Europe
After Nines	146.23	Americas
After Nines	146.23	APAC
Total	146.23	