


Influenza: are we ready?

Where are Influenza Deaths?

When is Influenza season?

Allocation Strategy :

Influenza: are we ready?



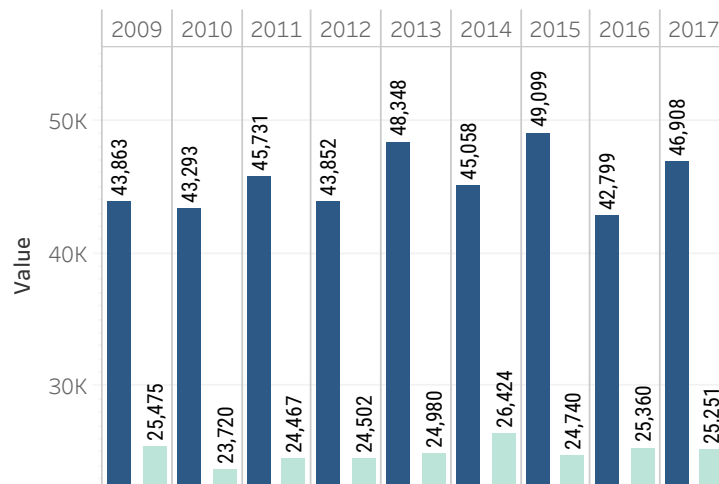
Age
Older Than 65 Y..
Younger Than 6..

This Spotlight focuses on the lessons we can learn from previous flu seasons in The United States, ..


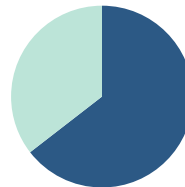


Objective:
Determine when to send staff, and how ..

Influenza Deaths from 2009-2017 based of People Age Group



Comparasion of Influenza death by Age



Under 65 Years =
35.48%

Above 65 Years ..

Influenza: are we ready?

Where are Influenza Deaths?

When is Influenza season?

Allocation Strategy :

Where are Influenza Deaths?

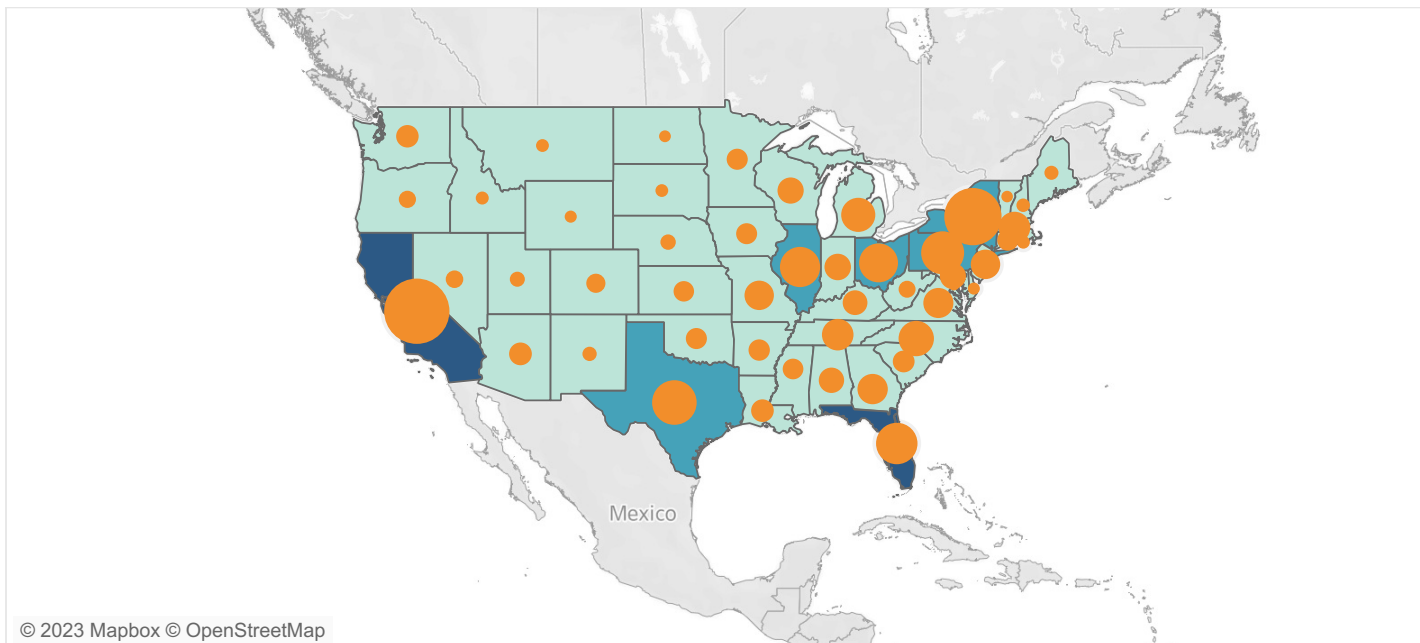

Top States by Influenza deaths:

1 - California

Top States by Population size:

1 - California

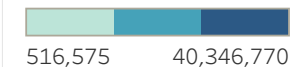
States with the highest population over 65 year old have the highest rates of I..



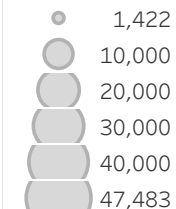
US CENSUS DATA Year

- ☒ 2009
- ☒ 2010
- ☒ 2011
- ☒ 2012
- ☒ 2013
- ☒ 2014
- ☒ 2015
- ☒ 2016
- ☒ 2017

US CENSUS DATA >65



Death Age>65



Influenza: are we ready?

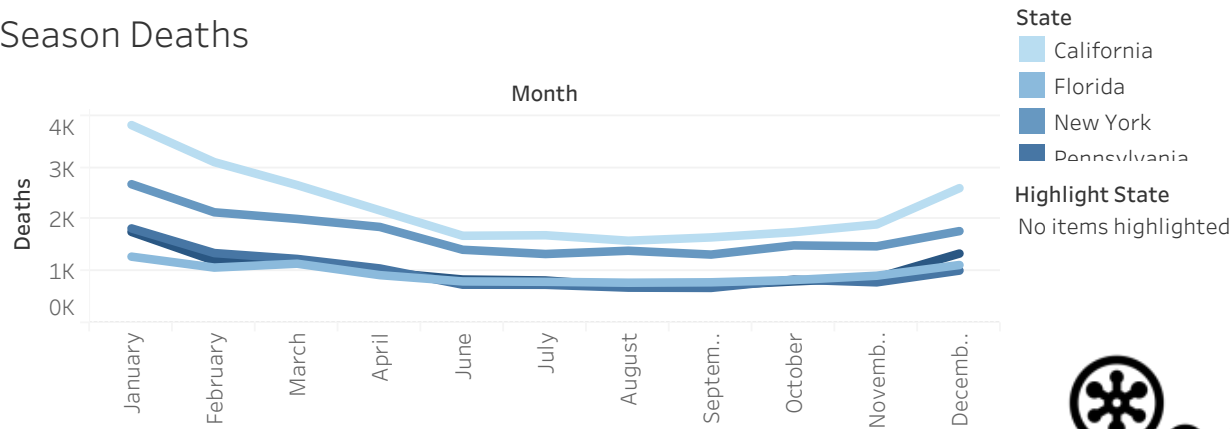
Where are Influenza Deaths?

When is Influenza season?

Allocation Strategy :


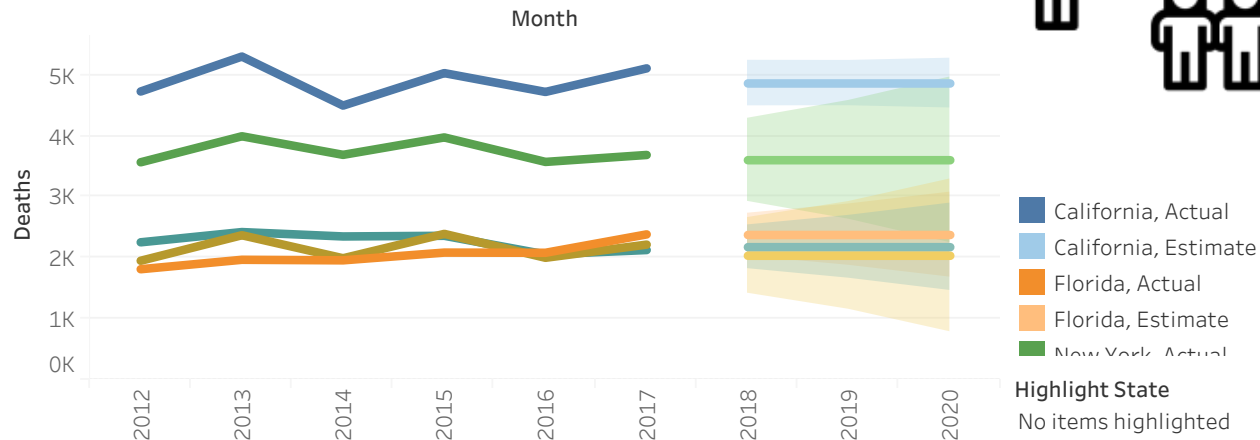
When is Influenza season?

Season Deaths



Historical data:
Influenza related Deaths increase during cold seasons (January-March)

Forecasting for the upcoming two years



Future prediction:
Based on forecast model for influenza d..

Influenza: are we ready?

Where are Influenza Deaths?

When is Influenza season?

Allocation Strategy :

Allocation Strategy :
to temporary send medical staff to clinics and hospit..



Where :

- 1 - California
- 2 - New York
- 3 - Texas
- 4 - Pennsylvania

When :

January, February and March

When Temperature drops, Influenza cases Increase.

How :

