

AHIMA Certifications

**Updated with March data as of 5/4/24

2024 Total Tests Taken

4900

2024 First Attempt Tests Taken

4087

2024 Microcredentials Taken

2024 Microcredentials Purchased

** Active Microcredentials count includes those awarded to SMEs and Pilot program participants

Summary

- For year-to-date (YTD) 2024, the total tests taken is +37% (+1324), first attempt tests taken is +27% (+1183), and total certifications awarded is +55.1% (+1148) above YTD 2023, respectively.
- For March 2024, the total tests taken is +13.6% (+433), first attempt tests is +45.9% (+578), and total certifications awarded is +72.2% (+629) beyond March 2023, respectively.
- Cumulative average recertification rate YTD 2024 is 73.5%.

Definition of Terms:

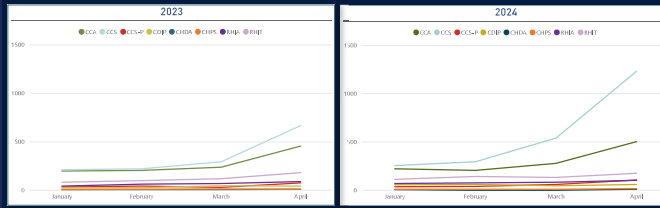
Total tests taken = includes all exams administered, both first attempts and repeats, regardless of pass or fail results

First attempt tests taken = includes only first attempts (not repeat attempts), regardless of pass or fail result; publicly reported pass rates are based exclusively on first attempts

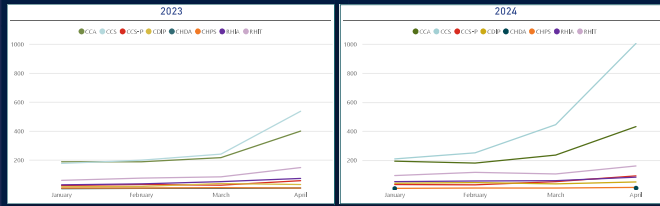
Total certifications awarded = any exam attempt that yields a passing score, resulting in the candidate being awarded the certification, regardless of whether it was the candidate's first attempt or a repeat attempt

Testing Statistics

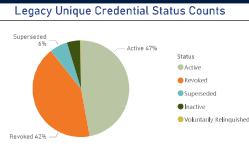
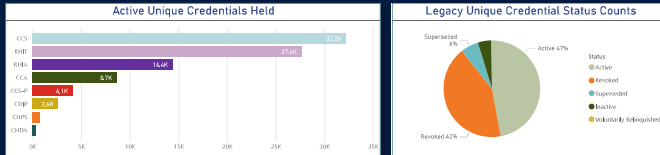
Total Tests Taken



First Attempt Tests Taken



Unique Credential Status Count



Count of Unique Credentials Held by Cycle End

*Currently filtered to 2024

Cert Type Name	January	February	March	April	May	June	July	August	September	October	November	December	Total
CCA	108	191	200	351	171	237	218	243	236	169	219	3570	10883
CCS	60	165	314	722	284	412	374	421	271	699	9126	10760	10760
CCS-P	7	27	32	44	32	31	33	46	26	77	91	3652	1988
CCP	8	15	23	33	21	24	36	30	25	26	37	983	1191
CHDA	3	1	4	3	2	4	3	2	6	3	3	137	168
CHPS	4	7	2	4	7	8	8	14	11	8	6	276	353
RHDA	20	70	98	156	175	185	166	183	180	144	142	3627	12317
RHET	57	154	147	231	357	482	307	442	616	314	226	10500	11063
Total	267	1233	1820	4556	1668	1283	1235	1381	1370	946	1363	30071	40588

Filters

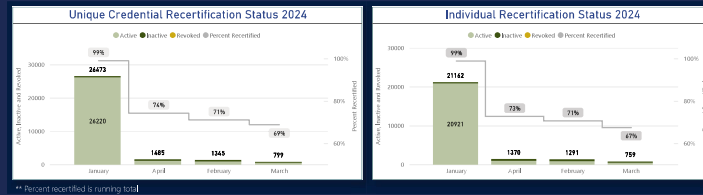
Initial Earned Year:

Status:

Certification:

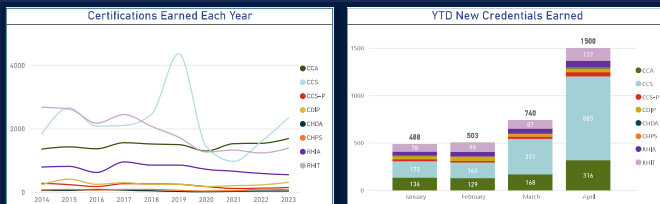
Year Cycle End:

Unique Credential Recertification Status Year-to-Date



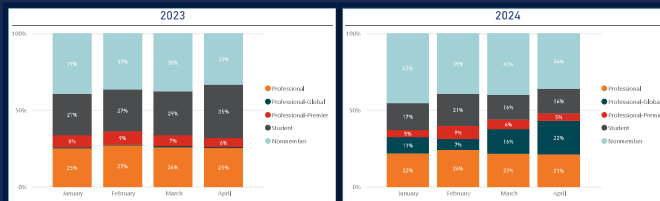
** Percent recertified is running total

Credentials Earned



Tester Stats Year-Over-Year

Tester Contribution by Membership



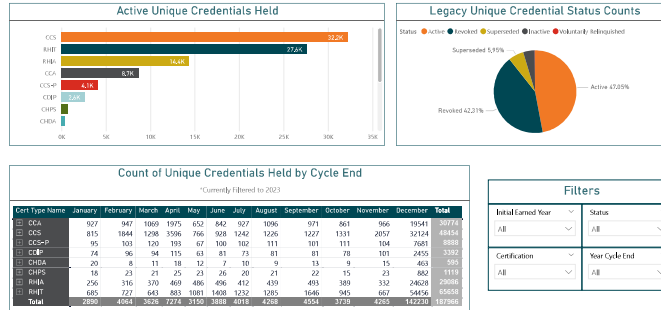
2023 Total Tests Taken	2023 First Attempt Tests Taken	Summary
10491	8930	<ul style="list-style-type: none"> For year-to-date (YTD) 2023, the total tests taken is +7.8% (+762), first attempt tests taken is -7.9% (-451), and total certifications awarded is +18.5% (+1,079) above YTD 2022, respectively. Cumulative average recertification rate YTD 2023 is 82.5%.
2023 Active MicroCredentials Purchased	2023 MicroCredentials Purchased	Definition of Terms: Total tests taken – includes all exams administered, both first attempts and repeats, regardless of pass or fail results. First attempt tests taken – includes only first attempts (not repeat attempts) regardless of pass or fail result; publicly reported pass rates are based exclusively on first attempts. Total certifications awarded – any exam attempt that yields a passing score, resulting in the candidate being awarded the certification, regardless of whether it was the candidate's first attempt or a repeat attempt.
714	974	

**Active MicroCredentials count includes those awarded to SHEs and Pilot program participants

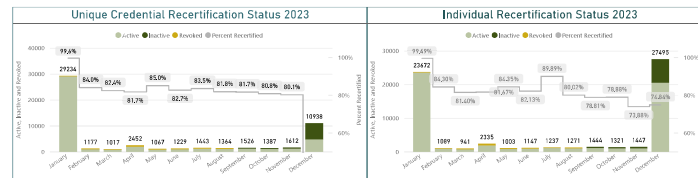
Testing Statistics



Unique Credential Status Count

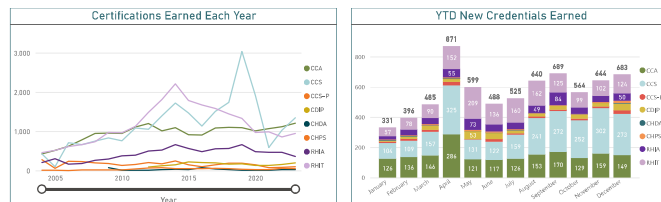


Unique Credential Recertification Status Year-to-Date



** Percent recertified is running total

Credentials Earned



Tester Stats Year-Over-Year

