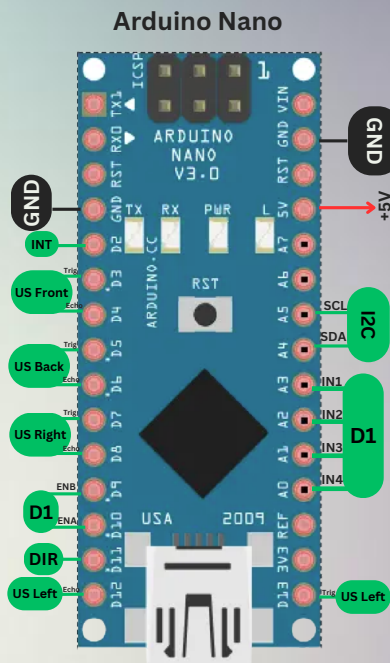






This diagram shows the top-down view of the M0 and M1 modules. The M0 module is on the left, featuring a large black tire at the top and a smaller black tire at the bottom. The M1 module is on the right, featuring a large black tire at the top and a smaller black tire at the bottom. The modules are connected by a central horizontal bar. The M0 module has a large black tire at the top and a smaller black tire at the bottom. The M1 module has a large black tire at the top and a smaller black tire at the bottom. The modules are connected by a central horizontal bar.




Sensors




Front Ultrasonic Sensor



Right Ultrasonic Sensor



Left Ultrasonic Sensor



Back Ultrasonic Sensor

