

Credit Card Transaction Report

Revenue

56.5M

Trans Amt

45.5M

Int Earned

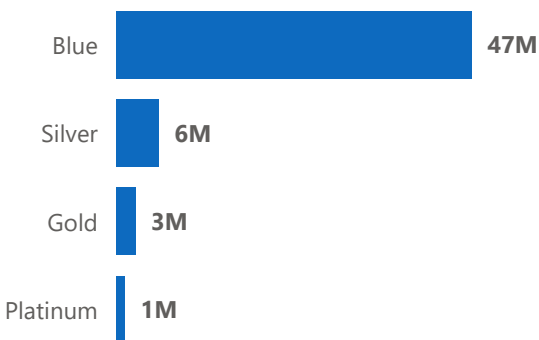
8M

Trans CT

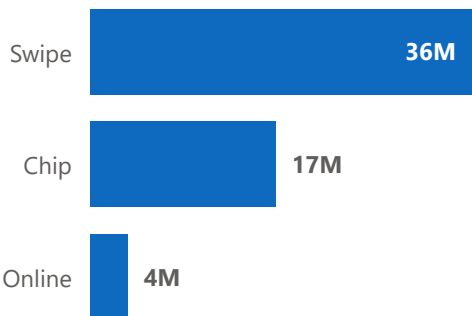
667.2K

Card_Category	Sum of Revenue	Sum of Total_Trans_Amt	Sum of Interest_Earned
Blue	47188612	37840749	6614173
Gold	2533682	2091362	384755
Platinum	1135608	953314	161629
Silver	5659109	4647596	821923
Total	56517011	45533021	7982480

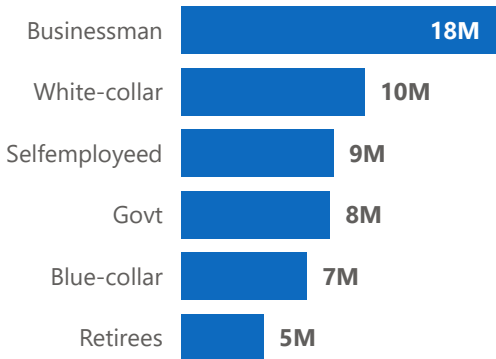
Revenue_by_Card_Category.



Revenue_by_Using_Chip.



Revenue_by_Cust_Job.



Week_Start_Date

All

F

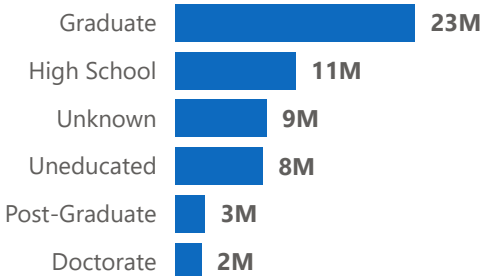
M

Low

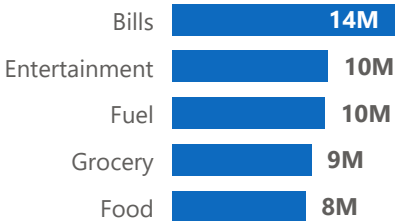
Med

High

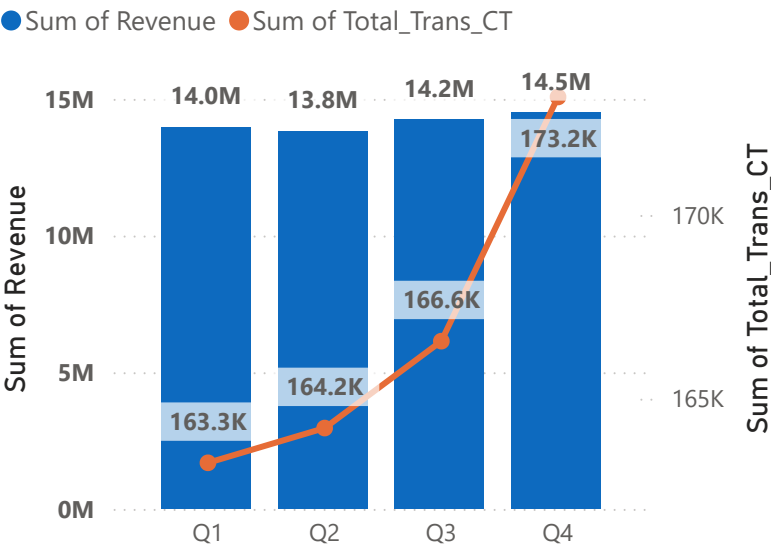
Revenue_by_Edu_Level.



Revenue_by_Exp.



Revenue_Total_Trans



Credit Card Customer Report

Revenue

56.5M

Income

588M

Int Earned

8M

CSS

3.19

Customer_Job	Sum of Revenue	Sum of Income	Sum of Interest_Earned
Blue-collar	7040606	73516911	967751
Businessman	17697472	190350431	2584604
Govt	8335534	90834727	1182231
Retirees	4617448	49619308	641692
Total	56517011	587599783	7982480

Q4

Q2

Q3

Q1

Week_Start_Date

All

F

6K

M

4K

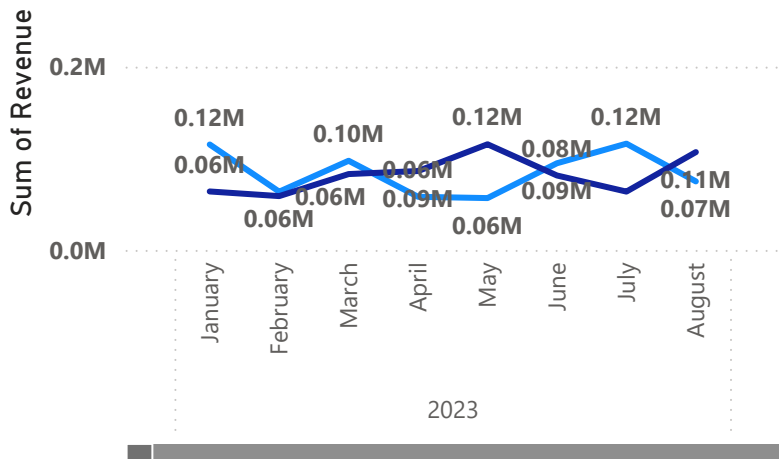
Low

Med

High

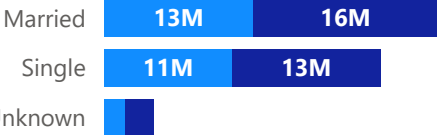
Revenue_Gender

Gender ● F ● M



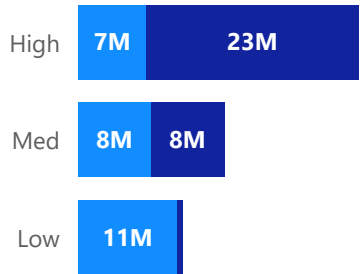
Revenue_by_Marital_Status.

Gender ● F ● M



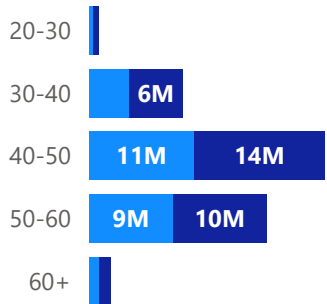
Revenue_by_Income.

Ge... ● F ● M



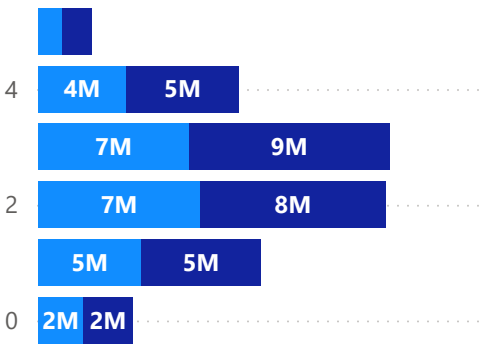
Revenue_by_Age.

Ge... ● F ● M



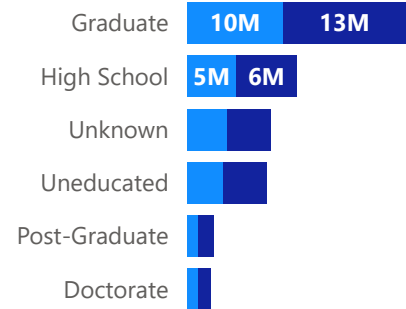
Revenue_by_Dependent_Count.

Gender ● F ● M



Revenue_by_Edu_Level.

Gender ● F ● M



Revenue_by_Top_5_State.

Gen... ● F ● M

