

HR Analytics Dashboard





HR ANALYTICS DASHBOARD

Gender

Female

Male

Education Field

All

Job Role

All

Salary Slab

All

Attrition Analysis

Employee Analysis

Employee Analysis 2

Satisfaction Analysis

Total Employees

1480

Attrition Count

238

Attrition Rate

16%

Average Age

37

Average Monthly Income

7K

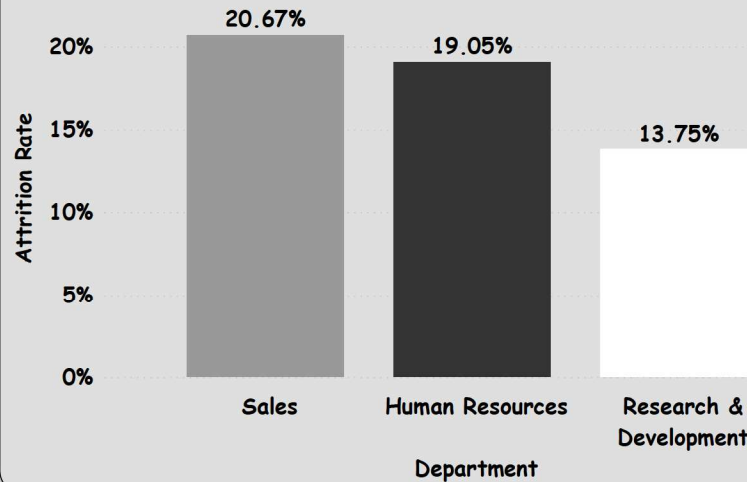
Average Years at Company

7

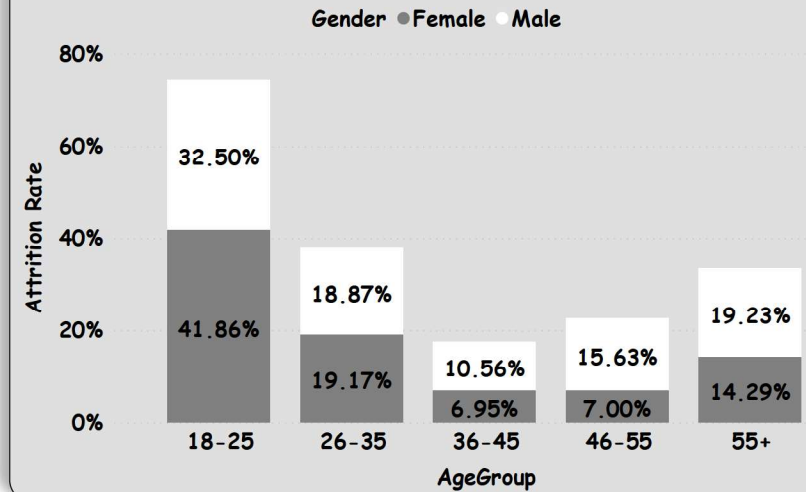
Active Employees

1242

Attrition Rate by Department



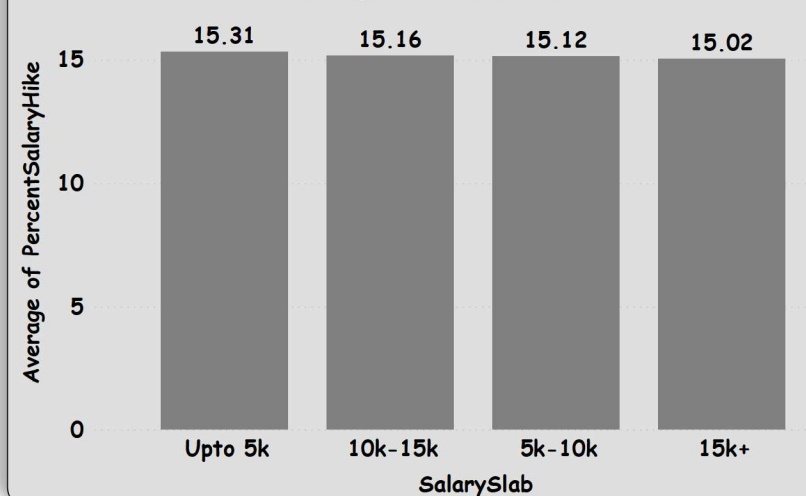
Attrition Rate by AgeGroup and Gender



Attrition count by Job Role and Job Satisfaction

JobRole	1	2	3	4	Total
Research Director	0	1	1	0	2
Manager	1	2	1	1	5
Healthcare Representative	2	2	1	4	9
Manufacturing Director	2	2	4	2	10
Human Resources	5	2	3	2	12
Sales Representative	7	10	9	7	33
Research Scientist	12	10	15	9	47
Total	67	46	73	52	238

Percentage Hike by Salary Slab





HR ANALYTICS DASHBOARD

Gender

Female

Male

Education Field

All

Job Role

All

Salary Slab

All

Attrition Analysis

Employee Analysis

Employee Analysis 2

Satisfaction Analysis

Total Employees

1480

Attrition Count

238

Attrition Rate

16%

Average Age

37

Average Monthly Income

7K

Average Years at Company

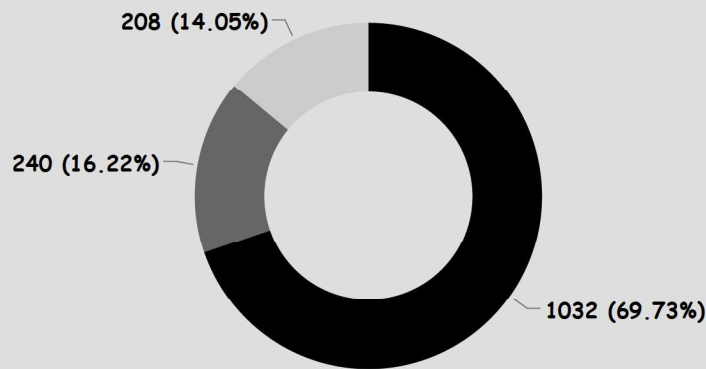
7

Active Employees

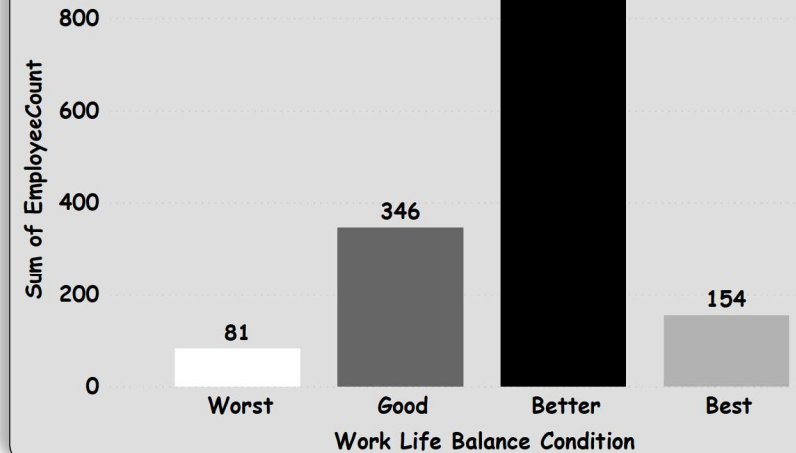
1242

Total Employee Count by Distance From Home


Distance From Ho... ●Near ●Far ●Too Far



Total Employee Count by Work Life Balance

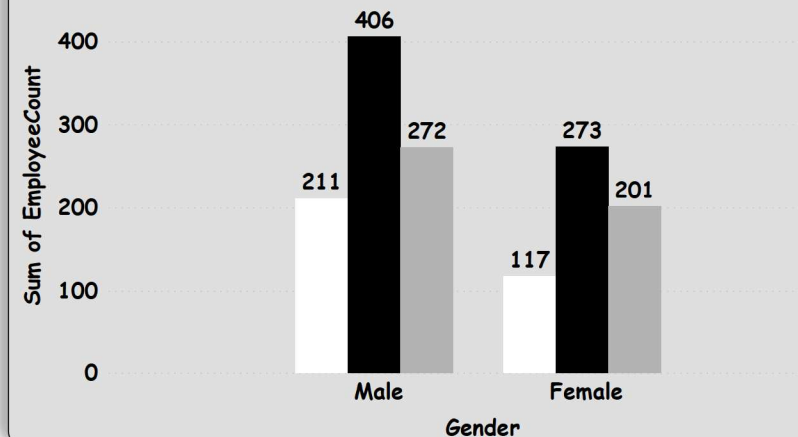


Average of Monthly Income by JobLevel



Total Employee Count by Gender and Marital Status

MaritalStatus ●Divorced ●Married ●Single





HR ANALYTICS DASHBOARD

Gender

Female

Male

Education Field

All

Job Role

All

Salary Slab

All

Attrition Analysis

Employee Analysis

Employee Analysis 2

Satisfaction Analysis

Total Employees

1480

Attrition Count

238

Attrition Rate

16%

Average Age

37

Average Monthly Income

7K

Average Years at Company

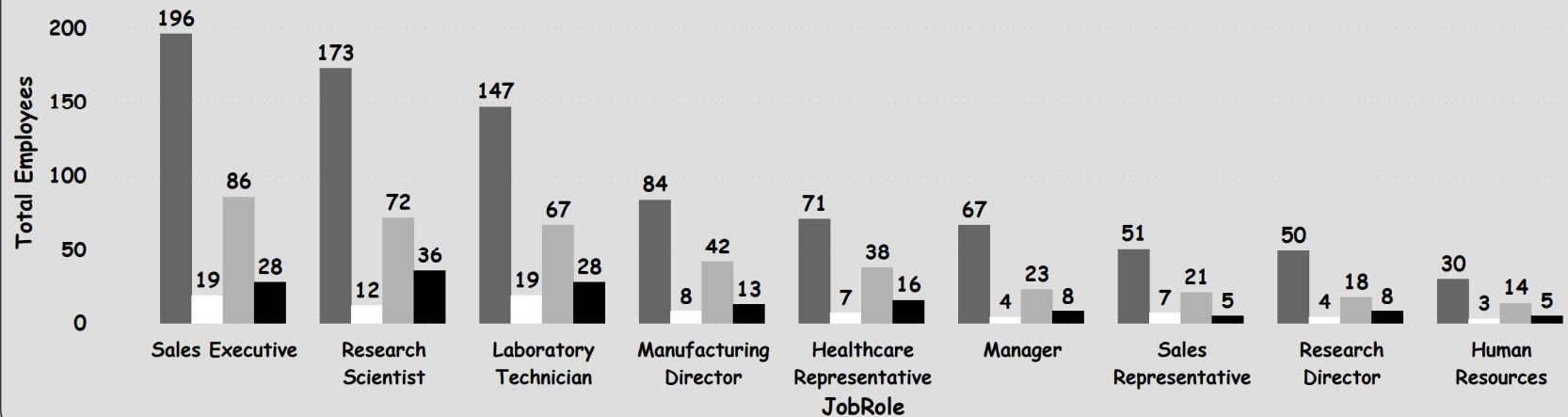
7

Active Employees

1242

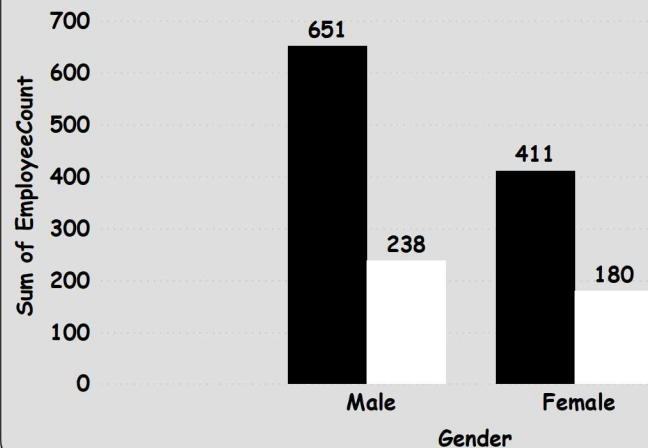
Job Involvement by Total Employee and JobRole

Attrition • High • Low • Medium • Outstanding



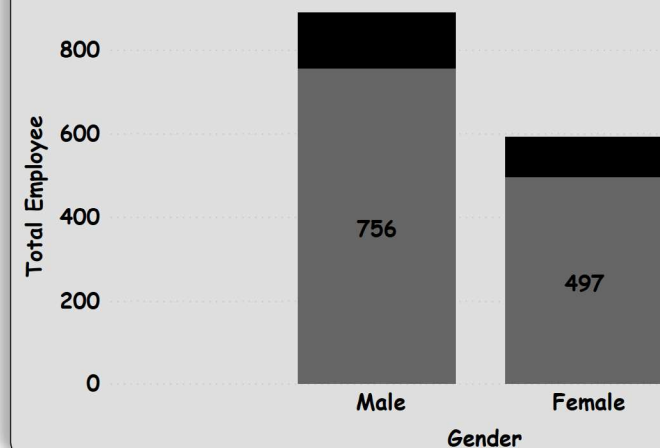
Total Employee by OverTime

OverTime • No • Yes



Performance Rating by Total Employee and Gender

Performance Ratin... • High • Outstanding





HR ANALYTICS DASHBOARD

Gender

Female

Male

Department

All

Job Role

All

Salary Slab

5k-10k

Attrition Analysis

Employee Analysis

Employee Analysis 2

Satisfaction Analysis

Total Employees

444

Attrition Count

49

Attrition Rate

11%

Average Age

37

Average Monthly Income

7K

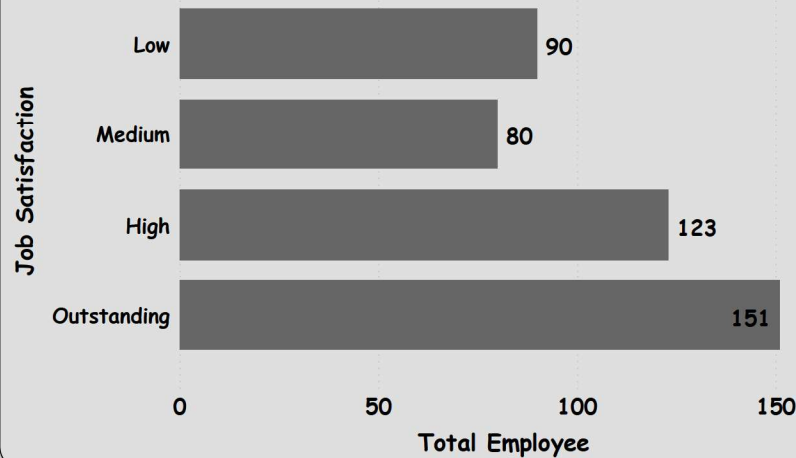
Average Years at Company

7

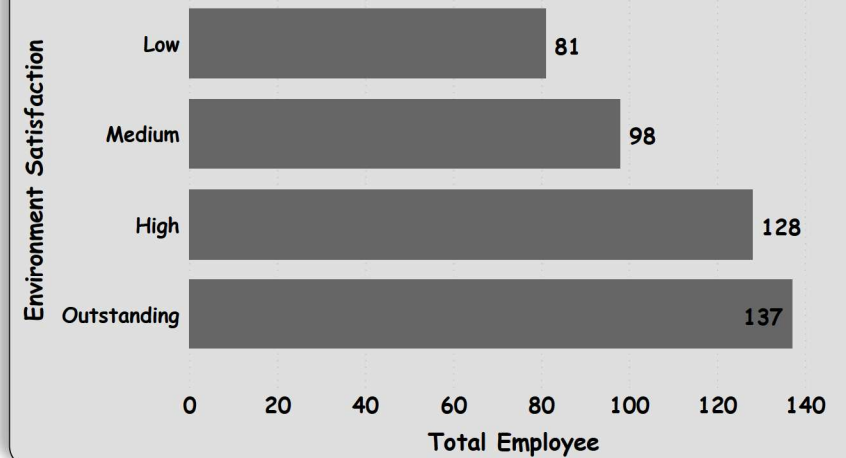
Active Employees

395

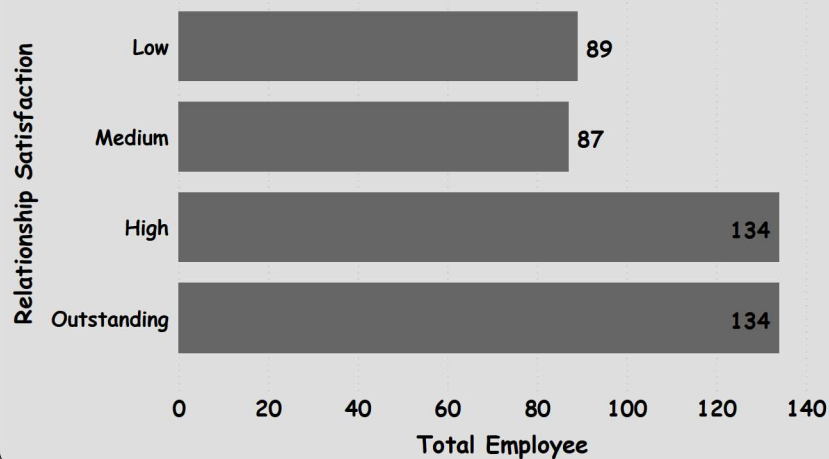
Total Employee by Job Satisfaction



Total Employee by Environment Satisfaction



Total Employee by Relationship Satisfaction



Total Employee Count by Gender and Marital Status

MaritalSta... ● Divorced ● Married ● Single

