

Flight Price Performance Overview

97M

Total Revenue

9.09K

Avg Price

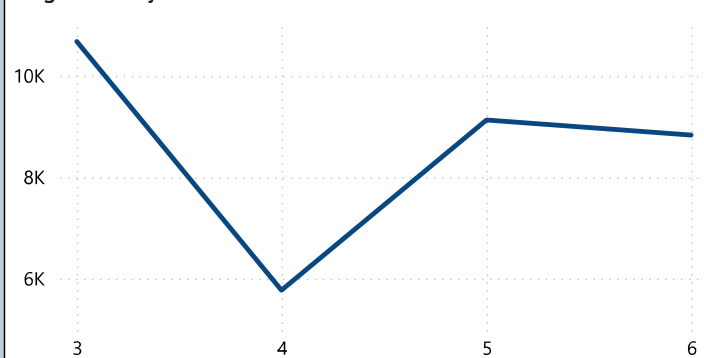
11K

Flight Count

643.09

Avg Duration

Avg Price by Month



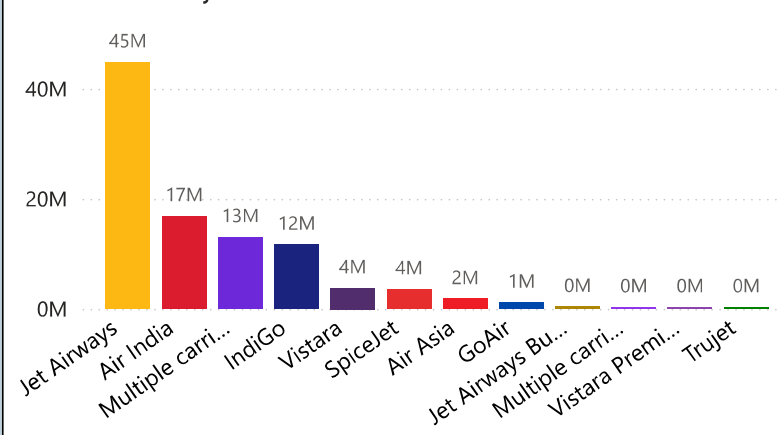
Airline

All

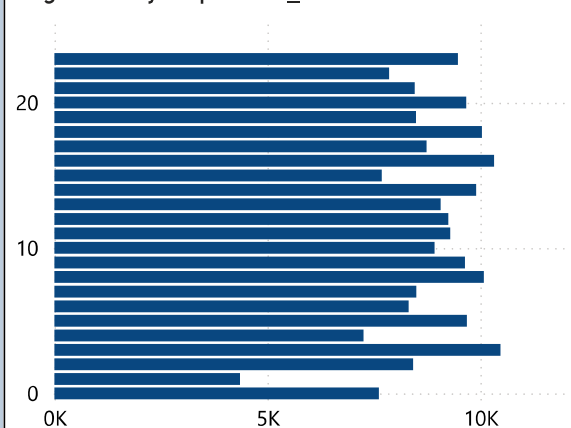
Month

All

Total Revenue by Airline



Avg Price by Departure_hour



Route

Total Revenue

Banglore → Delhi	6507057
Banglore → New Delhi	11107312
Chennai → Kolkata	1824949
Delhi → Cochin	47817435
Kolkata → Banglore	26293736
Mumbai → Hyderabad	3526617

Total

97077106