

# Market Insights

Price

All

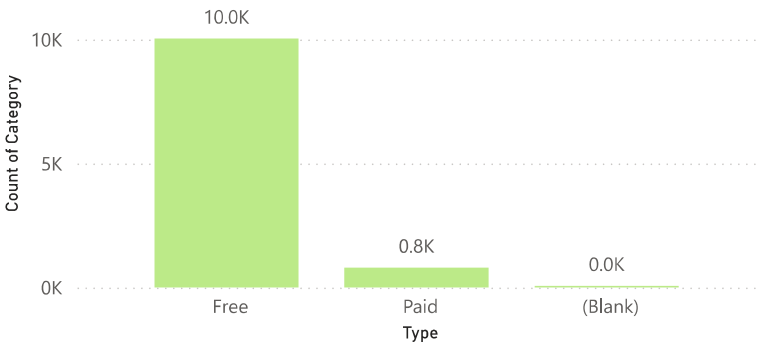
Category

All

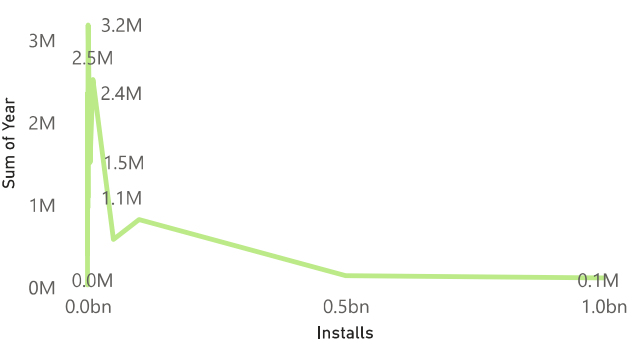
Month

All

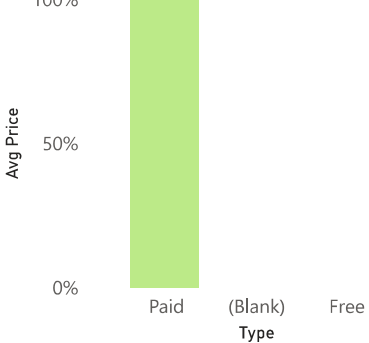
Count of Category by Type



Sum of Year by Installs



Avg Price by Type



Genres	Average Rating	Avg Size	Avg Price	Count of App
Board;Pretend Play	4.80	42,000.00	0.99	1
Comics;Creativity	4.80	12,000.00	0.00	1
Health & Fitness;Education	4.70	55,000.00	0.00	1
Adventure;Brain Games	4.60	8.10	2.99	1
Puzzle;Education	4.60	22,000.00	0.00	1
Strategy;Action & Adventure	4.60	47,500.00	2.00	2
Entertainment;Creativity	4.53	17,000.00	0.00	3
Total	4.19	19,579.42	1.03	10840

Count of App by Content Rating

