

HR ANALYTICS DASHBOARD

Education
All

Employee Count

1,470

Attrition happened

237

Attrition Rate

16.12%

Active Employees

1,233

Avg. Age

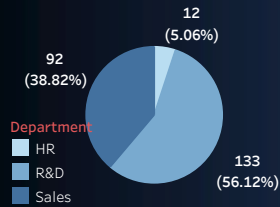
37

Attrition by gender

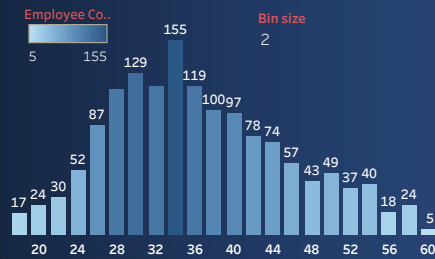
Female 87

Male 150

Department Wise Attrition



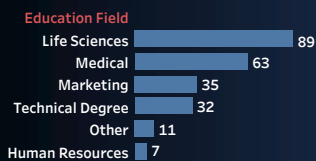
No. of Employee by Age Group



Job Satisfaction Rating

Job Role	Job Satisfaction				Grand ..
	1	2	3	4	
Healthcare ..	26	19	43	43	131
Human Res..	10	16	13	13	52
Laboratory ..	56	48	75	80	259
Manager	21	21	27	33	102
Manufactur..	26	32	49	38	145
Research Di..	15	16	27	22	80
Research Sc..	54	53	90	95	292
Sales Execu..	69	54	91	112	326
Sales Repre..	12	21	27	23	83
Grand Total	289	280	442	459	1,470

Education Field Wise Attrition



Attrition Rate by Gender For Different Age

