

VRINDA ANNUAL SALES ANALYSIS 2022



Month

- Jan
- Feb
- Mar
- Apr

Chan...

- Ajio
- Amazon
- Flipkart
- Meesho

Status

- Cancelled
- Delivered
- Refunded
- Returned

TOTAL SALES

21176377

ORDER COUNT MEN

9494

ORDER COUNT WOMEN

21553

SPENDING ANALYSIS MEN VS WOMEN

MEN

7613604

WOMEN

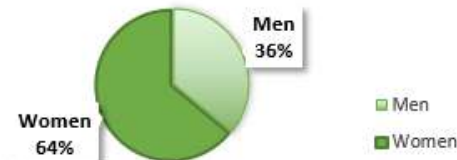
13562773

Annual Sales Report

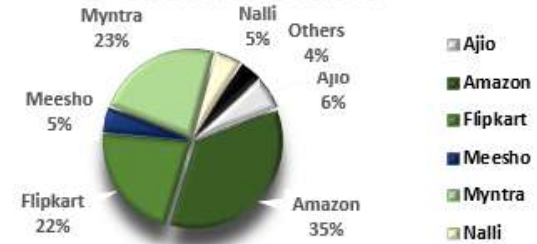
Sum of Amount Count of Order ID



Sales Men vs Women

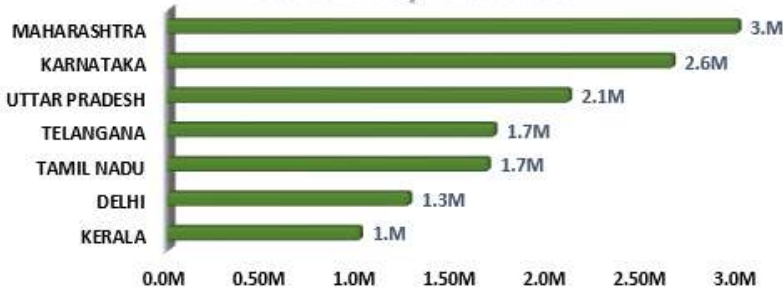


Channel Orders

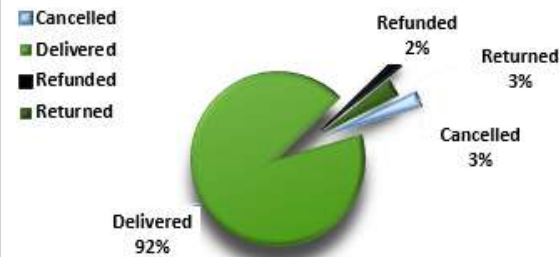


Sales : Top 7 States

Total



Order Status



Order: Gender vs Age

