

₹ 15.91K

Last Day Sales

₹ 14.86K

Same Day In Last Week Sales

7.11%

Growth From Last Week

₹ 305.81K

MTD Sales

₹ 169.19K

Lost Month MTD Sales

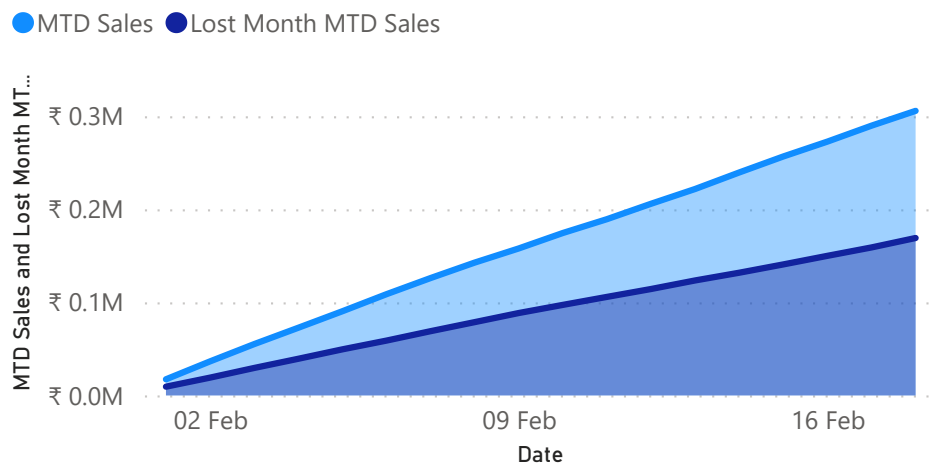
80.75%

Growth MTD

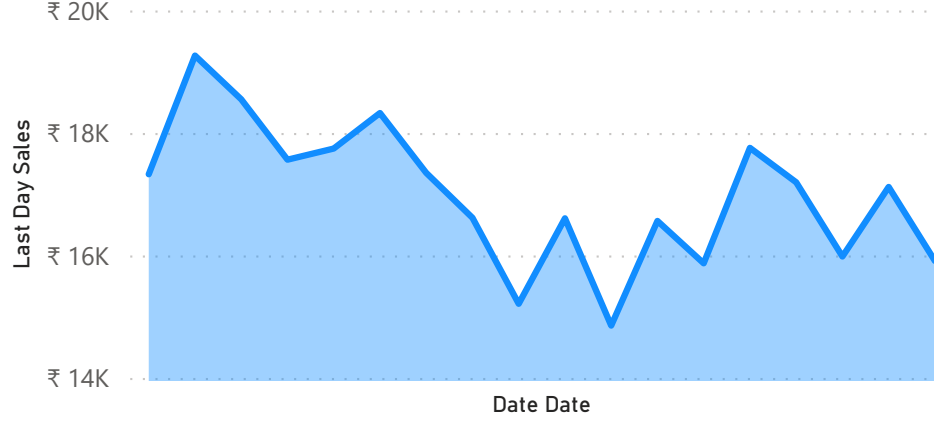
Month

February

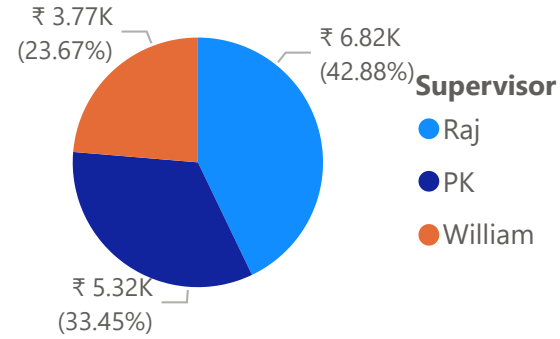
MTD Sales and Lost Month MTD Sales by Date



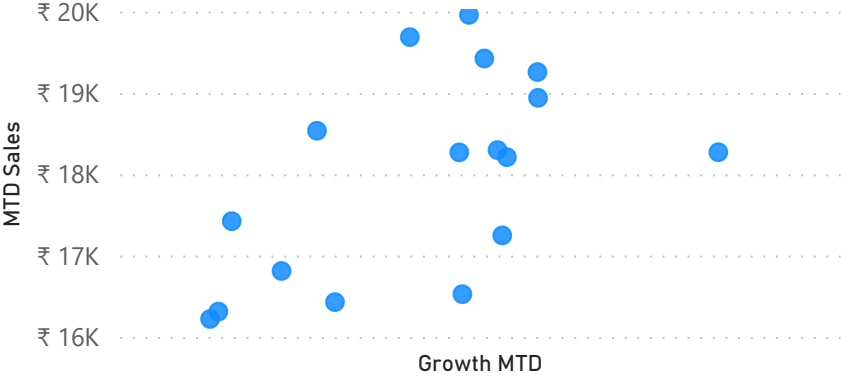
Last Day Sales by Date and Date



Last Day Sales by Supervisor



Growth MTD and MTD Sales by EMP Name



Location	Last Day Sales	Same Day In Last Week Sales	Growth From Last Week	MTD Sales	Lost Month MTD Sales	Growth MTD
New Jersey	₹ 3,379	₹ 3,933	▼ -14.09%	₹ 73,103	₹ 40,141	82.12%
Washington	₹ 3,258	₹ 2,402	▲ 35.64%	₹ 56,167	₹ 26,956	108.37%
New York	₹ 2,721	₹ 2,226	▲ 22.24%	₹ 52,288	₹ 30,202	73.13%
Ohio	₹ 2,666	₹ 2,707	▼ -1.51%	₹ 52,120	₹ 27,852	87.13%
Hawaii	₹ 1,472	₹ 751	▲ 96.01%	₹ 16,526	₹ 9,547	73.10%
Florida	₹ 1,305	₹ 2,226	▼ -41.37%	₹ 36,187	₹ 17,815	103.13%
Texas	₹ 1,110	₹ 610	▲ 81.97%	₹ 19,423	₹ 12,092	60.63%
California					₹ 1,489	-100.00%
Georgia					₹ 3,097	-100.00%
Total	₹ 15,911	₹ 14,855	7.11%	₹ 3,05,814	₹ 1,69,191	80.75%