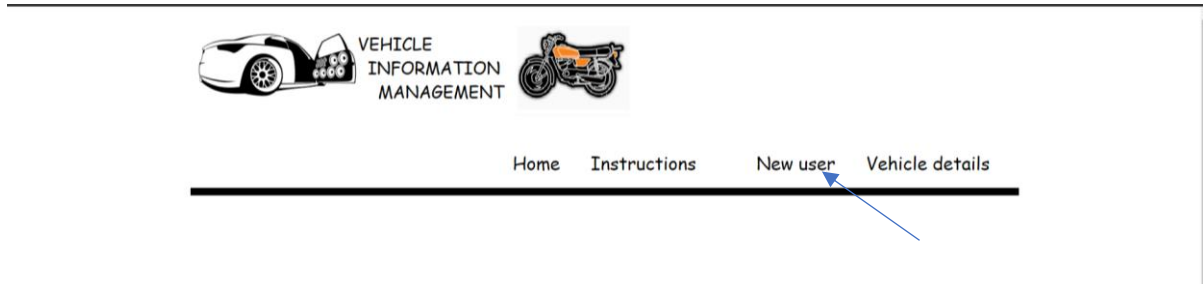



INSTRUCTIONS

STEP1: If you are new to the website, click **new user**



STEP2: It opens a new page, which has registration form to fill your vehicle details

New user



Vehicle Details

VehicleNo (Eg: TN01A0000):

OwnerName (Eg: Alex A):

Address:

Number:

VehicleType:
☐ Two-wheeler ☐ Four-wheeler

VehicleName:


FuelType:
☐ Petrol ☐ Diesel

Color:

STEP3: After filling vehicle details, click **Submit**.

ACCESSING VEHICLE DETAILS

STEP1: To know about details of vehicles, click **vehicle details**



STEP2: It redirects you to new page, as like below

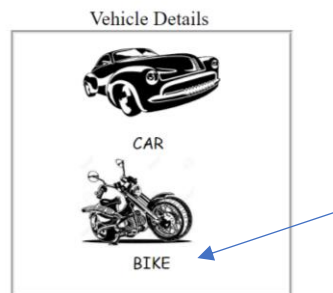


STEP3: If you want to know the details of the car click **car**, it redirects you to new page

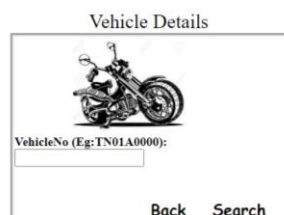


STEP4: Enter the vehicle no which you want to know and click **search**.

STEP5: If you want to know about the details of bike, click **bike**



STEP6: Again, it redirects you to new page



STEP7: Enter the bike no which you want to know and click **search**.

THANK YOU