

RADISSON HOSPITALITY ANALYSIS

TOTAL REVENUE FOR THE HOTELS

OCCUPANCY IN%	

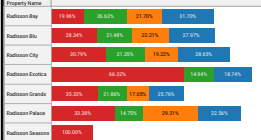
TOTAL SUCCESSFUL BOOKINGS	
---------------------------	--

\$1,708.77M

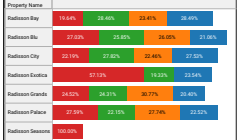
57.87%

134.59K

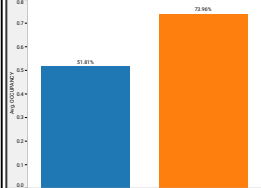
REVENUE SPLIT BY CITY	



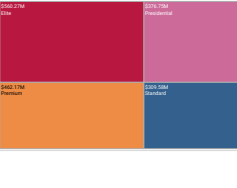
OCCUPANCY SPLIT BY CITY	
City	Occupancy
Atlanta	100%
Boston	100%
Chicago	100%
Denver	100%
Detroit	100%
Los Angeles	100%
Minneapolis	100%
Miami	100%
New York	100%
Philadelphia	100%
Pittsburgh	100%
Portland	100%
San Francisco	100%
Seattle	100%
Wash. DC	100%
Other	100%



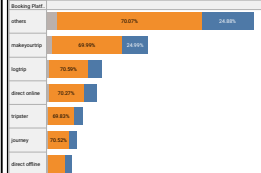
OCCUPANCY BY DAY TYPE	
1	2
3	4
5	6
7	8
9	10
11	12
13	14
15	16
17	18
19	20
21	22
23	24
25	26
27	28
29	30
31	32
33	34
35	36
37	38
39	40
41	42
43	44
45	46
47	48
49	50
51	52
53	54
55	56
57	58
59	60
61	62
63	64
65	66
67	68
69	70
71	72
73	74
75	76
77	78
79	80
81	82
83	84
85	86
87	88
89	90
91	92
93	94
95	96
97	98
99	100



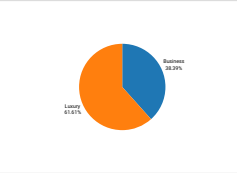
REVENUE BY ROOM CLASS



BOOKING PERCENTAGE BY PLATFORMS	
Platform	Booking Percentage
OTA	35%
Direct	45%
Metasearch	10%
Travel Agent	5%
Corporate	5%



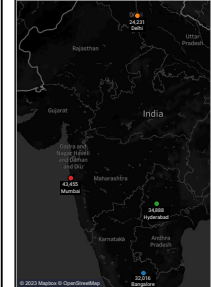
REVENUE CONTRIBUTION % BY CATEGORY



PROPERTY BY KEY METRICS

Property Name	Property ID (Donor Name) (C)	REVENUE	Capacity	Accounted Bookings	DECEMBER %	CANCELLED %
	16592	76,427,572	5,619	4,633	53.46%	0%
Redburn Bay	17562	9,149,118	7,026	3,424	44.64%	0%
	16592	49,235,919	11,132	7,233	65.67%	0%
	19562	72,445,540	8,932	5,812	65.51%	0%
	16591	27,932,460	4,716	4,418	94.39%	0%
Redburn Hills	17561	73,819,212	7,884	5,183	66.32%	0%
	16591	36,040,450	6,944	4,658	65.62%	0%
	16591	72,940,562	10,764	5,726	53.29%	0%
	16590	63,932,178	7,800	4,993	63.70%	0%
Redburn City	17560	67,996,714	11,216	5,913	53.14%	0%
	16590	61,097,280	10,018	6,038	60.19%	0%
	16590	81,876,345	9,108	5,979	65.65%	0%
	16539	116,486,418	11,132	7,238	65.92%	0%
Redburn Estate	17539	49,934,872	5,269	3,142	60.19%	0%
	16539	47,834,023	11,176	3,265	44.63%	0%
	16539	60,033,460	8,760	4,705	53.83%	0%
	16538	36,061,172	4,764	3,123	65.51%	0%
Redburn Grange	17538	74,742,742	5,364	3,036	53.67%	0%
	16538	46,246,162	6,272	4,475	71.29%	0%
	19538	64,340,540	6,964	4,231	64.40%	0%
	16538	86,125,996	10,764	7,147	66.40%	0%
Redburn Palace	17563	10,511,888	5,566	3,237	66.22%	0%
	16563	44,142,762	4,924	2,758	55.67%	0%
	19563	88,356,205	10,120	5,413	53.49%	0%
Redburn Seasons	17564	86,125,695	8,924	5,982	64.42%	0%

SUCCESSFUL BOOKINGS BY CITY



SUCCESSFUL BOOKINGS BY DATA WISE	
1	2
3	4
5	6
7	8
9	10
11	12
13	14
15	16
17	18
19	20
21	22
23	24
25	26
27	28
29	30
31	32
33	34
35	36
37	38
39	40
41	42
43	44
45	46
47	48
49	50
51	52
53	54
55	56
57	58
59	60
61	62
63	64
65	66
67	68
69	70
71	72
73	74
75	76
77	78
79	80
81	82
83	84
85	86
87	88
89	90
91	92
93	94
95	96
97	98
99	100

