

MADHAV ECOMMERCE SALES DASHBOARD

Qtr 1

Qtr 2

Qtr 3

Qtr 4

State

All

438K

Sum of Amount

37K

Sum of Profit


5615

Sum of Quantity

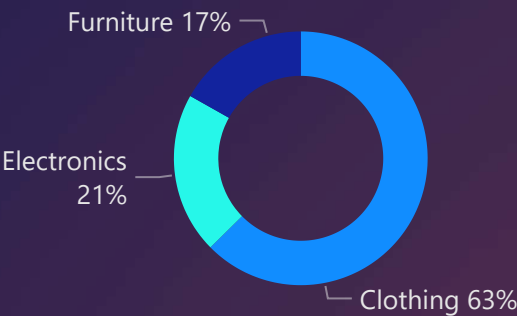
121K

Sum of AOV


Top States



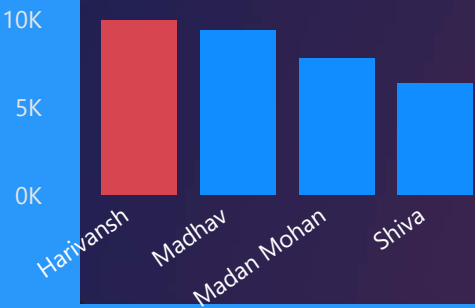
Quantity - Category



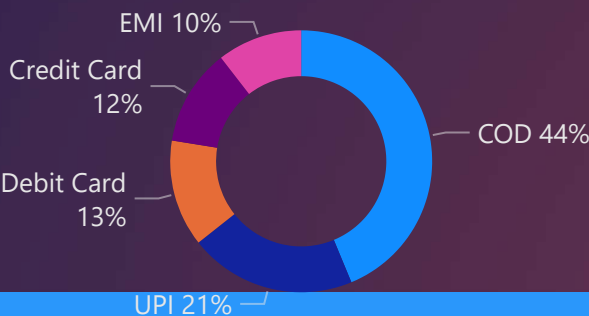
Profit-Loss by Month



Top Customers



Quantity - PaymentMode



Profit by Sub-Category

