

Atliq Presence Insights

91.8%

Attendance %

10.0%

WFH %

1.10%

SL %

Employee ID	Attendance %	Present Days	WFH %	Name
Atq -485	52.4%	11	100.0%	Gregory C
Atq -452	58.9%	33	9.1%	Ayanna At
Atq -419	69.6%	39	25.6%	Kaylah Sch
Atq -426	71.4%	5	20.0%	Roman Co
Atq -349	72.2%	39	0.0%	Trystan Or
Atq -335	75.0%	36	11.1%	Madelynn
Total	91.8%	4009	10.0%	

Employee ID	01 April 2022	04 April 2022	05 April 2022	06 April 2022
Atq -331	HPL	WFH	WFH	PL
Atq -334	P	P	P	P
Atq -335	P	P	P	P
Atq -343	P	P	P	P
Atq -348	P	P	P	P
Atq -349	P	P	P	P
Total	HML	HPL	HPL	HPL

SL - Sick Leave, WFH - Work From Home

Apr 22

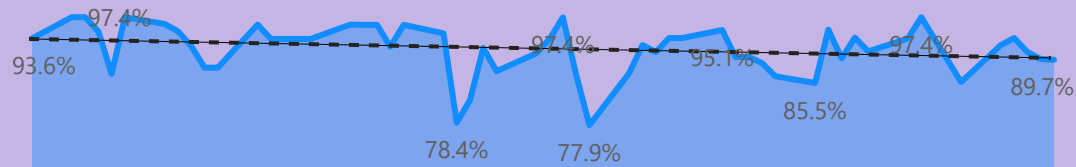
May 22

Jun 22

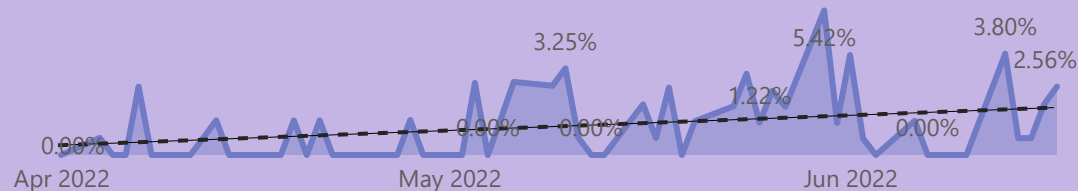
01-04-2022

17-06-2022

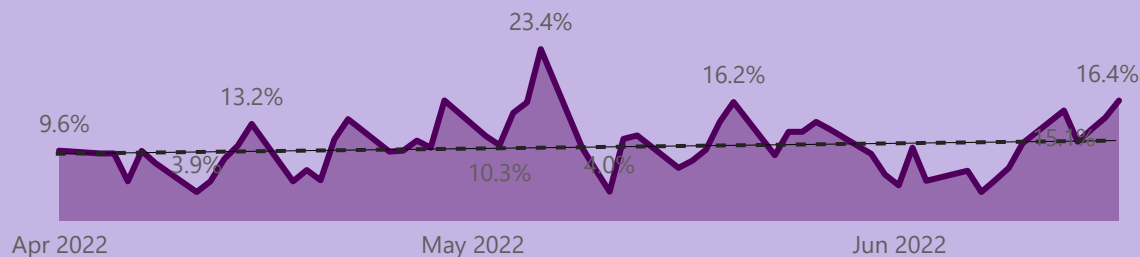
% of Attendance over time



% of SL over time



% of WFH over time



day of week	Attendance %
Mon	93.2%
Tue	93.0%
Wed	92.1%
Total	91.8%

day of week	SL %
Mon	1.62%
Tue	1.22%
Thu	1.05%
Wed	0.93%
Total	1.10%

day of week	WFH %
Fri	13.0%
Thu	11.5%
Mon	8.8%
Wed	8.4%
Total	10.0%