

Credit Card Transaction Report

Revenue

57M

Total Interest

8M

Amount

46M

Count

667K

card_category	Sum of Revenue	Sum of total_trans_amt	Sum of interest_earned
Platinum	1135608	953314	161629
Gold	2533682	2091362	384755
Silver	5659109	4647596	821923
Blue	47188612	37840749	6614173
Total	56517011	45533021	7982480



week_start_date

All

Q4

Q3

Q2

Q1

Low

Med

High

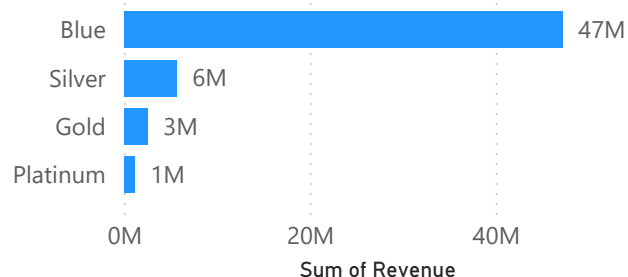
Gold

Silver

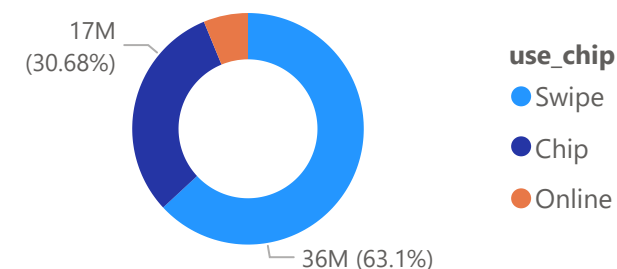
Blue

Platinum

Customer Account Cost

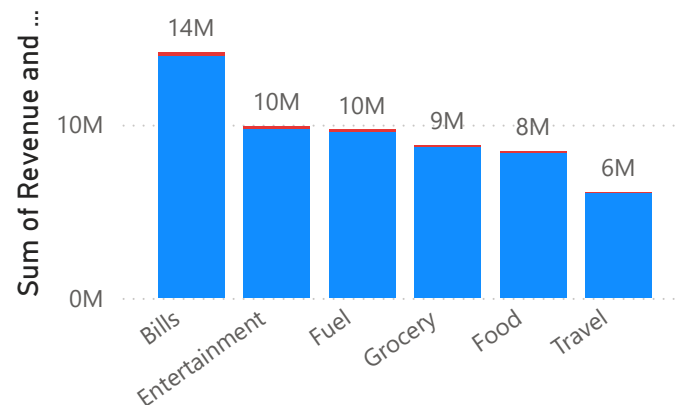


Revenue by Use Chip

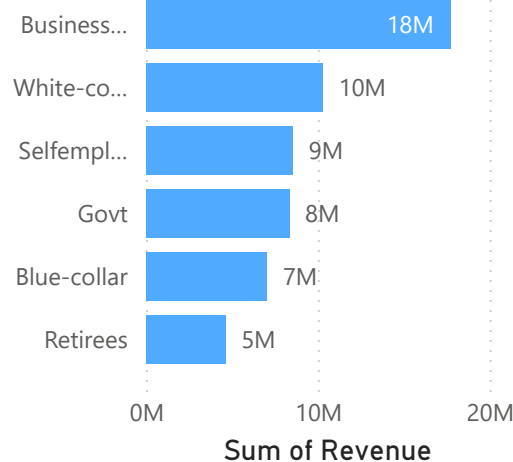


Revenue by Expenditure Type

Sum of Revenue (Blue), Sum of total_trans_ct (Red)

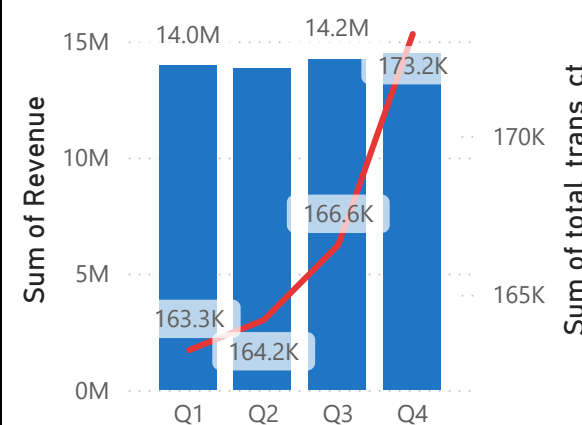


Revenue by Customer Job

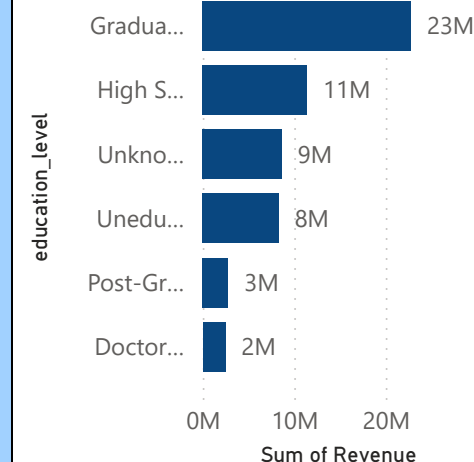


Qtr Revenue & Transcation count

Sum of Revenue (Blue), Sum of total_trans_ct (Red)



Revenue by Education



Credit Card Customer Report

Revenue

57M

Total Interest

8M

Income

588M

CSS

3.19

M

31M

F

26M

week_start_date

All

Q4

Q3

Q2

Q1

Swipe

Online

Chip

Low

Med

High

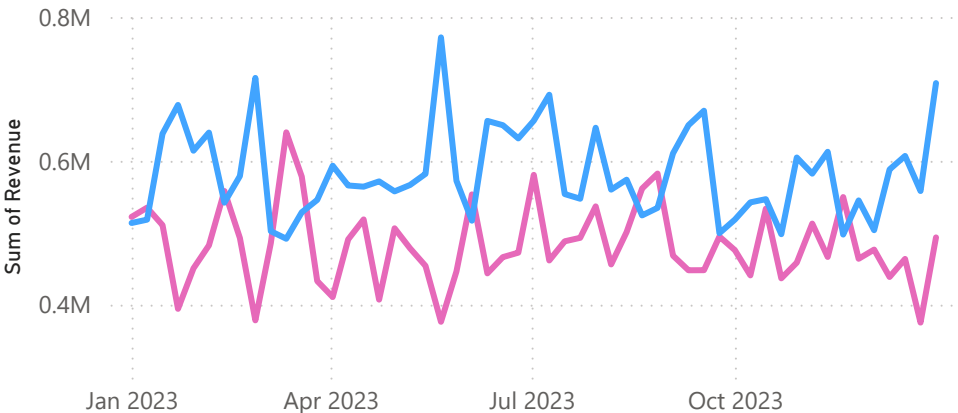
Gold

Silver

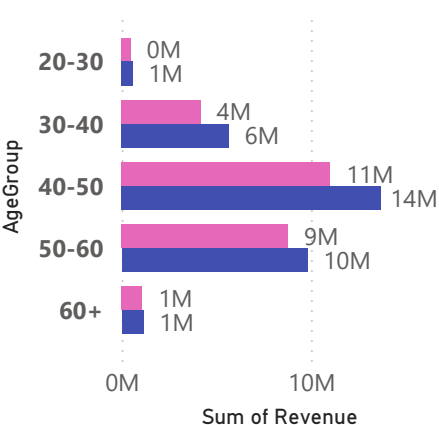
Blue

Platinum

Revenue by Week

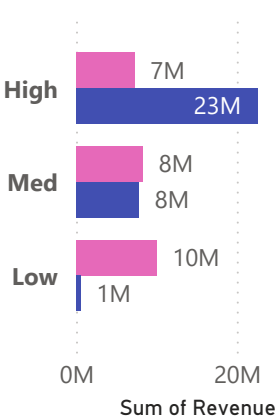


Revenue by Age Group

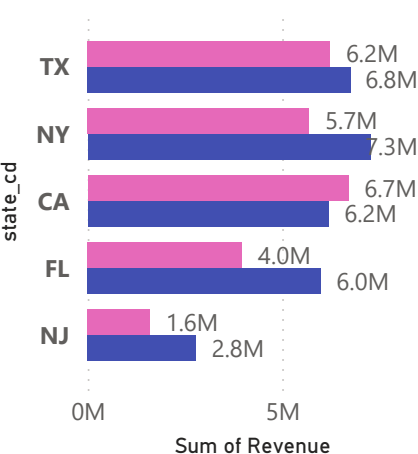


customer_job	Sum of Revenue	Sum of interest_earned	Sum of income
Businessman	17697472	2584604	190350431
White-collar	10283124	1464691	105618475
Govt	8335534	1182231	90834727
Selfemployeed	8542826	1141510	77659931
Blue-collar	7040606	967751	73516911
Retirees	4617448	641692	49619308
Total	56517011	7982480	587599783

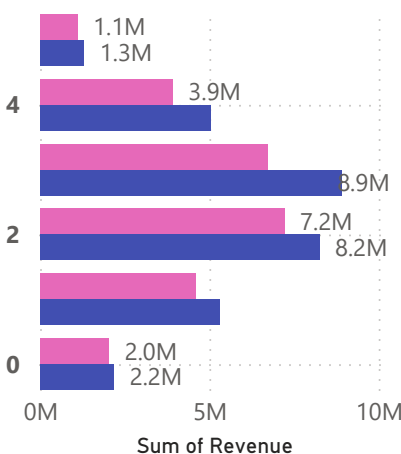
Revenue by IncomeGroup



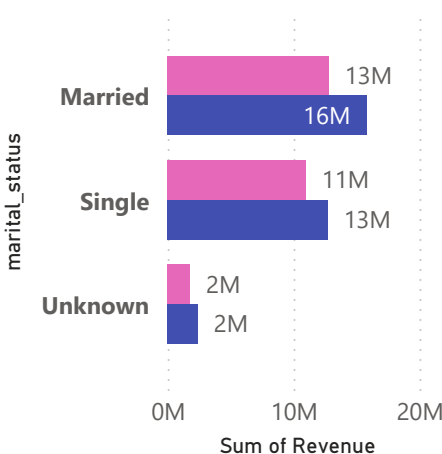
Top 5 States



Revenue by Dependent



Revenue by Marital Status



Revenue by Education

