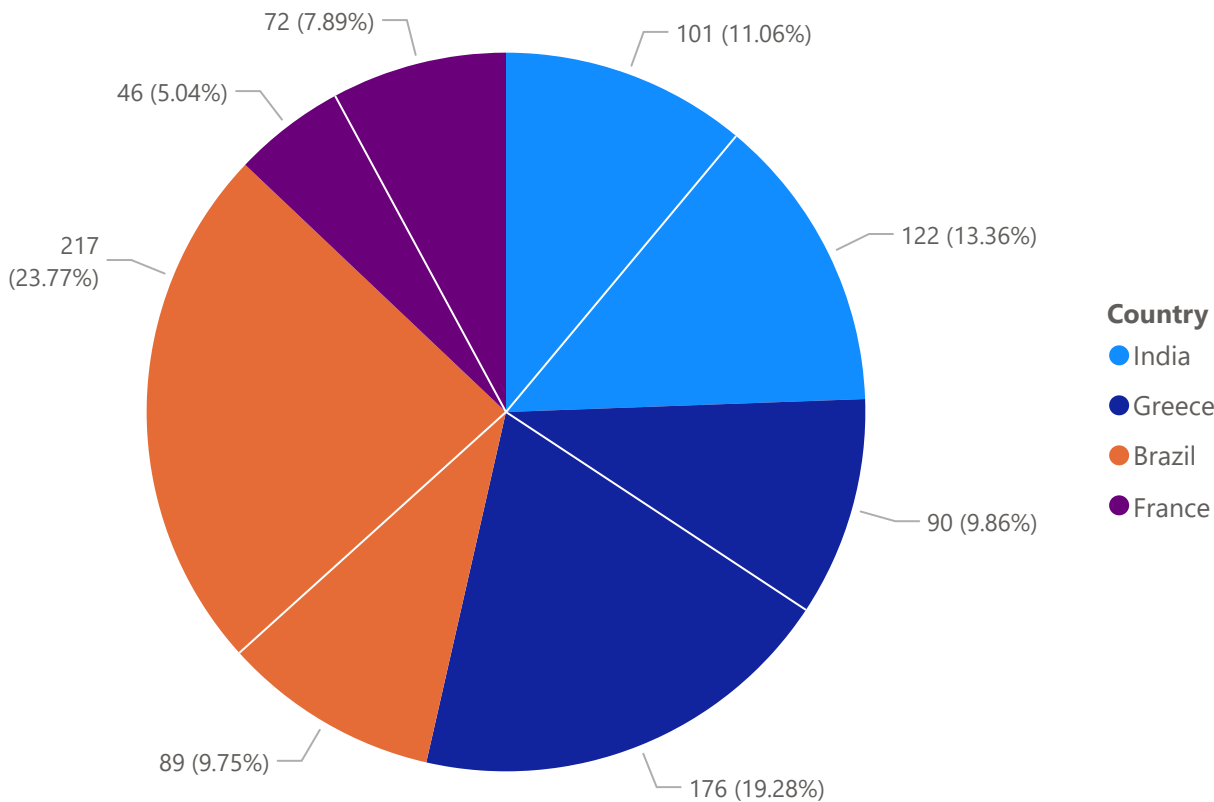


TASK - 1(PART 1)

Sum of AccountOwnerSeq and Sum of TerritorySeq by Country



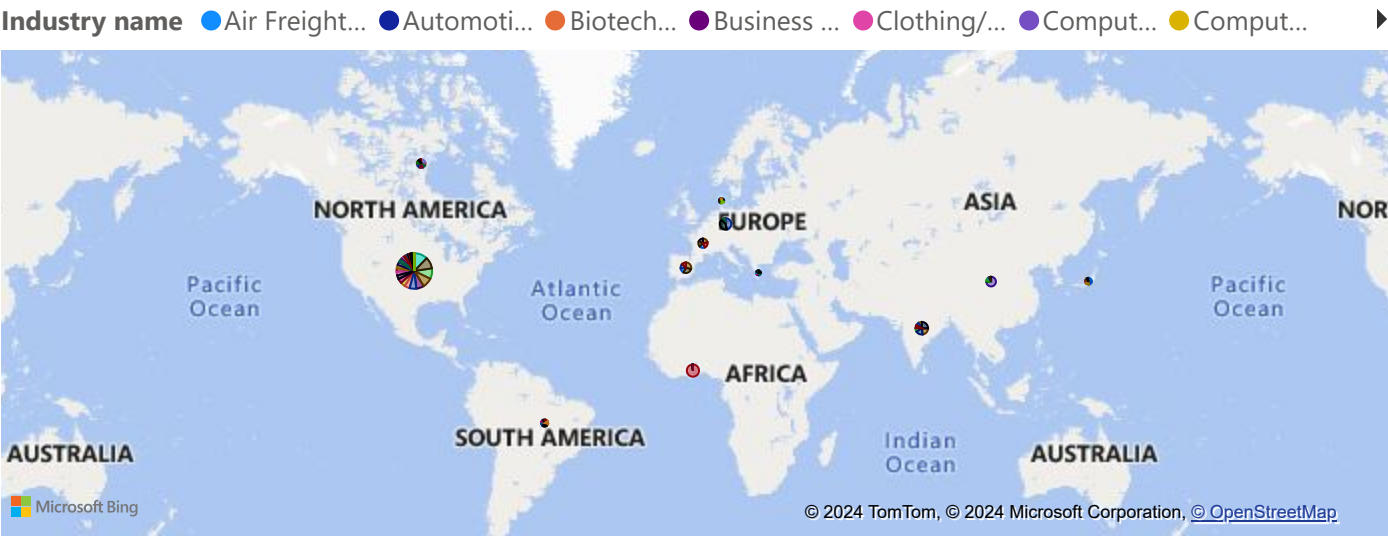
Country	Account Name
United States	Zulauf, Brekke and West
Brazil	Ziemann-Senger
Japan	Zboncak, Carter and Quigley
Germany	Zboncak Inc
Japan	Yost-Bins
United States	Yost, Predovic and Gaylord
United States	Wyman, Lubowitz and Armstrong
Denmark	Wunsch, Carter and Langosh
United States	Wunsch Inc
United States	Wuckert Inc
United States	Wisoky, Abshire and Ferry
United States	Windler-Wilderman
United States	Williamson Group
United States	Wilkinson, Beatty and Sanford
United States	Wilderman, Lehner and Runte
United States	Wilderman, Johnston and Nikolaus
United States	White, Littel and Nienow
United States	Weissnat Group
Denmark	Weber, Dicki and Jakubowski
Greece	Waters, Osinski and Runte
United States	Walsh-Pacocha
United States	Walker-Harvey
United States	Von-Johnston
Germany	Von, Bailey and Yundt

Country	Count of Account Number
Brazil	10
Canada	14
China	9
Denmark	14
France	5
Germany	8
Ghana	7
Greece	9
India	9
Japan	9
Spain	7
United States	199
Total	300

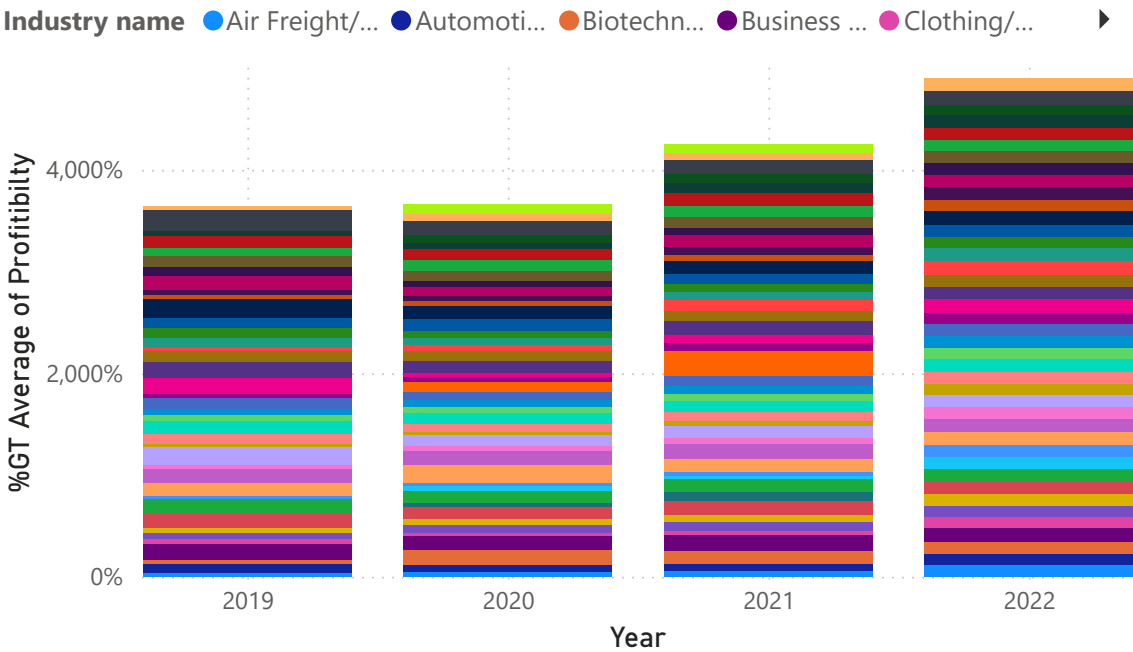
- Country
- ☐ Brazil
- ☐ Canada
- ☐ China
- ☐ Denmark
- ☐ France
- ☐ Germany
- ☐ Ghana
- ☐ Greece
- ☐ India
- ☐ Japan
- ☐ Spain
- ☐ United States

Task -1(Part 2)

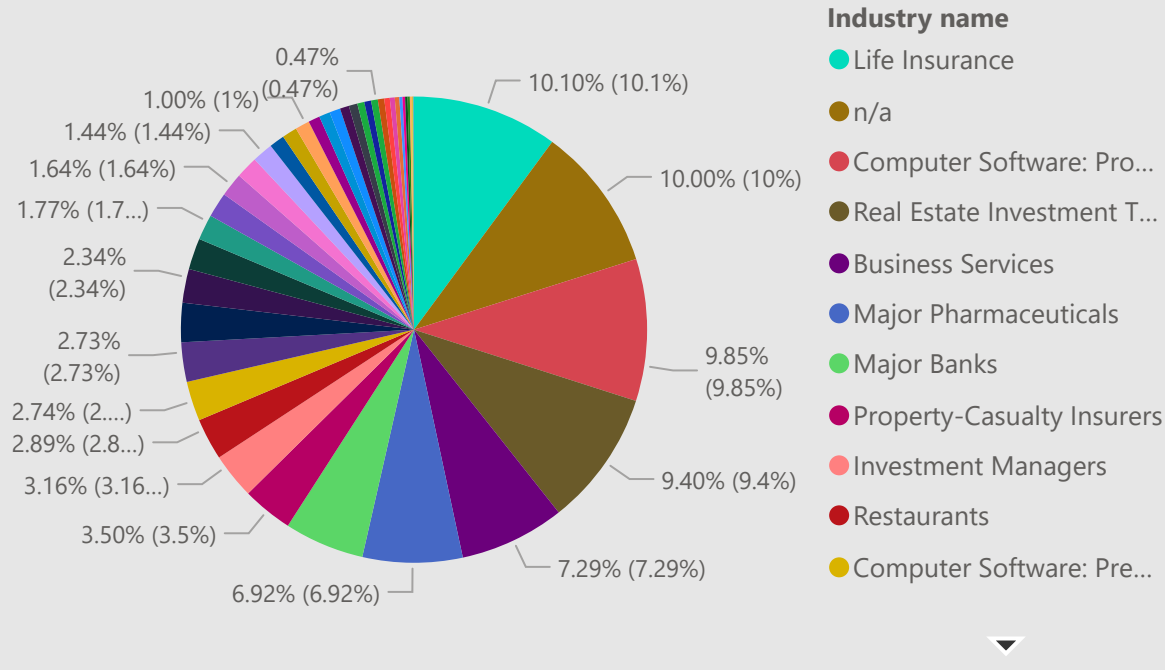
Sum of Value by Country and Industry name



%GT Average of Profitibilty by Year and Industry name



%GT Sum of Profitibilty by Industry name



Country-wise industry and average profitability margin (in Percentage %)

%GT Average of Profitibilty	Country	Industry name
58.15%	Denmark	Water Supply
122.76%	United States	Water Supply
81.53%	Brazil	Transportation Services
32.31%	Denmark	Transportation Services
60.00%	United States	Transportation Services
36.11%	Canada	Telecommunications Equipment
86.15%	Japan	Telecommunications Equipment
166.50%	United States	Telecommunications Equipment
88.42%	United States	Specialty Foods
42.00%	Brazil	Savings Institutions
121.15%	Denmark	Savings Institutions
94.98%	Germany	Savings Institutions
75.28%	Greece	Savings Institutions
100.00%		

- Country
- ☐ Brazil
 - ☐ Canada
 - ☐ China
 - ☐ Denmark
 - ☐ France
 - ☐ Germany
 - ☐ Ghana
 - ☐ Greece
 - ☐ India
 - ☐ Japan
 - ☐ Spain
 - ☐ United States