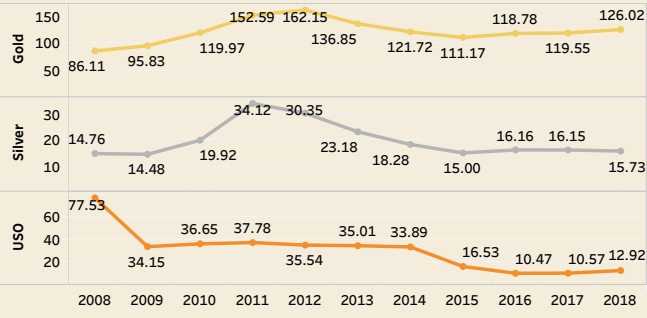


Commodity price dashboard

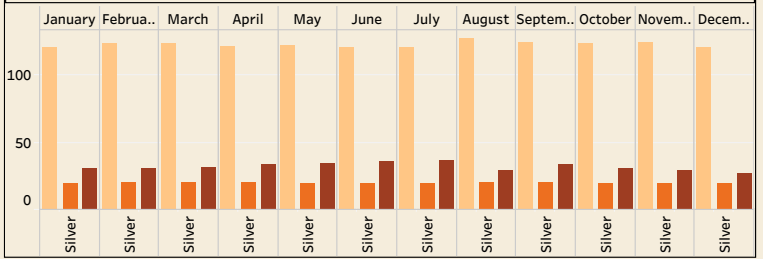
Commodity by year



Filter by year

All

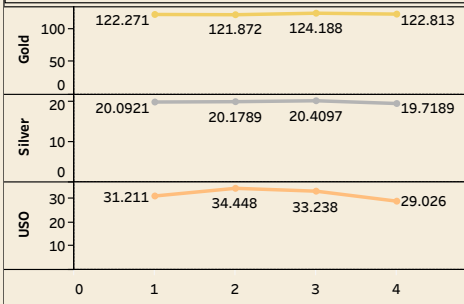
Commodity by month



Commodity by year and price

Year of Date	Gold	USD	Silver	Eur/Usd
2008	86.1	77.5	14.8	306.1
2009	95.8	34.1	14.5	312.2
2010	120.0	36.7	19.9	295.3
2011	152.6	37.8	34.1	308.5
2012	162.2	35.5	30.3	282.0
2013	136.9	35.0	23.2	293.8
2014	121.7	33.9	18.3	297.4
2015	111.2	16.5	15.0	247.5
2016	118.8	10.5	16.2	244.4
2017	119.5	10.6	16.2	245.8
2018	126.0	12.9	15.7	106.6

Commodity by quarter



Price by year

