

ROAD ACCIDENT ANALYSIS

Road Surface

Multiple selections

Weather Conditions

Fine

Total CY Casualties

128K

-10.2%

Total CY Accidents

96K

-0.10

CY Fatal Casualties

2K

-28.9%

CY Serious Casualties

18K

-13.7%

CY Slight Casualties

108K

-9.2%



Agricultural

255



Bike

10537



Bus

4356



Car

101903



Other

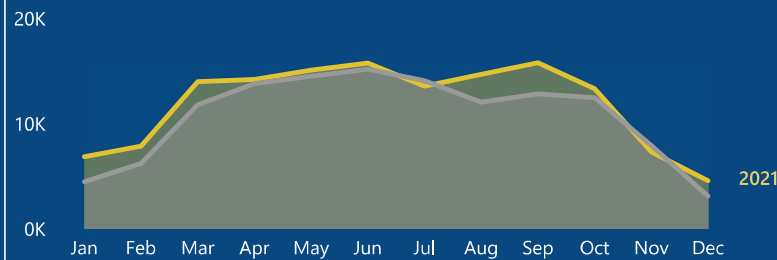
962



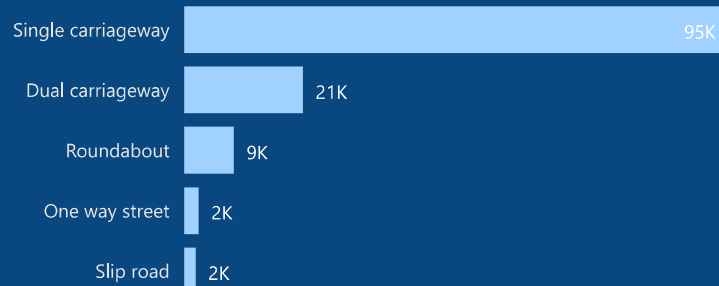
Van

10418

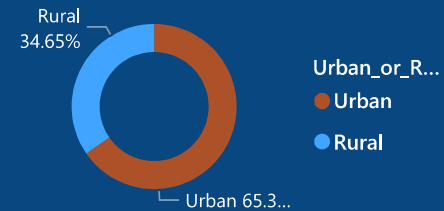
CY Casualties vs PY Casualties Monthly Trend



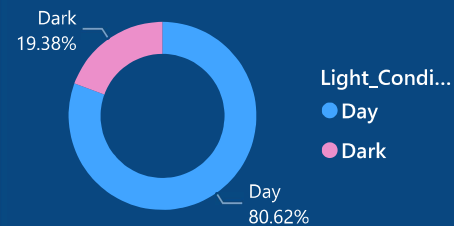
Casualties by Road Type



CY Casualties by Urban/Rural Area



CY Casualties by Light Conditions



Casualties by Location

