

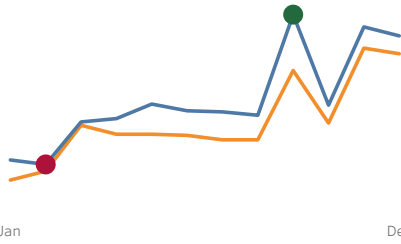


Customer Dashboard | 2022

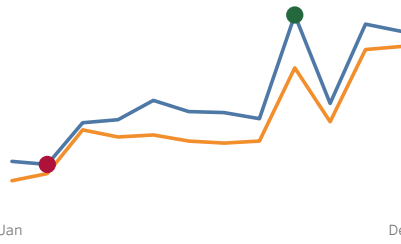


2022 Vs 2021 ● Highest ● Lowest

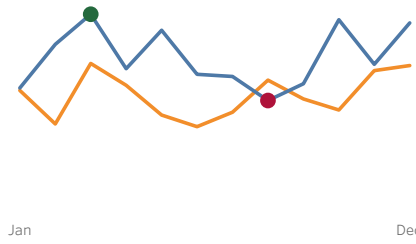
Total Customers
638
▲ 26.69% Vs Pyrs



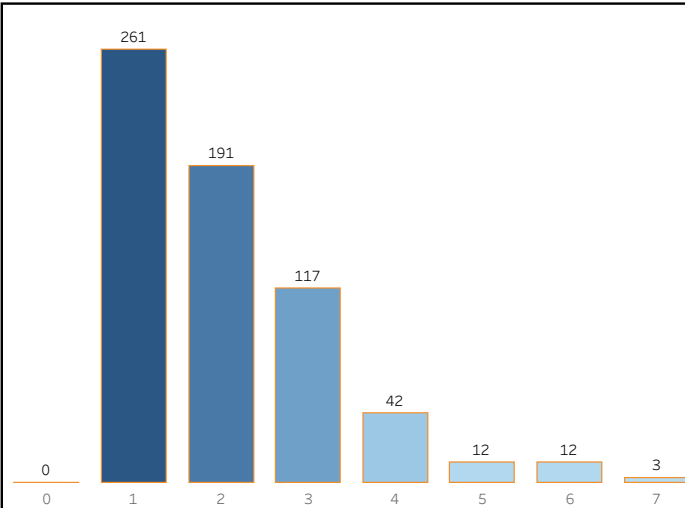
Total Orders
1315
▲ 26.69% Vs Pyrs



Total Customers per order
955
▲ 29.47% Vs Pyrs



Customer Distribution By Number of orders



Top 10 Customers

RANK	CUSTOMERS	LAST ORDER	2022 PROFITS	2022 SAL..	# OF ORDER..
INDEX()	Customer Name	Max. Order Date	CYRS Profits	CYRS Sales	Distinct count of CYRS Orders
#1	Tamara Chand	11/26/2022	\$8,765	\$18,344	2
#2	Adrian Barton	11/19/2023	\$4,748	\$10,404	3
#3	Sanjit Engle	12/21/2023	\$2,674	\$9,879	3
#4	Bill Shonely	6/20/2022	\$2,405	\$9,200	2
#5	Daniel Raglin	11/10/2023	\$2,338	\$5,792	2
#6	Karen Daniels	9/2/2022	\$2,319	\$6,317	3
#7	Christopher Conant	11/17/2023	\$2,083	\$11,901	3
#8	Dennis Pardue	1/6/2023	\$1,695	\$4,702	2
#9	Mark Cousins	11/26/2022	\$1,610	\$3,582	3
#10	Adam Bellavance	11/6/2023	\$1,568	\$4,801	3