

The project is divided into five different modules i.e.

1. Home



- Attendance:-

The screenshot shows the 'Attendance' module interface. At the top, there are five blue buttons: 'Attendance', 'Time Table', 'PracticalMarks', 'Final Marks', and 'Unit Marks'. The main heading is 'Attendance'. Below it, there is a label 'Student ID:s' followed by a text input field containing the placeholder 'Enter Student ID'. Underneath, there is a label 'SEMESTER:' followed by two radio buttons: '3rd Sem' and '4th Sem'. At the bottom, there is a 'GET' button.

- Time table

Attendance

Time Table

PracticalMarks

Final Marks

Unit Marks

Time Table

SEMESTER: ☐ 3rd Sem ☐ 4th Sem

GET

- Unit Marks

Attendance

Time Table

PracticalMarks

Final Marks

Unit Marks

Unit Marks

Student ID:

SEMESTER: ☐ 3rd Sem ☐ 4th Sem

GET

- Final marks

[Attendance](#)[Time Table](#)[PracticalMarks](#)[Final Marks](#)[Unit Marks](#)

Final Marks

Student ID:

SEMESTER: ☐ 3rd Sem ☐ 4th Sem

- Practical marks

[Attendance](#)[Time Table](#)[PracticalMarks](#)[Final Marks](#)[Unit Marks](#)

Practical Marks


Student ID:

SEMESTER: ☐ 3rd Sem ☐ 4th Sem

2. Faculty Login


STUDENT PORTAL

HOME UPDATE ADMIN ABOUT HELP



VIJAYA INSTITUTE OF TECHNOLOGY FOR WOMEN
ENIKEPADU,VIJAYAWADA
[Student Portal](#)

[FACULTY LOGIN PAGE](#)



Username

Password

Login

☒ Remember me


Cancel

Forgot [password?](#)

3. Administrator Login


STUDENT PORTAL

HOME UPDATE ADMIN ABOUT HELP



VIJAYA INSTITUTE OF TECHNOLOGY FOR WOMEN
ENIKEPADU,VIJAYAWADA
[Student Portal](#)

[ADMIN LOGIN](#)



Username

Password

Login

☒ Remember me


Cancel

Forgot [password?](#)

4.About

STUDENT PORTAL

HOME UPDATE ADMIN ABOUT HELP



ENTRANCE, VITWAWADA
Student Portal

Welcome to Student Management System

As students visits the official web portal of the board from different places to know their details at the same time the server becomes down and will not be accessed very soon. In this type of situation student management system can be used to VITW students

Features:

- Students can view their timetables of their semesters.
- Track student attendance and performance over time.
- A student can check their practical marks
- A student can check their unit marks.
- A student can check your final marks.
- Frequent updates of student information.
- No server issues

we will provide our student result management system with better experience to know your scores

hope you satisfied with our portal.If you have any quieries,please contact us:

Email: vitwbatch13@gmail.com

landline number : 751-320-0000

5.Help.

Welcome To The Help Center



As students visit the official web portal of the board from different places to know their details, they may not get proper information because of not knowing how to start up with this platform (as a fresher), at the same time the server becomes down and will not be accessed very soon. In this type of situation this Help centre can be used to VITW students. By visiting of this help centre, students may get information about:-