



Sales Report

Selecione a Data

01/09/2013

01/12/2014



118,73...

Soma de Sales

1,13 Mi

Unidades Vendidas

9,21 Mi

Soma de Discounts

9,21 Mi

Soma de Discounts

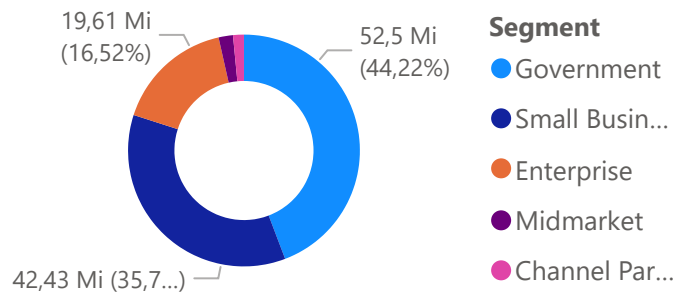
101,83...

Soma de COGS

Soma de Sales por Mês



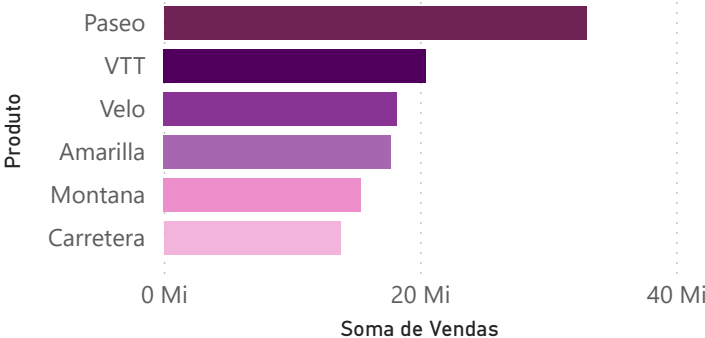
Sales x Segment



Bar Chart

Por Chart

Soma de Vendas por Produto



Sales x Country



Treemap

Map chat

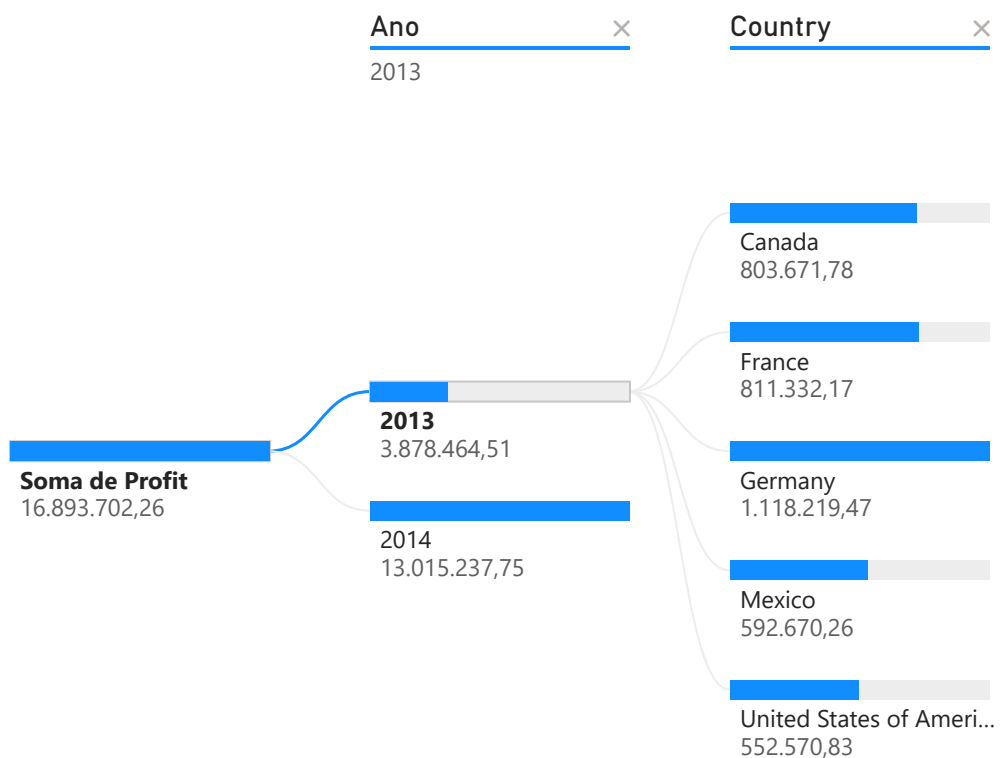


Report de Lucro Detalhado

Ano

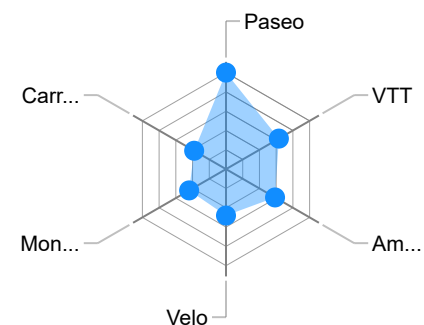
2013

2014




Soma de Profit por Product

Axis ● Soma de Profit



Soma de Profit por Segment



Soma de Profit por Trimestre

