

# HR ANALYTICS DASHBOARD

Department

Human Resources

Research & Development

Sales

Total  
Employees  
**1470**

Attritioncount  
**237**

Attritionrate  
**16%**

avg age of  
employee  
**37**

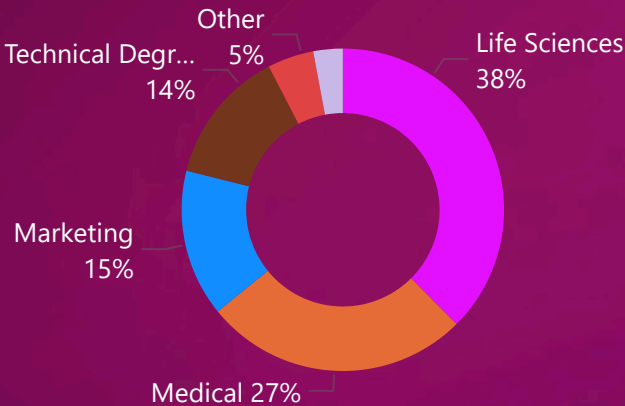
avg salary  
**7K**

avg years  
**7**

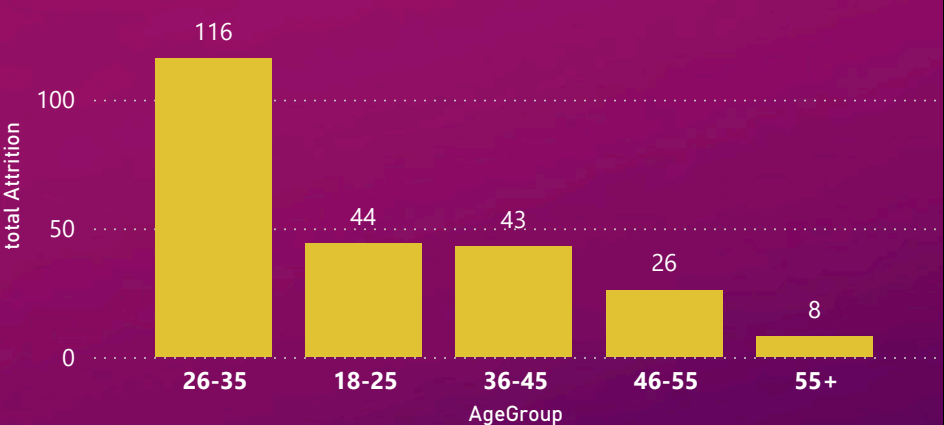
Male

Female

total attrition by EducationField



total Attrition by AgeGroup

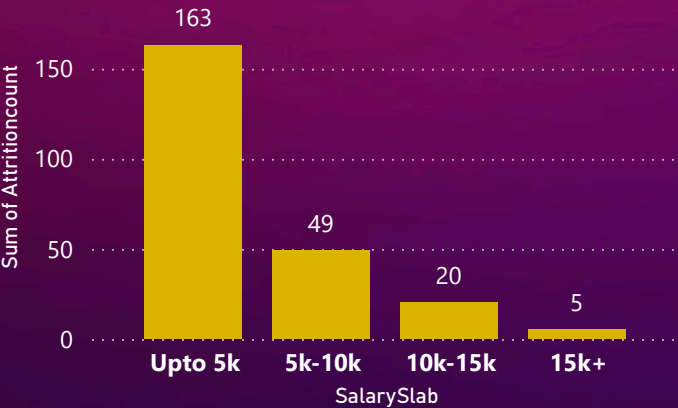


JobRole

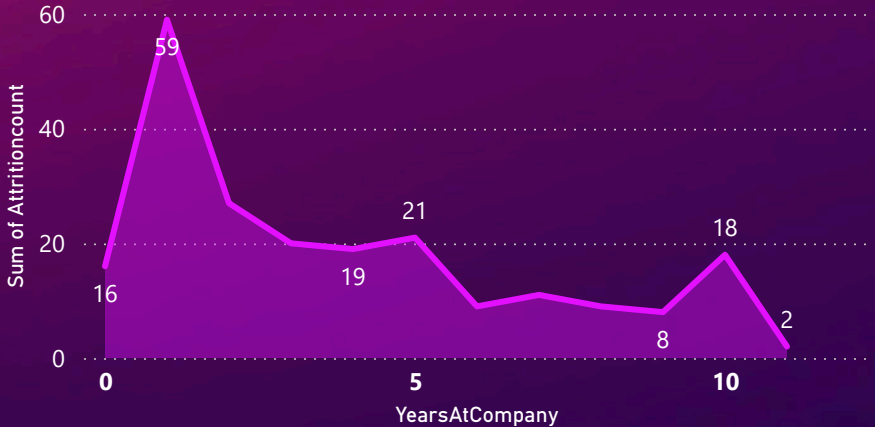
Healthcare Representative  
Human Resources  
Laboratory Technician  
Manager  
Manufacturing Director  
Research Director  
Research Scientist  
Sales Executive  
Sales Representative

	1	2	3	4	Total
Healthcare Representative	2	2	1	4	9
Human Resources	5	2	3	2	12
Laboratory Technician	20	8	21	13	62
Manager	1	2	1	1	5
Manufacturing Director	2	2	4	2	10
Research Director	0	1	1	0	2
Research Scientist	13	10	15	9	47
Sales Executive	16	9	18	14	57
Sales Representative	7	10	9	7	33
Total	66	46	73	52	237

Sum of Attritioncount by SalarySlab



Sum of Attritioncount by YearsAtCompany



Sum of Attritioncount by JobRole

