



# Coffee Shop Analysis

149K

Total Transactions

214K

Quantity Sold

1185

Avg. Product Sold Per Day

698.8K

Total Revenue

Clear all..

store\_location

All

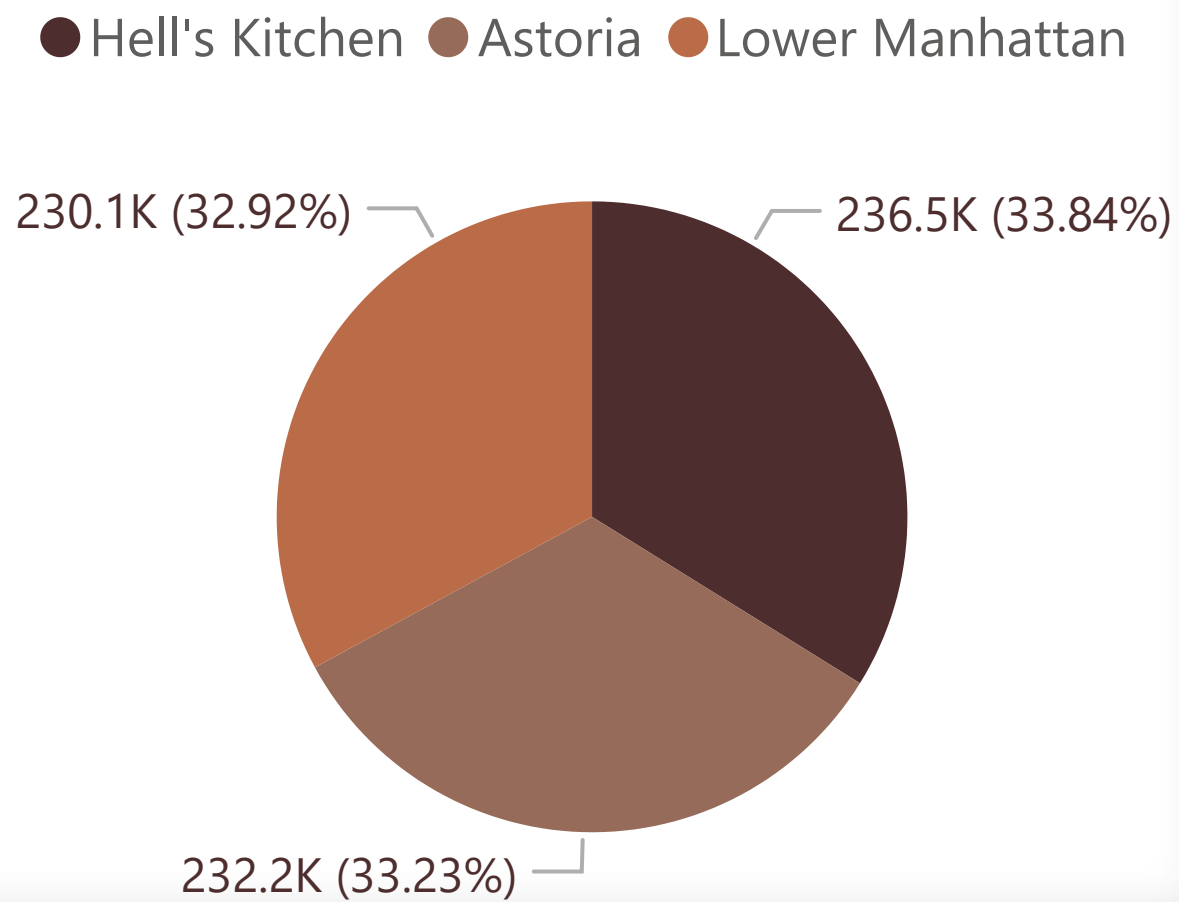
product\_category

All

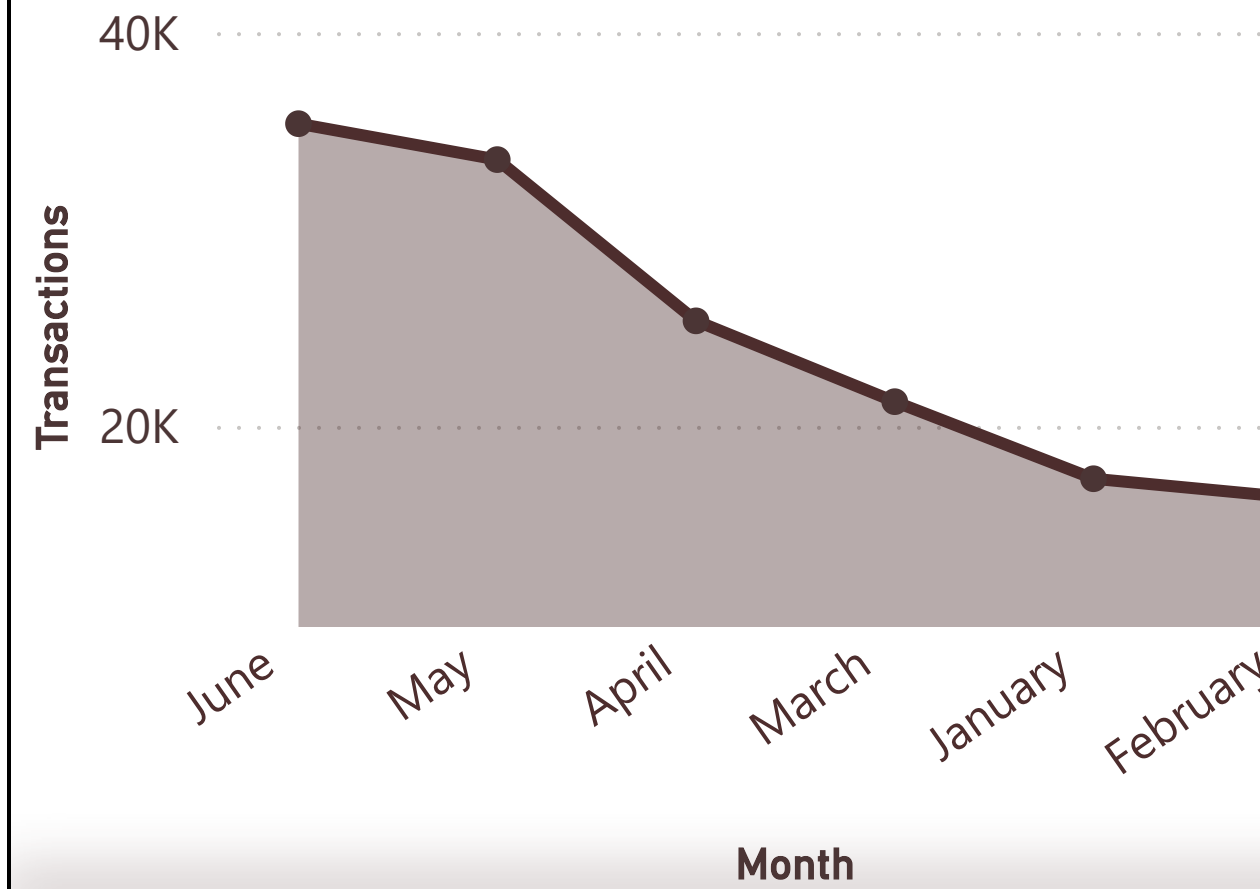
product\_type

All

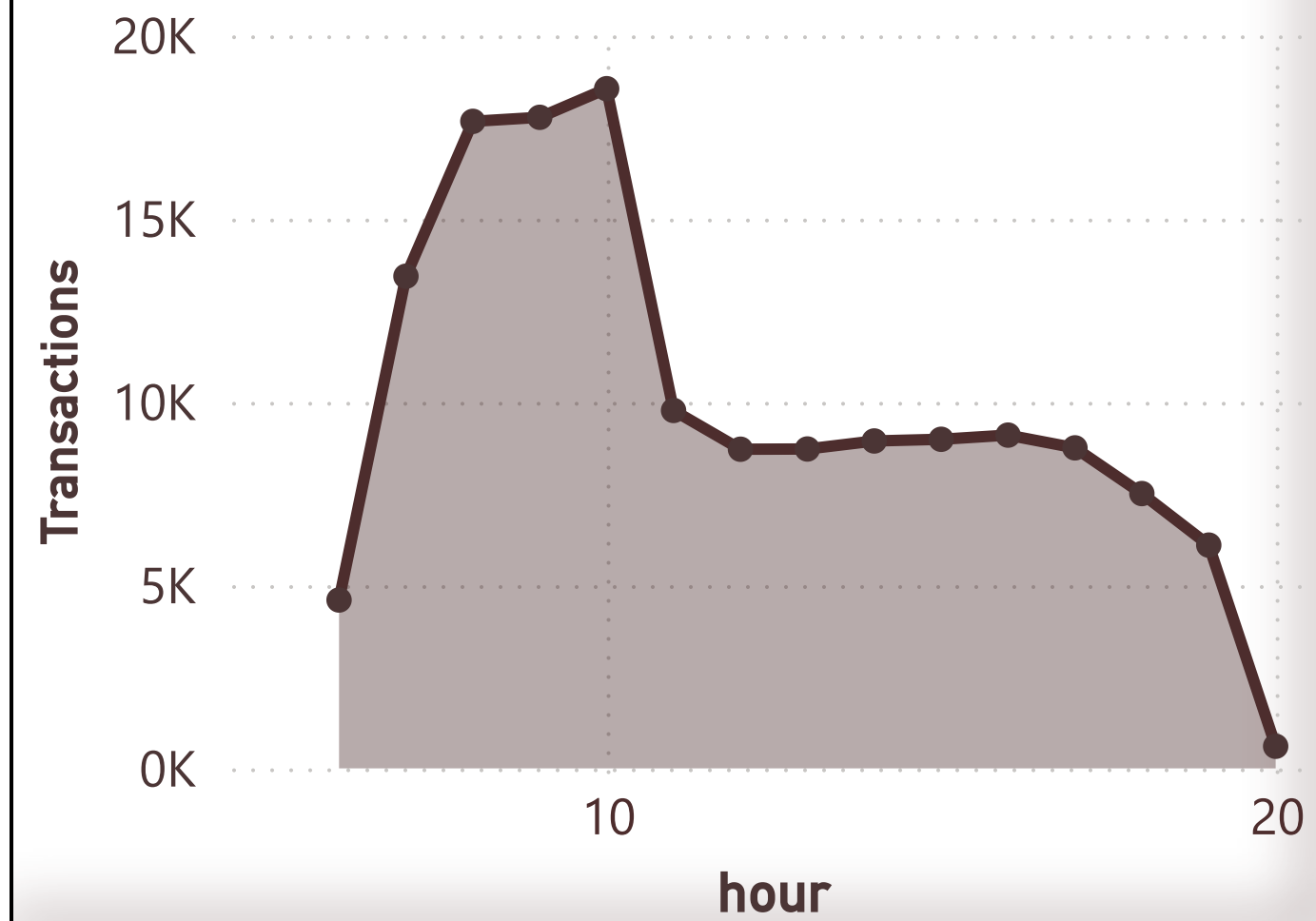
Revenue by store\_location



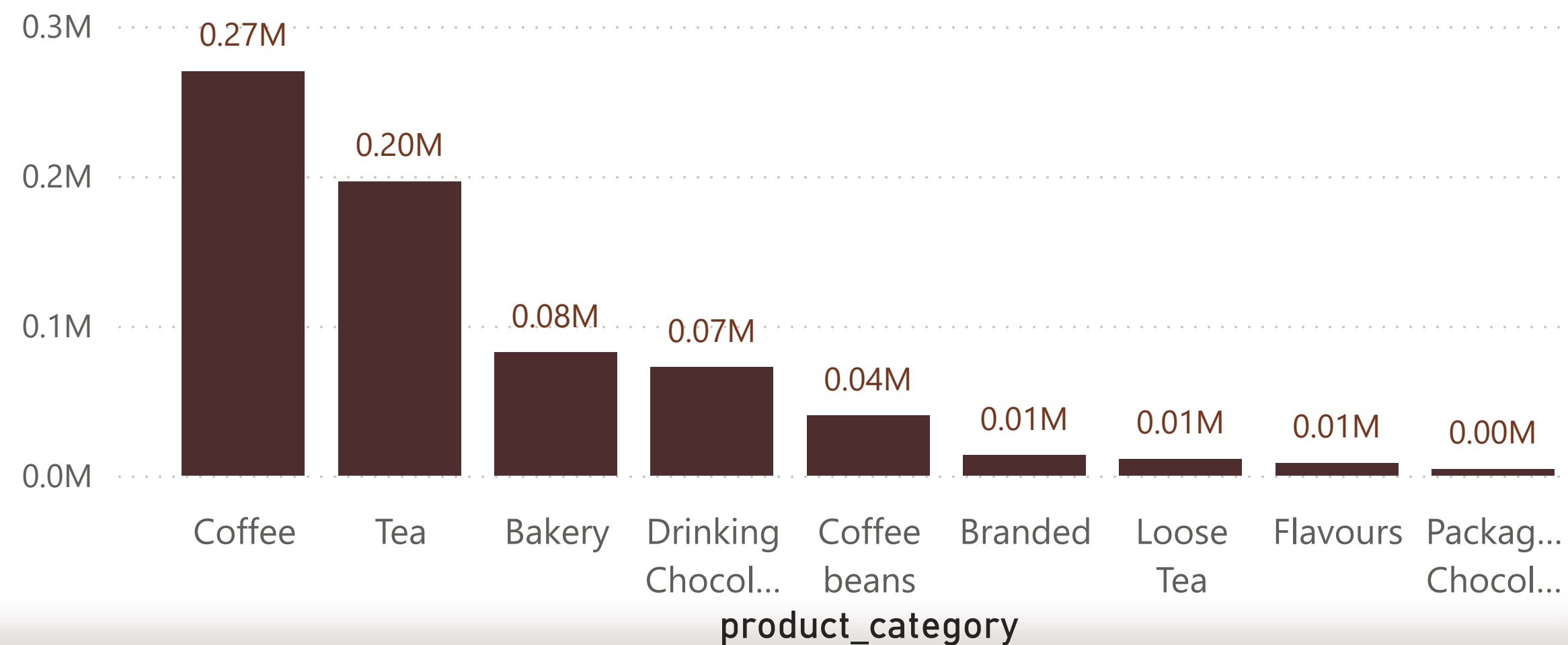
Transactions, Quantity and Revenue by Month



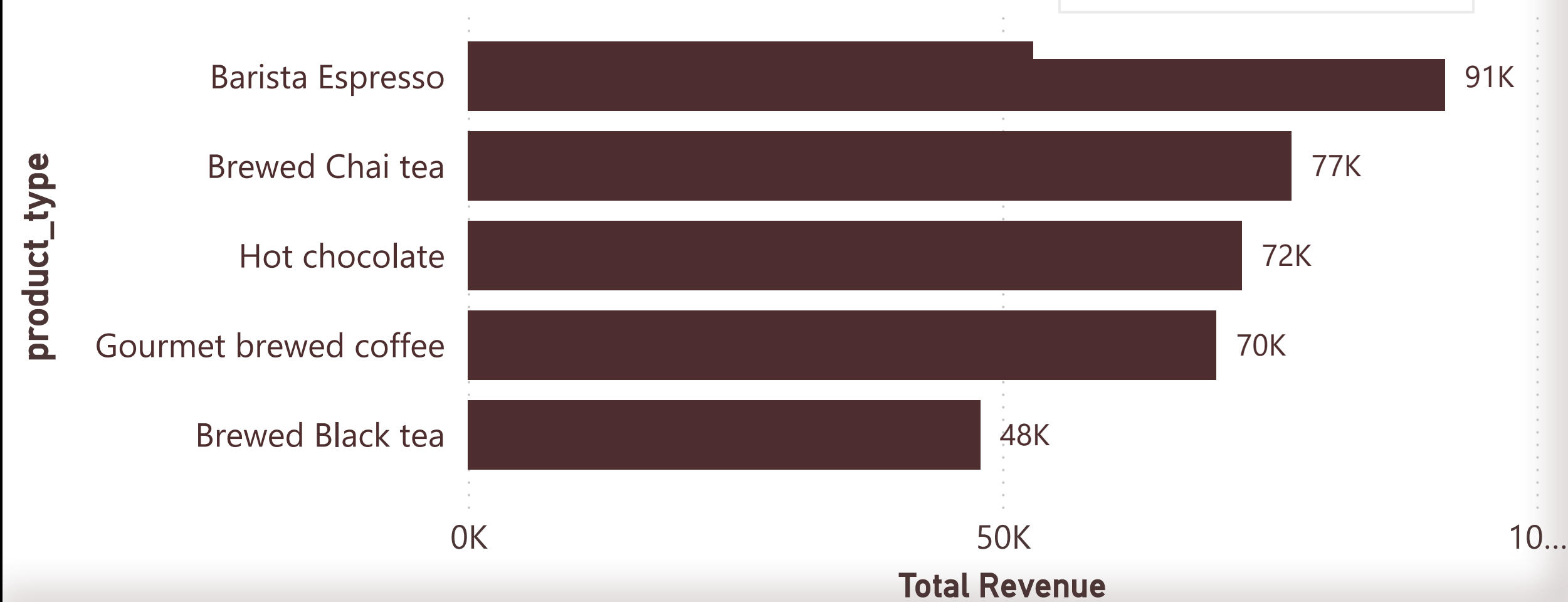
Transactions, Quantity and Revenue by hour



Revenue by product\_category



Top 5 Product Type



order_date	transaction_id	product_id	store_location	product_type	product_category	transaction_qty	unit_price	transaction_amount
1/1/2023	1	32	Lower Manhattan	Gourmet brewed coffee	Coffee	2	3.00	6.00
1/1/2023	2	57	Lower Manhattan	Brewed Chai tea	Tea	2	3.10	6.20
1/1/2023	3	59	Lower Manhattan	Hot chocolate	Drinking Chocolate	2	4.50	9.00
1/1/2023	4	22	Lower Manhattan	Drip coffee	Coffee	1	2.00	2.00
1/1/2023	5	57	Lower Manhattan	Brewed Chai tea	Tea	2	3.10	6.20
1/1/2023	6	77	Lower Manhattan	Scone	Bakery	1	3.00	3.00
1/1/2023	7	22	Lower Manhattan	Drip coffee	Coffee	1	2.00	2.00
1/1/2023	8	28	Lower Manhattan	Gourmet brewed coffee	Coffee	2	2.00	4.00
1/1/2023	9	39	Lower Manhattan	Barista Espresso	Coffee	1	4.25	4.25
1/1/2023	10	58	Lower Manhattan	Hot chocolate	Drinking Chocolate	2	3.50	7.00
1/1/2023	11	56	Lower Manhattan	Brewed Chai tea	Tea	1	2.55	2.55
1/1/2023	12	33	Lower Manhattan	Gourmet brewed coffee	Coffee	2	3.50	7.00
1/1/2023	13	51	Lower Manhattan	Brewed Black tea	Tea	1	3.00	3.00
1/1/2023	14	57	Lower Manhattan	Brewed Chai tea	Tea	1	3.10	3.10
1/1/2023	15	87	Lower Manhattan	Barista Espresso	Coffee	2	3.00	6.00
1/1/2023	16	47	Lower Manhattan	Brewed Green tea	Tea	2	3.00	6.00
1/1/2023	17	79	Lower Manhattan	Scone	Bakery	1	3.75	3.75
1/1/2023	18	42	Hell's Kitchen	Brewed herbal tea	Tea	1	2.50	2.50
1/1/2023	19	59	Hell's Kitchen	Hot chocolate	Drinking Chocolate	2	4.50	9.00
1/1/2023	20	61	Hell's Kitchen	Hot chocolate	Drinking Chocolate	1	4.75	4.75
1/1/2023	21	33	Hell's Kitchen	Gourmet brewed coffee	Coffee	2	3.50	7.00
1/1/2023	22	56	Lower Manhattan	Brewed Chai tea	Tea	2	2.55	5.10
1/1/2023	23	69	Lower Manhattan	Biscotti	Bakery	1	3.25	3.25
Total						214470		

Date▲	Total Revenue	Cumulative Revenue
1/1/2023	2508.2	2,508.20
1/2/2023	2403.4	4,911.55
1/3/2023	2565.0	7,476.55
1/4/2023	2220.1	9,696.65
1/5/2023	2418.9	12,115.50
1/6/2023	2273.9	14,389.35
1/7/2023	2619.7	17,009.00
1/8/2023	2638.5	19,647.53
1/9/2023	2676.6	22,324.14
1/10/2023	2685.7	25,009.79
1/11/2023	2555.8	27,565.54
1/12/2023	2327.7	29,893.24
1/13/2023	3033.6	32,926.84
1/14/2023	2682.5	35,609.35
1/15/2023	3167.7	38,777.06
1/16/2023	2829.2	41,606.22
1/17/2023	3285.8	44,892.02
1/18/2023	2736.0	47,627.98
1/19/2023	2913.7	50,541.66
1/20/2023	2603.7	53,145.39
1/21/2023	3082.9	56,228.24
1/22/2023	2367.3	58,595.57
1/23/2023	2853.2	61,448.72
Total	698812.3	698,812.33

