

FILTER PANEL

Outlet Location Type

All

Outlet Size

All

Item Type

All

\$1.20M

TOTAL SALES



\$141

AVERAGE SALES



8523

NO OF ITEMS

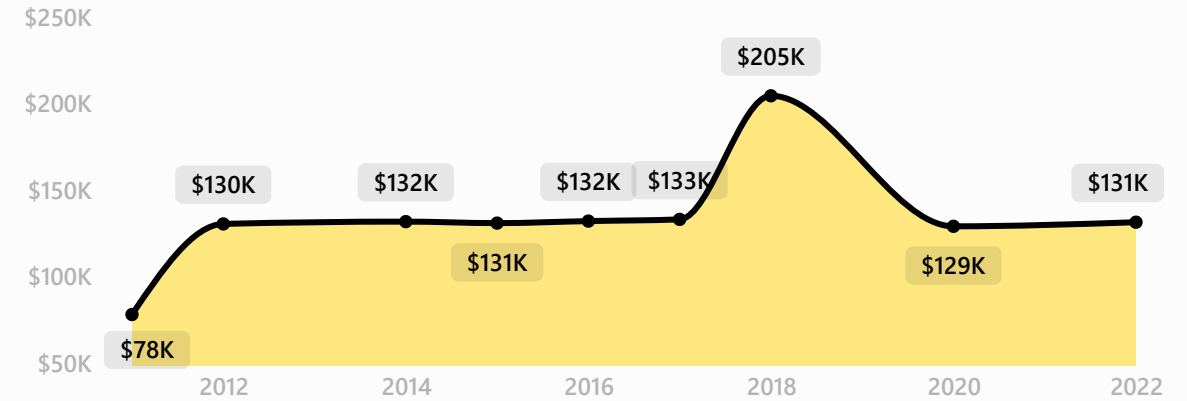


3.9

AVERAGE RATINGS

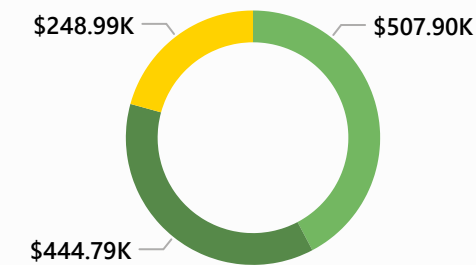


OUTLET ESTABLISHMENT

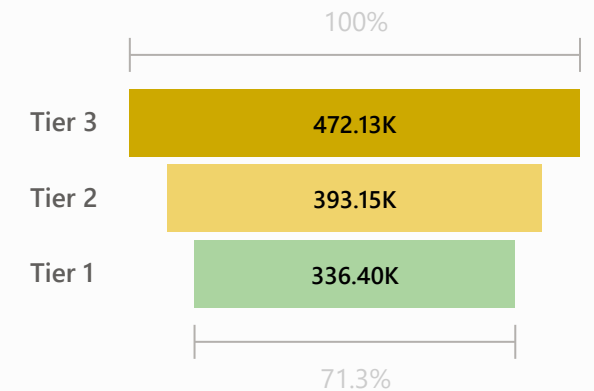


OUTLET SIZE

● Medium ● Small ● High



OUTLET LOCATION

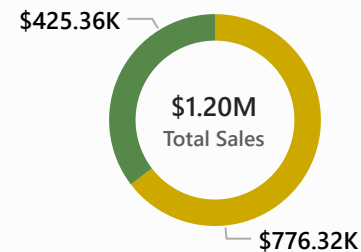


OUTLET TYPE

| Outlet Type | Total Sales | Number of Items | Average Sales | Average Rating | Item Visibility |
|-------------------|-------------|-----------------|---------------|----------------|-----------------|
| Grocery Store | \$151.94K | 1083 | \$140 | 4 | 0.10 |
| Supermarket Type1 | \$787.55K | 5577 | \$141 | 4 | 0.06 |
| Supermarket Type2 | \$131.48K | 928 | \$142 | 4 | 0.06 |
| Supermarket Type3 | \$130.71K | 935 | \$140 | 4 | 0.06 |

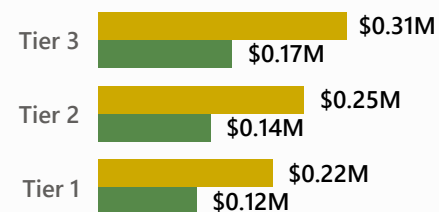
FAT CONTENT

● Low Fat ● Regular



FAT BY OUTLET

● Low Fat ● Regular



ITEM TYPE

