

PIZZA SALES REPORT

JAN/15 - DEC/15

pizza_category

All

order_date

01-01-2015

31-12-2015

HOME

BEST/WORST SELLERS

BUSIEST DAYS & TIMES

DAYS

Orders are Highest on Weekends, Friday/Saturday Evenings

MONTHLY

There is maximum orders from

SALES PERFORMANCE

CATEGORY

Classic category contributes to maximum sales & total orders

SIZE

Large size pizza contributes to maximum sales

817.86K

Total Revenue

38.31

Avg Order Value

49,574

Total Pizzas Sold

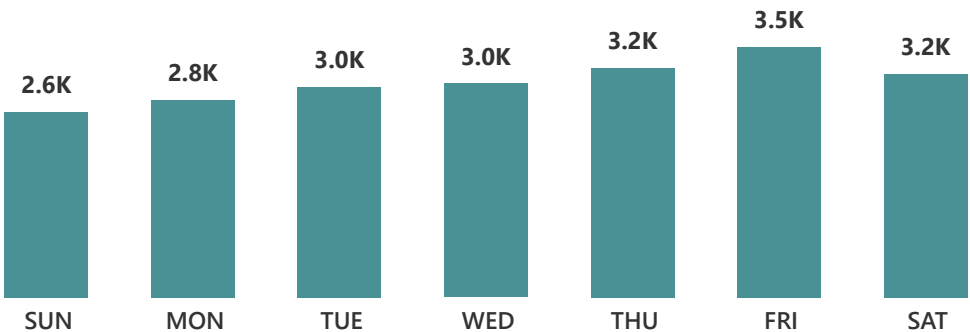
21350

Total Orders

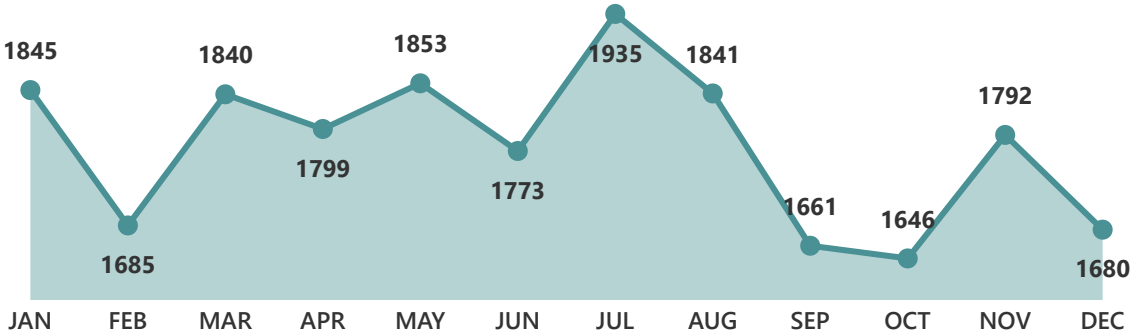
2.32

Avg pizzas per order

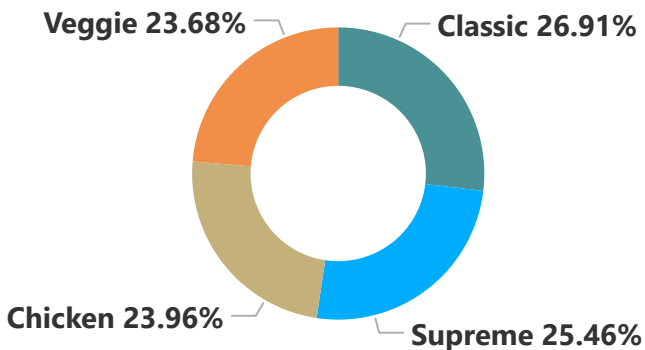
Total Orders by Order Day



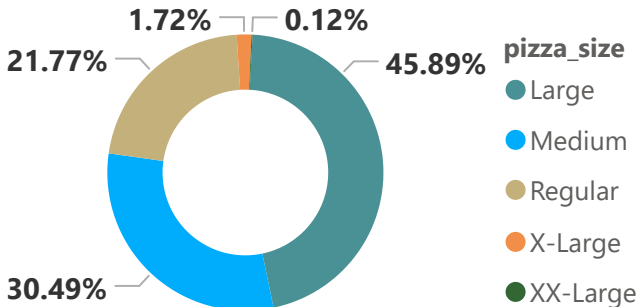
Total Orders by Order Month




Total Revenue by pizza_category



Total Revenue by pizza_size



Total Pizzas Sold by pizza_category



HOME

BEST/WORST SELLERS

BEST SELLER

REVENUE

The Thai Chicken pizza contributes to maximum revenue.

QUANTITY

The Classic Deluxe Pizza contributes to maximum total quantities.

TOTAL ORDERS

The classic Deluxe Pizza contributes to maximum total orders.

SALES PERFORMANCE

REVENUE

The Brie Carre pizza contributes to minimum revenue.

QUANTITY

The Brie Carre Pizza contributes to minimum total quantities.

TOTAL ORDERS

The Brie Carre Pizza contributes to minimum total orders.

