



# UBER TRIP ANALYSIS

Date

01-06-2024

City

All

🚗

103.7K

Total booking

\$1.6M

Total booking value

\$15

Average booking amount

349K Miles

Total trip distance

3 Miles

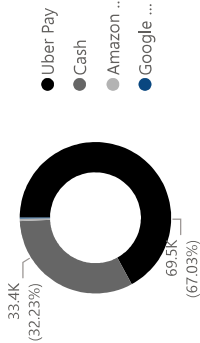
Average trip Distance

16min

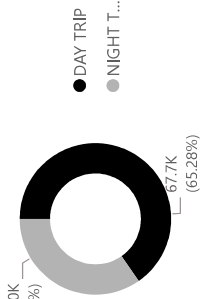
Avg trip time

Total booking	Total booking value	Total trip distance
---------------	---------------------	---------------------

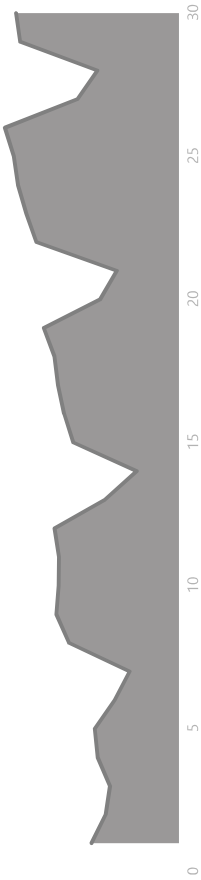
Total booking by Payment\_type



Total booking by Trip Type (DAY/NIGHT)



Total booking by Day



## Location Analysis

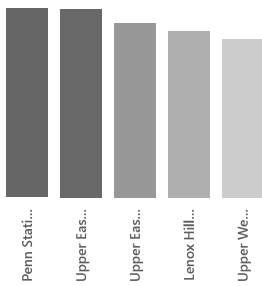
Most frequent pickup point

Penn Station/Madison Sq West

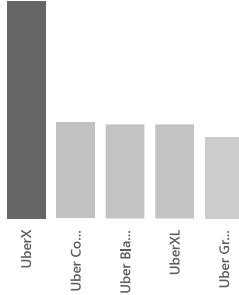
Most frequent dropoff point

Upper East Side North

Total booking by Location



Most Preferred Vehicle for Location Pickup by Vehicle



## Vehicle Trip Analysis

Vehicle	Total booking value	Total booking	Average booking amount	Total trip distance
Uber Black	\$2,50,192.5	16710.0	\$15	56K Miles
Uber Comfort	\$2,53,995.5	17078.0	\$15	57K Miles
Uber Green	\$2,16,180.8	14498.0	\$15	49K Miles
UberX	\$5,83,879.6	38744.0	\$15	131K Miles
UberXL	\$2,49,424.4	16698.0	\$15	56K Miles
Total	\$15,53,672.8	103728.0	\$15	349K Miles