

# Crop Production Dashboard

Crop Year

All

District

All

State

All

Total Area

2.95bn

Total Season

6

Total State

33

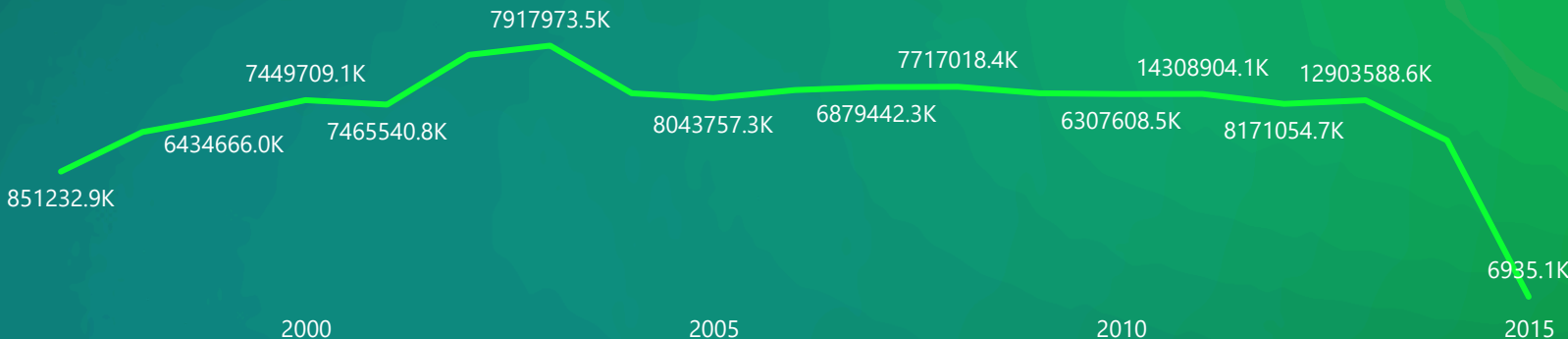
Total District

646

Total Production

141.18bn

Crop by Year

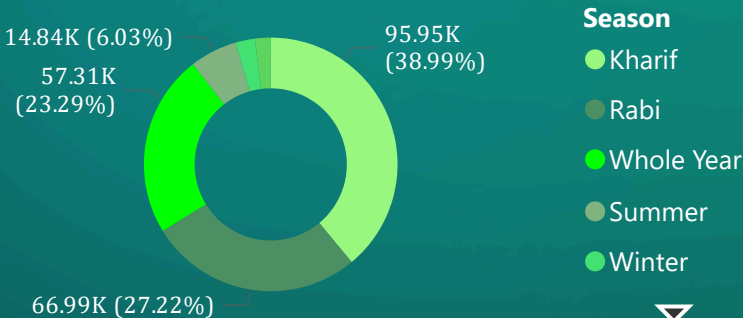


Crop

Sum of Area

Other Dry Fruit	7.00
Apple	9.00
Litchi	25.00
Peach	42.00
Ber	118.00
Peas (vegetable)	168.00
Ribbed Guard	714.00
Total	2,953,786,189.17


Crop by Season



Crop by District



Crop by State



# Crop Production Dashboard

District

All

State

All

Total Area

2.95bn

Total Season

6

Total State

33

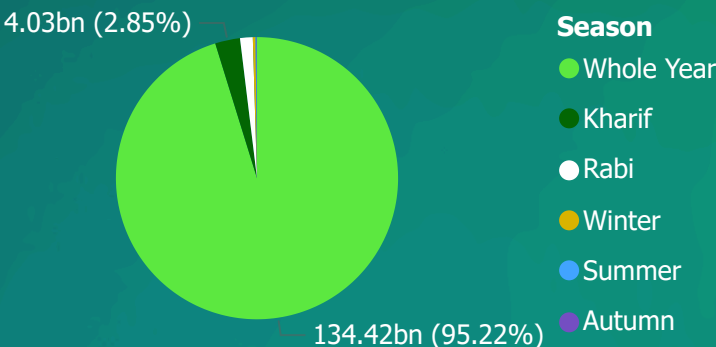
Total District

646


Total Production

141.18bn

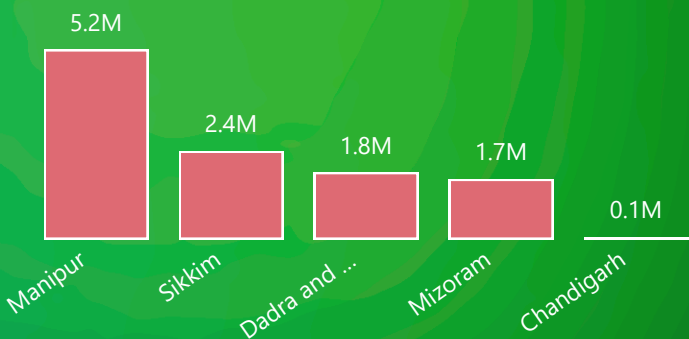
Production by Season




Top 5 Production by State




Bottom 5 Production by State



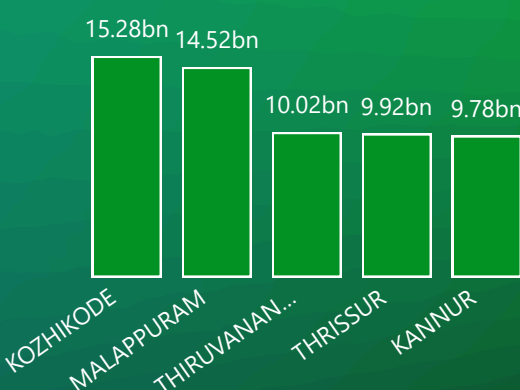
Production by State



Production by District



Top 5 Production by District



Bottom 5 Production by District

