



267

Count of Adverse Event

468

Sum of Dose Number

Location

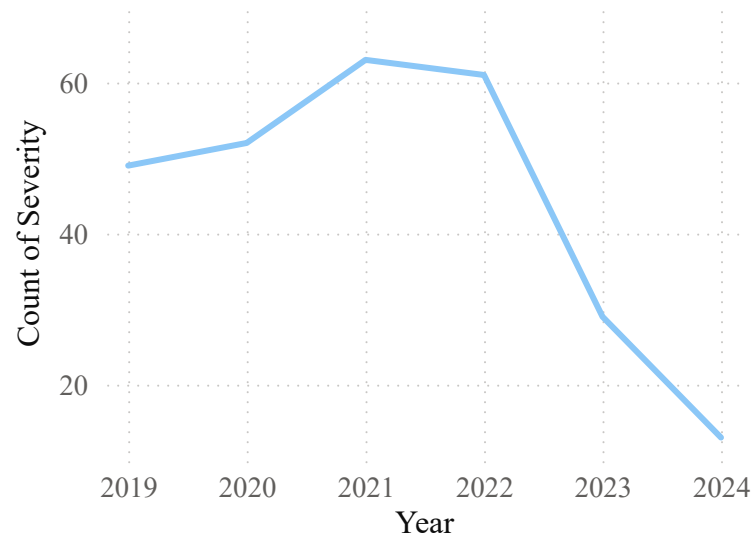
Search



Location

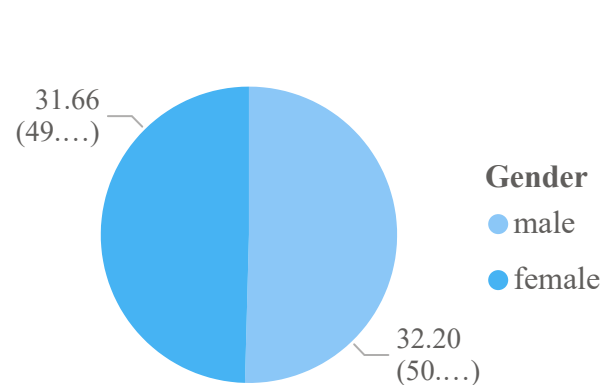


Count of Severity by Year

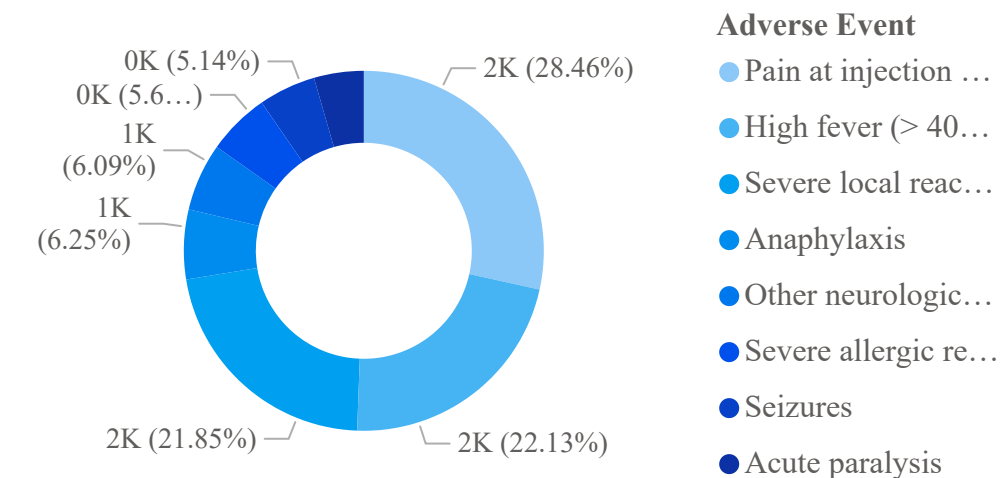


Year	Vaccine Type	Age	Outcome	Severity	Gender
2019	DTP	2	Resolved	Low	female
2019	DTP	2	Resolved	Mid	female
2019	DTP	2	Resolved	Mid	male
2019	Hepatitis A	18	Resolved	Mid	male
2019	Hepatitis A	25	Resolved	High	female
2019	Hepatitis A	28	Resolved	High	female
2019	Hepatitis A	32	Resolved	High	female
2019	Influenza	34	Resolved	Low	male
2019	Influenza	45	Resolved	Low	female
2019	Influenza	48	Resolved	Low	male
2019	Influenza	50	Resolved	Mid	female
2019	Influenza	55	Resolved	Low	male
2019	Japanese Encephalitis	12	Resolved	Low	male

Average of Age by Gender



Sum of Age by Adverse Event



Count of Severity by Vaccine Type

