

Credit Card Transaction Report

Week Start Date

All

Card Category

All

Revenue

57M

Transaction

46M

Count

667K

Interest

7.98M

F

M


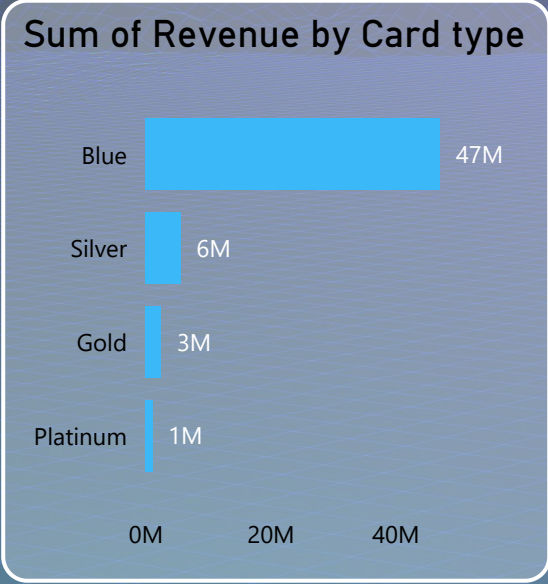
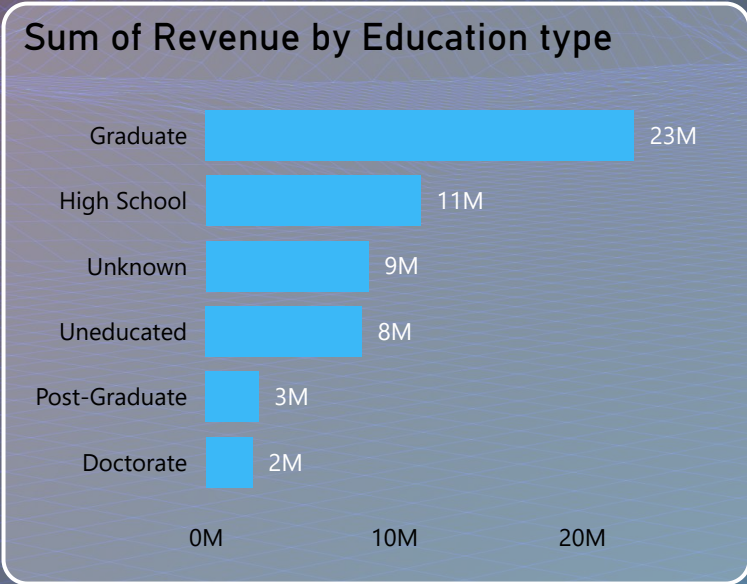
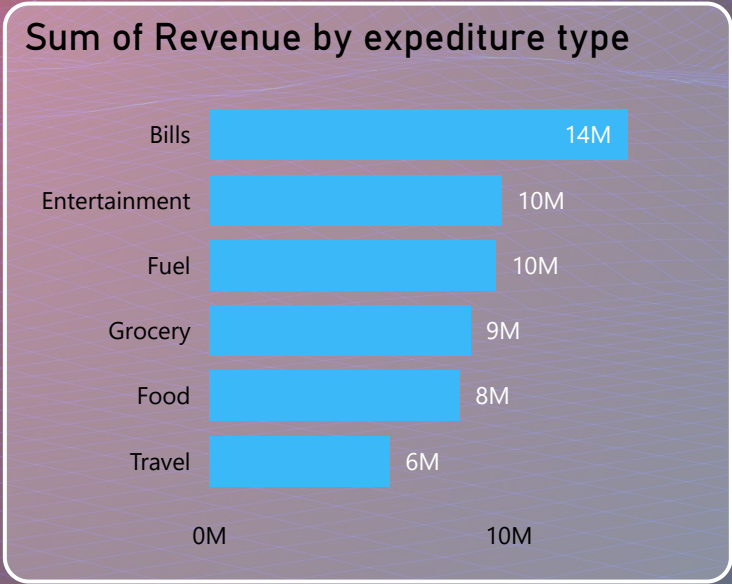
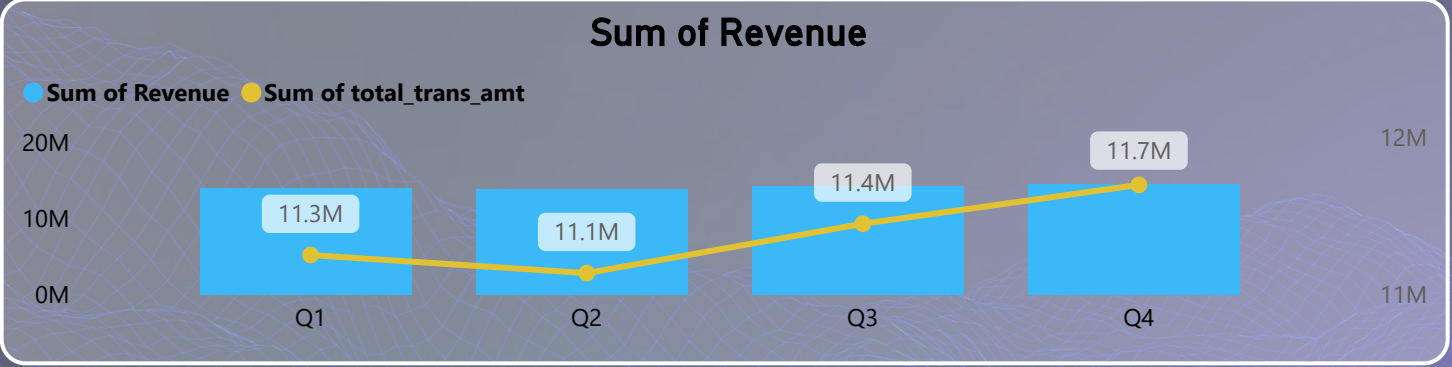
Q4

Q3

Q2

Q1

card category	Revenue	Transaction	interest Earned
Blue	47188612	37840749	6,614,172.62
Gold	2533682	2091362	384,755.16
Platinum	1135608	953314	161,629.05
Silver	5659109	4647596	821,922.98
Total	56517011	45533021	7,982,479.81



Credit Card Customer Report

Week

All

Card category

All

Revenue

57M

Interest

8M

Income

588M

Satisfaction

33K

Marital Status



Married



Single



Unknown

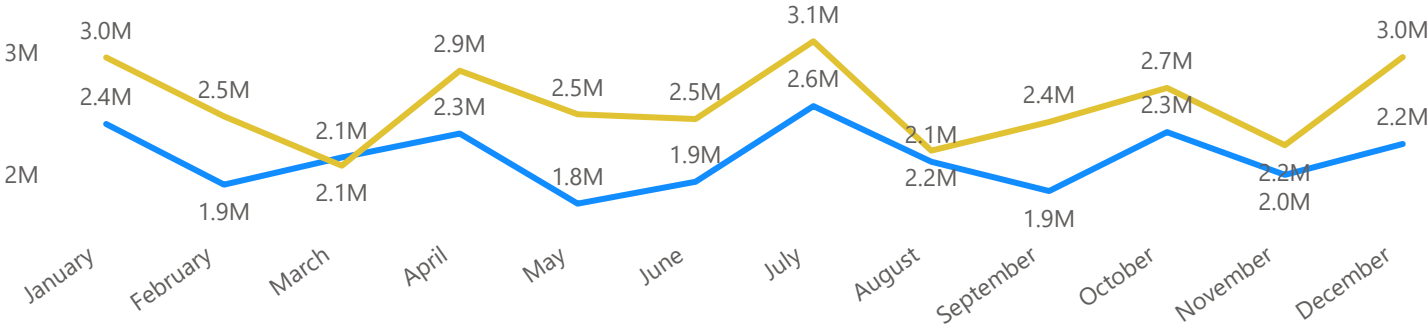
M

31M

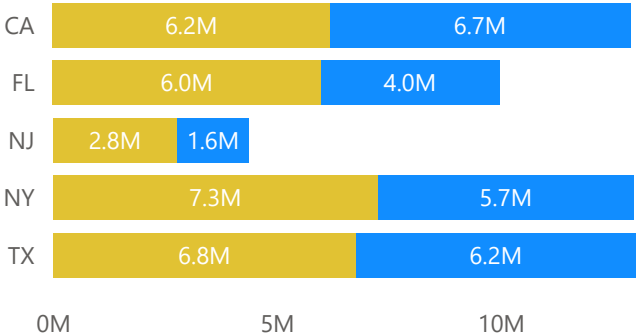
F

26M

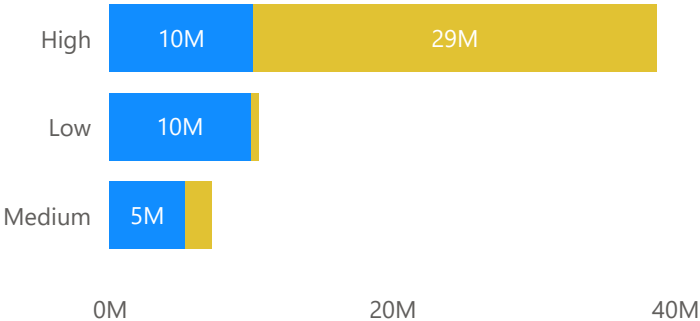
Sum of Revenue by Month



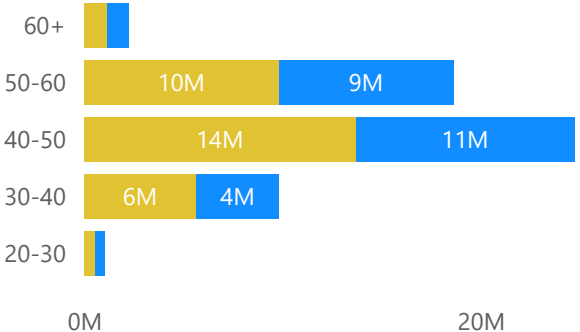
Sum of Revenue Education



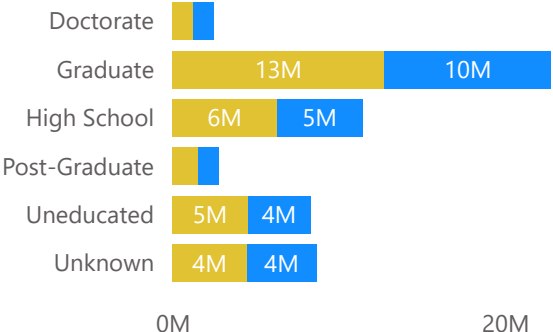
Sum of Revenue by Income



Sum of Revenue Age



Sum of Revenue Education



Q4

Q3

Q1

Q2

week_num	week_num_N	Sum of Revenue	current_week_revenue	previous_week_revenue	wow_revenue
Week-1	1	1035629	1035629		
Week-2	2	1053089	1053089	1035629	1.69%
Week-3	3	1148250	1148250	1053089	9.04%
Week-4	4	1071919	1071919	1148250	-6.65%
Week-5	5	1064578	1064578	1071919	-0.68%
Week-6	6	1121745	1121745	1064578	5.37%
Week-7	7	1099909	1099909	1121745	-1.95%
Week-8	8	1071542	1071542	1099909	-2.58%
Week-9	9	1093502	1093502	1071542	2.05%
Total		56517011	1201601	933134	28.77%