

Top repositories

Find a repository...

New

nnanthieey/tnsdngenai

Home

[Send feedback](#) [Filter](#)

<> Start writing code

Start a new repository for nnanthieey

A repository contains all of your project's files, revision history, and collaborator discussion.

Repository name *

name your new repository...

☐ Public

Anyone on the internet can see this repository.

☒ Private

You choose who can see and commit to this repository.

[Create a new repository](#)

Introduce yourself with a profile README


Share information about yourself by creating a profile README, which appears at the top of your profile page.

Create a new repository

A repository contains all project files, including the revision history. Already have a project repository elsewhere? [Import a repository.](#)

Required fields are:

Owner *

 nnanthiey

Repository name *

Great repository name is memorable. Need inspiration? How about [improved-bassoon](#)?

Description (optional)



Public

Anyone on the internet can see and commit to this repository. You choose who can commit.

You choose who can see and commit to this repository.

Initialize this repository with:

☐ Add a README file

Create a new repository

A repository contains all project files, including the revision history. Already have a project repository elsewhere? [Import a repository.](#)

Required fields are marked *

Owner *

 nnanthiey

Repository name *

TNSDC- DATA ANALYTICS

✓ Your new repository will be created as TNSDC- DATA ANALYTICS.

The repository name can only contain ASCII letters, digits, and the characters -, ., +, and _.

Great repository names are short and memorable. Need inspiration? How about [improved-bassoon](#)?

Description (optional)



Public

Anyone on the internet can see this repository. You choose who can commit.



Private

You choose who can see and commit to this repository.

☐ **Private**
You choose who can see and commit to this repository.

Initialize this repository with:

☐ **Add a README file**
This is where you can write a long description for your project. [Learn more about READMEs.](#)

Add .gitignore

.gitignore template: **None** ▾

Choose which files not to track from a list of templates. [Learn more about ignoring files.](#)

Choose a license

License: **None** ▾

A license tells others what they can and can't do with your code. [Learn more about licenses.](#)

🔔 You are creating a public repository in your personal account.

Create repository

Browser address bar: <https://github.com/nnanthieey/TNSDC--DATA-ANALYTICS>


Repository: nnanthieey / TNSDC--DATA-ANALYTICS

Search: Type to search

Navigation: <> Code Issues Pull requests Actions Projects Wiki Security Insights Settings

Repository Name: TNSDC--DATA-ANALYTICS Public


Actions: Pin Unwatch 0 Fork 0



Set up GitHub Copilot

Use GitHub's AI pair programmer to autocomplete suggestions as you code.

[Get started with GitHub Copilot](#)



Add collaborators to this repository

Search for people using their GitHub username or email address.

[Invite collaborators](#)

Quick setup — if you've done this kind of thing before

[Set up in Desktop](#) or [HTTPS](#) [SSH](#) <https://github.com/nnanthieey/TNSDC--DATA-ANALYTICS.git>

Get started by [creating a new file](#) or [uploading an existing file](#). We recommend every repository include a [README](#), [LICENSE](#), and [.gitignore](#).

...or create a new repository on the command line

```
echo "# TNSDC--DATA-ANALYTICS" >> README.md
```

Windows taskbar: Includes icons for Start, Search, File Explorer, Microsoft Edge, Word, PowerPoint, and system tray with Dell logo, network, volume, and language (ENG IN).

TNSDC--DATA-ANALYTICS /



Drag files here to add them to your repository

Or choose your files



Commit changes

Add files via upload

Add an optional extended description...

Drag additional files here to add them to your repository.

Or choose your files

📄 Employee Data Analysis.pptx

📄 employee_data (1).csv



Commit changes


Add files via upload

Add an optional extended description...


Commit changes

← ↻ 🔒 https://github.com/nnanthieey/TNSDC--DATA-ANALYTICS

nnanthieey / TNSDC--DATA-ANALYTICS

🔍 Type  to search


<> Code Issues Pull requests Actions Projects Wiki Security Insights Settings



 TNSDC--DATA-ANALYTICS Public

main 1 Branch 0 Tags


🔍 Go to file

+ <> Code Ab

 nnanthieey Add files via upload

 Employee Data Analysis.pptx	Add files via upload	now
 employee_data (1).csv	Add files via upload	now

📖 README



Add a README

Help people interested in this repository understand your project by adding a README.

Releases

No releases published
[Create a new release](#)

Packages

No packages published
[Publish your first package](#)

Windows taskbar icons: Windows Start, Search, File Explorer, Microsoft Edge, Microsoft Word, Microsoft PowerPoint, Outlook, Google Chrome, Firefox, Telegram, WhatsApp.

- nnanthieey Add files via upload
- Employee Data Analysis.pptx Add files via upload
- employee_data (1).csv Add files via upload

README

Add a README

Help people interested in this repository understand your project by adding a README.

Local Codespaces

Clone

HTTPS

Copy url to clipboard

https://github.com/nnanthieey/TNSDC--DATA-ANALYTICS

Clone using the web URL.

Open with GitHub Desktop

Download ZIP

About

No description, website or topics

Activity

0 stars

0 watching

0 forks

Releases

No releases published

Create a new release

Packages

No packages published